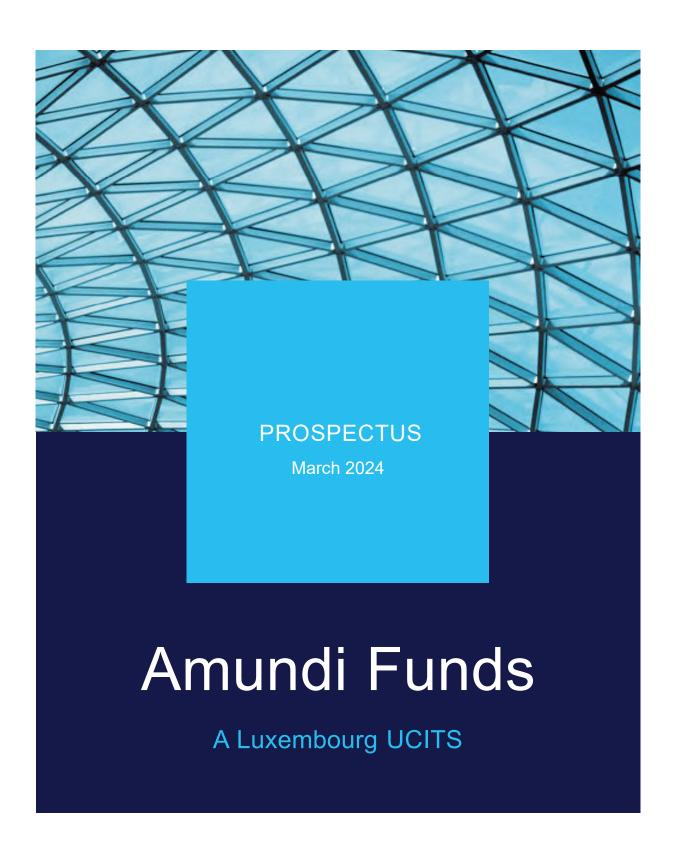
VISA 2024/175853-150-0-PC L'apposition du visa ne peut en aucun cas servir d'argument de publicité Luxembourg, le 2024-03-18 Commission de Surveillance du Secteur Financier







CONTENTS

A word to potential investors 3 **Sub-Fund Descriptions** 4 **EQUITY SUB-FUNDS BOND SUB-FUNDS MULTI-ASSET SUB-FUNDS** Global / Regional / Country Convertible Bonds Asia Multi-Asset Target Income 188 Climate Transition Global Equity European Convertible Bond 5 104 Euro Multi-Asset Target Income 190 **Euroland Equity** 7 Montpensier Global Convertible Bond 106 Global Multi-Asset 192 European Equity ESG Improvers 9 Global Multi-Asset Conservative 194 **Euro Bonds Euroland Equity Small Cap** Global Multi-Asset Target Income 196 11 Euro Aggregate Bond 108 **European Equity** 13 Net Zero Ambition Multi-Asset 198 Euro Corporate ESG Bond 110 European Equity Green Technology Multi-Asset Real Return 15 200 Euro Corporate Multi-Asset Sustainable Future 202 European Equity Value 17 Short Term Impact Green Bond 112 European Equity Income ESG 19 Pioneer Flexible Opportunities 204 Euro Government Bond 114 European Equity Small Cap 21 Income Opportunities 206 Euro Inflation Bond 116 **Equity Japan Target** 23 Real Assets Target Income 208 Strategic Bond 118 Global Ecology ESG 25 **Target Coupon** 210 Subordinated / High Yield Bonds Global Equity ESG Improvers 27 **ABSOLUTE RETURN SUB-FUNDS** Euro High Yield Bond 120 Net Zero Ambition Global Equity 29 Euro High Yield Short Term Bond Global Equity Income ESG 31 122 Absolute Return Credit 212 33 Global Subordinated Bond 124 Japan Equity Engagement Absolute Return Multi-Strategy 214 35 Pioneer Global High Yield Bond 126 Japan Equity Value Absolute Return Global Opportunities Bond 216 Global High Yield ESG Improvers Bond Montpensier Great European Models SRI 37 128 Quantitative Global Absolute Return Bond 218 Montpensier M Climate Solutions 39 US High Yield Bond 130 Global Macro Bonds & Currencies 220 42 European Subordinated Bond ESG 132 Global Equity Global Macro Bonds & Currencies Low Vol 222 US Equity Dividend Growth 44 Absolute Return Forex Global Bonds US Equity ESG Improvers 46 Multi-Strategy Growth 226 Global Aggregate Bond 134 US Equity Fundamental Growth 48 Volatility Euro 228 Global Bond 136 US Equity Research 50 Volatility World 230 Global Corporate Bond 138 US Equity Research Value 52 Global Corporate ESG Improvers Bond 140 **PROTECTED SUB-FUNDS** Polen Capital Global Growth 54 Net Zero Ambition Global Corporate Bond 142 Net Zero Ambition Top European Players 56 232 Protect 90 Global High Yield Bond 144 **US Pioneer Fund** 58 Global Inflation Short Duration Bond 146 **CASH SUB-FUNDS** Global Short Term Bond 148 Asia / Emerging Markets ABC-CA China New Energy 60 Global Total Return Bond 150 Cash EUR 234 Asia Equity Focus 62 Impact Green Bonds 152 Cash USD 236 China A.Shares 64 Optimal Yield 154 China Equity 66 Optimal Yield Short Term 156 **Notes on Sub-Fund Costs** 238 Emerging Europe Middle East and Africa Strategic Income 158 68 Sustainable Investing 240 **Emerging Markets Equity Focus** 70 U.S. Bonds Integration of Sustainability Risk Emerging Markets Equity Focus ex China 72 Net Zero Ambition US Corporate Bond 160 at Master Sub-Fund Level 243 Emerging Markets Equity ESG Improvers 74 **US Bond** 162 **Risk Descriptions** 244 **Emerging World Equity** 76 US Corporate Bond 164 Management and Monitoring of Latin America Equity 78 249 US Short Term Bond 166 Global Risk Exposure Equity MENA 80 **General Investment Policies** 249 Net Zero Ambition Emerging Markets Equity 82 Emerging Markets Bonds More about Derivatives and Techniques 260 168 84 Asia Income ESG Bond New Silk Road China RMB Aggregate Bond Russian Equity 86 170 Investing in the Sub-Funds 275 SBI FM India Equity 88 **Emerging Markets Blended Bond** 172 The SICAV 285 174 **Emerging Markets Bond** Smart Beta Emerging Markets Corporate Bond The Management Company 289 176 Euroland Equity Dynamic Multi Factors 90 Emerging Markets Green Bond 178 92 Terms with specific meaning 292 Euroland Equity Risk Parity **Emerging Markets** European Equity Conservative 94 ANNEX 1 - ESG-RELATED DISCLOSURES Corporate High Yield Bond 180 European Equity Dynamic Multi Factors 96 Emerging Markets Hard Currency Bond 182 European Equity Risk Parity 98 **Emerging Markets Local Currency Bond** 184 Global Equity Conservative 100 **Emerging Markets Short Term Bond** 186 Global Equity Dynamic Multi Factors 102

A WORD TO POTENTIAL INVESTORS

All Investments Involve Risk

With these sub-funds, as with most investments, future performance may differ from past performance. There is no guarantee that any sub-fund will meet its objectives or achieve any particular level of performance.

Sub-fund investments are not bank deposits. The value of your investment can go up and down, and you could lose money. No subfund in this prospectus is intended as a complete investment plan, nor are all sub-funds appropriate for all investors.

Before investing in any sub-fund, you should understand the risks, costs, and terms of investment of that sub-fund. You should also understand how well these characteristics align with your own financial circumstances and tolerance for investment risk.

As a potential investor, it is your responsibility to know and follow the laws and regulations that apply to you and to be aware of the potential tax consequences of your investment. We recommend that every investor consult an investment adviser, legal adviser and tax adviser before investing.

Note that any differences among portfolio securities currencies, share class currencies, and your home currency will expose you to currency risk. In addition, if your home currency is different from the currency in which the share class you own reports its performance, the performance you experience as an investor could be substantially different from the published performance of the share class.

Who Can Invest in These Sub-funds

Distributing this prospectus, offering these shares for sale, or investing in these shares is legal only where the shares are registered for public sale or where sale is not prohibited by local law or regulation. This prospectus is not an offer or solicitation in any jurisdiction, or to any investor, where such a solicitation is not legally permitted.

These shares are not registered with the US Securities and Exchange Commission or any other US entity, federal or otherwise. Therefore, unless the SICAV is satisfied that it would not constitute a violation of US securities laws, these shares are not available to, or for the benefit of, US persons.

For more information on restrictions on share ownership, or to request board approval to invest in a restricted class, contact us (see page 285).

Which Information to Rely On

In deciding whether or not to invest in a sub-fund, you should look at this prospectus, the relevant Key Information Document (KID), the application form, and the sub-fund's most recent annual report. These documents must all be distributed together (along with any more recent semi-annual report, if published), and this prospectus is not valid without the other documents. By buying shares in any of these sub-funds, you are considered to have accepted the terms described in these documents

Together, all these documents contain the only approved information about the sub-funds and the SICAV. The board is not liable for any statements or information about the sub-funds or the SICAV that is not contained in these documents. In case of any inconsistency in translations of this prospectus, the English version will prevail.

Definitions of certain terms used in this prospectus appear on page 292

SUB-FUND DESCRIPTIONS

Introduction to the Sub-Funds

All of the sub-funds described here are part of Amundi Funds, a SICAV that functions as an umbrella structure. The SICAV exists to offer investors a range of sub-funds with different objectives and strategies, and to manage the assets of these sub-funds for the benefit of investors.

For each sub-fund, the specific investment objectives and the main securities it may invest in, along with other key characteristics, are described in this section. In addition, all sub-funds are subject to the general investment policies and restrictions that begin on page 249.

The board of the SICAV has overall responsibility for the SICAV's business operations and its investment activities, including the investment activities of all of the sub-funds. The board has delegated the day-to-day management of the sub-funds to the Management Company, which in turn has delegated some of its responsibilities to a number of investment managers and other service providers.

The board retains supervisory approval and control over the Management Company. More information about the SICAV, the board, the Management Company and the service providers begins on page 285.

For information on fees and expenses you may have to pay in connection with your investment, consult the following:

- Maximum fees for purchase, switching and redeeming shares: this section (main classes) and "Investing in the Sub-funds" section (all families of classes).
- Maximum annual fees deducted from your investment: this section (main classes).
- Recent actual expenses: the applicable KID or the SICAV's most recent shareholder report.
- Fees for currency conversions, bank transactions, and investment advice: your financial advisor, the transfer agent (page 291) or other service providers, as applicable

Climate Transition Global Equity

Objective and Investment Policy

Objective

Seeks to increase the value of your investment over the recommended holding period. Specifically, the sub-fund aims to contribute reducing the carbon intensity of the portfolio over time while achieving attractive risk-adjusted returns.

Investments

The Sub-Fund is a financial product that promotes ESG characteristics pursuant to Article 8 of the Disclosure Regulation.

The Sub-Fund invests at least 80% of its net assets in a broad range of equities and equity linked instruments of companies from anywhere in the world. The Sub-Fund may invest in a broad range of sectors and industries with the portfolio constructed in such a way to have a carbon intensity which is aligned with the Climate Transition Benchmark (MSCI ACWI Climate Change Index USD)¹.

The Sub-Fund may invest up to 20% of its net assets in equities of companies that are headquartered in or do substantial business in emerging markets and may seek exposure to real estate up to 20% of its net assets.

Whilst the investment manager aims to invest in ESG Rated securities not all investments of the Sub-Fund will have an ESG rating and in any event such investments will not be more than 10% of the Sub-Fund.

While complying with the above policies, the Sub-Fund may also invest in money market instruments and deposits (in case of unfavourable market conditions) and up to 10% of its assets in other UCITS and UCIs.

Benchmark

The Sub-Fund is actively managed by reference to and seeks to outperform (after applicable fees) MSCI ACWI Index (USD) (the "Benchmark") over the recommended holding period. The Sub-Fund is mainly exposed to the issuers of the Benchmark, however, the management of the Sub-Fund is discretionary, and will invest in issuers not included in the Benchmark. The Sub-Fund monitors risk exposure in relation to the Benchmark and the extent of deviation from the Benchmark is expected to be significant. The Benchmark does not take into account environmental, social and governance (ESG) factors, where the Climate Transition Benchmark (MSCI ACWI Climate Change Index USD assesses and includes its constituents according to environment characteristics and therefore is aligned with the environmental characteristics (i.e. reduced carbon intensity) promoted by the Sub-Fund.

Derivatives

The Sub-Fund makes use of derivatives to reduce various risks, for efficient portfolio management and as a way to gain exposure (long or short) to various assets, markets or other investment opportunities (including derivatives which focus on equities).

Base currency USD

Management Process

The Sub-Fund's investment team uses fundamental analysis of individual issuers to identify equities with superior long-term prospects as well as their ESG, in particular carbon intensity characteristics. The sustainable investment objective is attained by aligning the carbon intensity reduction objectives of the Sub-Fund with the Climate Transition Benchmark (MSCI ACWI Climate Change). The portfolio carbon intensity is calculated as an asset weighted portfolio average and compared to the asset weighted carbon footprint intensity of the Climate Transition Benchmark (MSCI ACWI Climate Change). As a result, equities with relatively low carbon intensity have a higher probability of being selected in the portfolio compared to stocks with relatively high carbon intensity. In addition, the Sub-Fund excludes companies on the basis of controversial behavior and (or) controversial products in accordance with the Responsible Investment Policy.

Further, the Sub-Fund seeks to achieve an ESG score of its portfolio greater than that of the Benchmark. When analysing ESG score against the Benchmark, the Sub-Fund is compared with the ESG score of its Benchmark after 20% of the lowest ESG rated securities have been excluded from the Benchmark.

For more information, see the "Sustainable Investing-Taxonomy Regulation" section and the sub-fund's ESG/sustainability annex.

Investment Manager Amundi Asset Management US, Inc.

Main Risks

See "Risk Descriptions" for more information.

- Benchmark and Sub-Fund performance risk
- Collateral management
- Concentration
- Counterparty
- Currency
- Derivatives
- Emerging markets
- Equity

- Hedging
- Interest rate
- Liquidity
- Management
- Market
- Operational
- Real Estate
- Small and mid-cap stock
- Sustainable Investment

¹ The carbon intensity of the portfolio and benchmark are calculated using data provided by one or more external data providers.

See "Investing in the Sub-Funds" for more information.

Recommended for retail investors

- With a basic knowledge of investing in funds and no or limited experience of investing in the Sub-Fund or similar funds.
- Who understand the risk of losing some or all of the capital invested.
- Seeking to increase the value of their investment over the recommended holding period.
- Qualifies as an equity Sub-Fund for German tax purposes.

Recommended holding period 5 years.

Timing of transactions Requests received and accepted by 14:00 CET on a Business Day will ordinarily be processed at the NAV for that Valuation Day (D). Settlement occurs not later than D+3

Switching in/out Permitted (Group A)

Main Share Classes and Fees

| Class | Entry charge (Max) | Annual Distribution Fee | CDSC (Max) | Exit charge (Max) | Management Fee (Max) | Performance Fee (Max) | Administration Fee (Max) | Share Class | Management Fee (Max) |
|-------|--------------------|-------------------------------|---------------|-------------------|-------------------------|--------------------------|-----------------------------|----------------|-------------------------|
| A | 4.50% | None | None | None | 1.30% | 20% | 0.23% | A2 | 1.50% |
| В | None | $1.00\%^{5}$ | $4.00\%^{1}$ | None | 1.30% | None | 0.23% | | |
| С | None | $1.00\%^{5}$ | $1.00\%^{2}$ | None | 1.30% | None | 0.23% | | |
| Е | 4.00% | None | None | None | 1.15% | 20% | 0.23% | E2 | 1.35% |
| F | None | None | None | None | 2.15% | 20% | 0.23% | F2 | 2.35% |
| G | 3.00% | 0.35% | None | None | 1.15% | 20% | 0.23% | G2 | 1.35% |
| I | None | None | None | None | 0.60% | 20% | 0.15% | I2 | 0.70% |
| J | None | None | None | None | 0.60% | 20% | 0.10% | J2 | 0.70% |
| M | None | None | None | None | 0.65% | 20% | 0.15% | M2 | 0.70% |
| P | None | None | None | None | 0.80% | 20% | 0.23% | P2 | 0.95% |
| R | None | None | None | None | 0.70% | 20% | 0.23% | R2 | 0.85% |
| T | None | $1.00\%^{5}$ | $2.00\%^{3}$ | None | 1.30% | None | 0.23% | | |
| U | None | 1.00%5 | $3.00\%^{4}$ | None | 1.30% | None | 0.23% | | |

Share Classes A2, E2, F2, G2, I2, J2, M2, P2 and R2 Share Classes carry no performance fee and all charges other than management and performance fees remain as shown for the corresponding A, E, F, G, I, J, M, P and R Share Class (which are not available for this Sub-Fund).

Performance fee

Performance fee benchmark MSCI ACWI Index (USD)

Performance fee mechanism: ESMA Performance Fee Mechanism

The very first performance observation period will start from the launch of the Sub-Fund and ends, upon completion of a full 12-months period, on the earliest between 30 June or 31 December (the Anniversary Date as further indicated in the relevant KID).

For a complete list of share classes available, go to www.amundi.lu/amundi-fund

¹Decreases yearly, reaching zero 4 years after investment. ²Zero after 1 year of investment. ³Decreases yearly, reaching zero 2 years after investment.

⁴Decreases yearly, reaching zero 3 years after investment. ⁵Applies until automatic switching (see page 280).

Euroland Equity

Objective and Investment Policy

Objective

Seeks to increase the value of your investment (mainly through capital growth), and outperform the benchmark, over the recommended holdging period, while achieving a ESG score greater than that of the benchmark.

Benchmark

MSCI EMU Index. Used for determining financial and ESG outperformance, and for risk monitoring.

Portfolio holdings

The sub-fund is actively managed. It extensively invests in equities of companies in the eurozone.

Specifically, the sub-fund invests in the above asset class, with at least 75% of net assets in companies that are headquartered, or do most of their business, in European Union member states that have EUR as their national currency.

The sub-fund may also invest in the following up to the stated percentages of net assets:

- equity-linked instruments: 25%

- UCITS/UCIs: 10%

The sub-fund may or may not hedge currency risk at portfolio level, at the discretion of the investment manager.

Derivatives and techniques

The sub-fund uses derivatives to reduce various risks (hedging), manage the portfolio more efficiently, and gain exposure (long or short) to various assets, markets or other investment opportunities such as equities and foreign exchange.

The sub-fund intends to use securities financing transactions (see "More about Derivatives and Techniques" section).

Base currency EUR.

Management Process

Strategy

In actively managing the sub-fund, the investment manager uses market and fundamental analysis to identify companies that appear to have superior long term prospects (top-down and bottom-up approach).

The sub-fund is mainly exposed to the issuers of the benchmark, however, the management of the sub-fund is discretionary, and will invest in issuers not included in the benchmark. The sub-fund monitors risk exposure in relation to the benchmark however the extent of deviation from the benchmark is expected to be material.

Sustainability approach

In seeking to outperform the benchmark for environmental, social or governance (ESG) characteristics, the investment manager integrates sustainability risks and opportunities in the investment process. This includes favouring issuers with comparatively higher ESG scores and limiting or prohibiting exposure to issuers with certain controversial behaviors or products.

The sub-fund promotes ESG characteristics pursuant to Article 8 of the Disclosure Regulation.

For more information, see the "Sustainable Investing–Taxonomy Regulation" section and the sub-fund's ESG/sustainability annex.

Investment Manager Amundi Ireland Limited

Main Risks

See "Risk Descriptions" for more information.

- Concentration
- Counterparty
- Currency
- DefaultDerivatives
- Equity
- Hedging

- Investment fund
- Liquidity
- Management
- Market
- Operational
- Sustainable Investment
- Use of techniques and instruments

See "Investing in the Sub-Funds" for more information.

Recommended for retail investors

- With a basic knowledge of investing in funds and no or limited experience of investing in the Sub-Fund or similar funds.
- Who understand the risk of losing some or all of the capital invested.
- Seeking to increase the value of their investment over the recommended holding period.
- Compliant with the French Plan d'Epargne en Actions (PEA).
- Qualifies as an equity Sub-Fund for German tax purposes.

Recommended holding period 5 years.

Timing of transactions Requests received and accepted by 14:00 CET on a Business Day will ordinarily be processed at the NAV for that Valuation Day (D). Settlement occurs not later than D+3

Switching in/out Permitted (Group A)

Main Share Classes and Fees

| Class | Entry charge (Max) | Annual Distribution Fee | CDSC (Max) | Exit charge (Max) | Management Fee (Max) | Performance Fee (Max) | Administration Fee (Max) | Share Class | Management Fee (Max) |
|-------|-----------------------|-------------------------------|---------------|----------------------|-------------------------|--------------------------|-----------------------------|----------------|-------------------------|
| A | 4.50% | None | None | None | 1.50% | 20.00% | 0.23% | A2 | 1.65% |
| В | None | 1.00%5 | $4.00\%^{1}$ | None | 1.50% | None | 0.23% | | |
| C | None | 1.00%5 | $1.00\%^{2}$ | None | 1.50% | None | 0.23% | | |
| Е | 4.00% | None | None | None | 1.25% | 20.00% | 0.23% | E2 | 1.50% |
| F | None | None | None | None | 2.15% | 20.00% | 0.23% | F2 | 2.40% |
| G | 3.00% | 0.40% | None | None | 1.35% | 20.00% | 0.23% | G2 | 1.60% |
| I | None | None | None | None | 0.50% | 20.00% | 0.15% | I2 | 0.60% |
| J | None | None | None | None | 0.50% | 20.00% | 0.10% | J2 | 0.60% |
| M | None | None | None | None | 0.65% | 20.00% | 0.15% | M2 | 0.70% |
| P | None | None | None | None | 0.80% | 20.00% | 0.23% | P2 | 0.95% |
| R | None | None | None | None | 0.70% | 20.00% | 0.23% | R2 | 0.90% |
| T | None | 1.00%5 | $2.00\%^{3}$ | None | 1.50% | None | 0.23% | | |
| U | None | 1.00%5 | 3.00%4 | None | 1.50% | None | 0.23% | | |

Share Classes A2, E2, F2, G2, I2, J2, M2, P2 and R2 Share Classes carry no performance fee and all charges other than management and performance fees remain as shown for the corresponding A, E, F, G, I, J, M, P and R Share Class.

Performance fee

Performance fee benchmark MSCI EMU Index.

Performance fee mechanism: ESMA compliant Performance Fee Mechanism. The Anniversary Date is 30 June. Exceptionally, the very first performance observation period will start on 1 February 2022 and may not end before 30 June 2023.

For a complete list of share classes available, go to www.amundi.lu/amundi-funds

¹Decreases yearly, reaching zero 4 years after investment. ²Zero after 1 year of investment. ³Decreases yearly, reaching zero 2 years after investment. ⁴Decreases yearly, reaching zero 3 years after investment. ⁵Applies until automatic switching (see page 280)

European Equity ESG Improvers

Objective and Investment Policy

Objective

Seeks to increase the value of your investment over the recommended holding period.

Investments

The Sub-Fund is a financial product that promotes ESG characteristics pursuant to Article 8 of the Disclosure Regulation.

The Sub-Fund invests mainly in a broad range of equities of companies that are headquartered in, or do most of their business in Furone

Whilst the investment manager aims to invest in ESG Rated securities not all investments of the Sub-Fund will have an ESG rating and in any event such investments will not be more than 10% of the Sub-Fund. There are no currency constraints on these investments.

While complying with the above policies, the Sub-Fund may also invest in other equities, money market instruments, deposits and up to 10% of its assets in other UCITS/UCIs.

Benchmark

The Sub-Fund is actively managed by reference to and seeks to outperform (after applicable fees) the MSCI Europe Index (the "Benchmark") over the recommended holding period. The Sub-fund is predominantly exposed to the issuers of the Benchmark, however, the management of the Sub-Fund is discretionary, and will invest in issuers not included in the Benchmark. The Sub-fund monitors risk exposure in relation to the Benchmark and the extent of deviation from the Benchmark is expected to be material. The Benchmark is a broad market index, which does not assess or include its constituents according to environment characteristics and therefore is not aligned with the environmental characteristics promoted by the Sub-Fund.

Derivatives

The Sub-Fund makes use of derivatives to reduce various risks, for efficient portfolio management and as a way to gain exposure (long or short) to various assets, markets or other investment opportunities (including derivatives which focus on equities).

Base currency EUR

Management Process

The investment manager aims to deliver alpha by investing in companies that have embraced, or will embrace, a positive ESG trajectory within their business. The investment manager identifies investment opportunities that are aligned with the aim of generating alpha by focusing on inclusion of companies that will be strong ESG improvers in the future, while also investing in companies that are currently ESG winners in their sectors.

Further, the Sub-Fund seeks to achieve an ESG score of its portfolio greater than that of the Benchmark.

When analysing ESG score against the Benchmark, the Sub-Fund is compared with the ESG score of its Benchmark after 20% of the lowest ESG rated securities have been excluded from the Benchmark

For more information, see the "Sustainable Investing–Taxonomy Regulation" section and the sub-fund's ESG/sustainability annex.

Investment Manager Amundi Ireland Limited.

Techniques and instruments Please refer to the section More about Derivatives and Techniques for information regarding the maximum and expected proportions of the Sub-Fund's assets that may be subject to securities financing transactions and total return swaps.

Main Risks

See "Risk Descriptions" for more information.

- Concentration
- Counterparty
- Currency
- Default
- Derivatives
- Equity
- Hedaina
- Investment fund

- Liquidity
- Management
- MarketOperational
- Sustainable Investment
- Use of techniques and
 - instruments

See "Investing in the Sub-Funds" for more information.

Recommended for retail investors

- With a basic knowledge of investing in funds and no or limited experience of investing in the Sub-Fund or similar funds.
- Who understand the risk of losing some or all of the capital invested.
- Seeking to increase the value of their investment over the recommended holding period.
- Qualifies as an equity Sub-Fund for German tax purposes.

Recommended holding period 5 years.

Timing of transactions Requests received and accepted by 14:00 CET on a Business Day will ordinarily be processed at the NAV for that Valuation Day (D). Settlement occurs not later than D+3

Switching in/out Permitted (Group A).

Main Share Classes and Fees

| Class | Entry charge (Max) | Annual Distribution Fee | CDSC (Max) | Exit charge (Max) | Management Fee (Max) | Performance Fee (Max) | Administration Fee (Max) | Share Class | Management Fee (Max) |
|-------|-----------------------|-------------------------------|---------------|-------------------------|-------------------------|--------------------------|-----------------------------|----------------|-------------------------|
| A | 4.50% | None | None | None | 1.35% | 20.00% | 0.23% | A2 | 1.55% |
| В | None | $1.00\%^{5}$ | $4.00\%^{1}$ | None | 1.35% | None | 0.23% | | |
| С | None | 1.00%5 | $1.00\%^{2}$ | None | 1.35% | None | 0.23% | | |
| Е | 4.00% | None | None | None | 1.15% | 20.00% | 0.23% | E2 | 1.35% |
| F | None | None | None | None | 2.15% | 20.00% | 0.23% | F2 | 2.35% |
| G | 3.00% | 0.35% | None | None | 1.15% | 20.00% | 0.23% | G2 | 1.35% |
| I | None | None | None | None | 0.60% | 20.00% | 0.15% | I2 | 0.70% |
| J | None | None | None | None | 0.60% | 20.00% | 0.10% | J2 | 0.70% |
| M | None | None | None | None | 0.65% | 20.00% | 0.15% | M2 | 0.70% |
| P | None | None | None | None | 0.80% | 20.00% | 0.23% | P2 | 0.95% |
| R | None | None | None | None | 0.70% | 20.00% | 0.23% | R2 | 0.90% |
| T | None | $1.00\%^{5}$ | $2.00\%^{3}$ | None | 1.35% | None | 0.23% | | |
| U | None | $1.00\%^{5}$ | $3.00\%^{4}$ | None | 1.35% | None | 0.23% | | |

Share Classes A2, E2, F2, G2, I2, J2, M2, P2 and R2 Share Classes carry no performance fee and all charges other than management and performance fees remain as shown for the corresponding A, E, F, G, I, J, M, P and R Share Class.

Performance fee

Performance fee benchmark MSCI Europe Index.

Performance fee mechanism: ESMA compliant Performance Fee Mechanism. The Anniversary Date is 30 June. Exceptionally, the very first performance observation period will start on 1 February 2022 and may not end before 30 June 2023.

For a complete list of share classes available, go to www.amundi.lu/amundi-funds

¹Decreases yearly, reaching zero 4 years after investment. ²Zero after 1 year of investment. ³Decreases yearly, reaching zero 2 years after investment.

⁴Decreases yearly, reaching zero 3 years after investment. ⁵Applies until automatic switching (see page 280)

Euroland Equity Small Cap

Objective and Investment Policy

Objective

To achieve long-term capital growth.

Investments

The Sub-Fund is a financial product that promotes ESG characteristics pursuant to Article 8 of the Disclosure Regulation.

The Sub-Fund invests mainly in small capitalisation equities in the

Specifically, the Sub-Fund invests at least 75% of net assets in equities of companies that are headquartered and listed in the Eurozone, with a minimum of 51% of net assets in equities which have a market capitalisation below the maximum market capitalisation of the benchmark. Investments may be extended to other European Union member states, depending on the expectations regarding which countries may subsequently become part of the Eurozone.

Whilst the investment manager aims to invest in ESG Rated securities not all investments of the Sub-Fund will have an ESG rating and in any event such investments will not be more than 10% of the Sub-Fund.

While complying with the above policies, the Sub-Fund may also invest in other equities, equity-linked instruments, convertible bonds, bonds, money market instruments and deposits, and may invest up to 10% of net assets in UCITS/UCIs.

Benchmark

The Sub-Fund is actively managed by reference to and seeks to outperform (after applicable fees) the MSCI EMU Small Cap Index (the "Benchmark") over the recommended holding period. The Sub-Fund is mainly exposed to the issuers of the Benchmark, however, the management of the Sub-Fund is discretionary, and will invest in issuers not included in the Benchmark. The Sub-Fund monitors risk exposure in relation to the Benchmark however the extent of deviation from the Benchmark is expected to be material. The Benchmark is a broad market index, which does not assess or include its constituents according to environment characteristics and therefore is not aligned with the environmental characteristics promoted by the Sub-Fund.

Derivatives

The Sub-Fund makes use of derivatives to reduce various risks and for efficient portfolio management.

Base currency EUR.

Management Process

The investment team selects equities based on fundamental analysis (bottom-up), constructing a concentrated portfolio that consists of those securities about which the investment team has conviction.

Further, the Sub-Fund seeks to achieve an ESG score of its portfolio greater than that of the Benchmark.

When analysing ESG score against the Benchmark, the Sub-Fund is compared with the ESG score of its Benchmark after 20% of the lowest ESG rated securities have been excluded from the Benchmark.

For more information, see the "Sustainable Investing-Taxonomy Regulation" section and the sub-fund's ESG/sustainability annex.

Investment Manager Amundi Asset Management.

Techniques and instruments

Please refer to the section More about Derivatives and Techniques for information regarding the maximum and expected proportions of the Sub-Fund's assets that may be subject to securities financing transactions and total return swaps.

Main Risks

See "Risk Descriptions" for more information.

- Concentration
- Counterparty
- Currency
- Default
- Derivatives
- Equity
- Hedging
- Investment fund

- Liquidity
- Management
- Market
- Operational
- Small and mid-cap stock
- Sustainable Investment
- Use of techniques and instruments

Risk management method Commitment

Planning Your Investment

See "Investing in the Sub-Funds" for more information.

Recommended for retail investors

- With a basic knowledge of investing in funds and no or limited experience of investing in the Sub-Fund or similar funds.
- Who understand the risk of losing some or all of the capital invested.
- Seeking to increase the value of their investment over the recommended holding period.
- · Compliant with the French Plan d'Epargne en Actions (PEA).
- Qualifies as an equity Sub-Fund for German tax purposes.

Recommended holding period 5 years.

Timing of transactions Requests received and accepted by 14:00 CET on a Business Day will ordinarily be processed at the NAV for that Valuation Day (D). Settlement occurs not later than D+3

Switching in/out Permitted (Group A).

Main Share Classes and Fees

| Class | Entry charge (Max) | Annual Distribution Fee | CDSC (Max) | Exit charge (Max) | Management Fee (Max) | Performance Fee (Max) | Administration Fee (Max) | Share Class | Management Fee (Max) |
|-------|-----------------------|-------------------------------|---------------|-------------------|-------------------------|--------------------------|-----------------------------|----------------|-------------------------|
| A | 4.50% | None | None | None | 1.70% | 20.00% | 0.23% | A2 | 1.85% |
| В | None | $1.00\%^{5}$ | $4.00\%^{1}$ | None | 1.85% | None | 0.23% | | |
| С | None | $1.00\%^{5}$ | $1.00\%^{2}$ | None | 1.85% | None | 0.23% | | |
| Е | 4.00% | None | None | None | 1.25% | 20.00% | 0.23% | E2 | 1.50% |
| F | None | None | None | None | 2.35% | 20.00% | 0.23% | F2 | 2.60% |
| G | 3.00% | 0.40% | None | None | 1.50% | 20.00% | 0.23% | G2 | 1.75% |
| I | None | None | None | None | 0.70% | 20.00% | 0.15% | I2 | 0.80% |
| J | None | None | None | None | 0.70% | 20.00% | 0.10% | J2 | 0.80% |
| M | None | None | None | None | 0.70% | 20.00% | 0.15% | M2 | 0.75% |
| P | None | None | None | None | 0.90% | 20.00% | 0.23% | P2 | 1.10% |
| R | None | None | None | None | 0.80% | 20.00% | 0.23% | R2 | 1.00% |
| T | None | 1.00%5 | $2.00\%^{3}$ | None | 1.85% | None | 0.23% | | |
| U | None | 1.00%5 | 3.00%4 | None | 1.85% | None | 0.23% | | |

Share Classes A2, E2, F2, G2, I2, J2, M2, P2 and R2 Share Classes carry no performance fee and all charges other than management and performance fees remain as shown for the corresponding A, E, F, G, I, J, M, P and R Share Class.

Performance fee

Performance fee benchmark MSCI EMU Small Cap Index.

Performance fee mechanism: ESMA compliant Performance Fee Mechanism. The Anniversary Date is 30 June. The very first performance observation period will start on 1 July 2022 and may not end before 30 June 2023.

For a complete list of share classes available, go to www.amundi.lu/amundi-funds

¹Decreases yearly, reaching zero 4 years after investment. ²Zero after 1 year of investment. ³Decreases yearly, reaching zero 2 years after investment.

⁴Decreases yearly, reaching zero 3 years after investment. ⁵Applies until automatic switching (see page 280)

European Equity

Objective and Investment Policy

Objective

Seeks to increase the value of your investment (mainly through capital growth), and outperform the benchmark, over the recommended holding period, while achieving an ESG score greater than that of the benchmark.

Benchmark

MSCI Europe Index. Used for determining financial and ESG outperformance, and for risk monitoring.

Portfolio holdings

The sub-fund extensively invests in equities of companies in Europe.

Specifically, the sub-fund invests in the above asset class, with at least 75% of net assets in companies that are headquartered, or do most of their business, in Europe.

The sub-fund may also invest in the following up to the stated percentages of net assets:

- equity-linked instruments: 15%
- real estate investment trusts (REITs): 10%
- UCITS/UCIs: 10%

The sub-fund may or may not hedge currency risk at the portfolio level, at the discretion of the investment manager.

Derivatives and techniques

The sub-fund uses derivatives to reduce various risks (hedging), manage the portfolio more efficiently, gain exposure (long or short) to various assets, markets or other investment opportunities.

The sub-fund intends to use securities financing transactions (see "More about Derivatives and Techniques" section).

Base currency EUR

Management Process

Strategy

In actively managing the sub-fund, the investment manager uses market and fundamental analysis to identify companies that appear to have superior long term prospects (top-down and bottom up approach).

The sub-fund is mainly exposed to the issuers of the benchmark, however, the management of the sub-fund is discretionary, and will invest in issuers not included in the benchmark. The sub-fund monitors risk exposure in relation to the benchmark however the extent of deviation from the benchmark is expected to be significant.

Sustainability approach

In seeking to outperform the benchmark for environmental, social or governance (ESG) characteristics, the investment manager integrates sustainability risks and opportunities in the investment process. This includes favouring issuers with comparatively higher ESG scores and limiting or prohibiting exposure to issuers with certain controversial behaviors or products.

For more information, see "Sustainable Investing-Taxonomy Regulation" section and the sub-fund's ESG/sustainability annex.

SFDR product category Article 8

Investment Manager Amundi Ireland Limited

Main Risks

See "Risk Descriptions" for more information.

- Benchmark and Sub-Fund performance
- Collateral management
- Concentration
- Counterparty
- Currency
- DerivativesEquity

- HedgingLiquidity
- Management
- Market
- Operational
- Small and mid-cap stock
- Sustainable Investment
- Use of techniques and instruments

Risk management method - Commitment

Planning Your Investment

See Investing in the Sub-Funds" for more information

Recommended for retail investors

- With a basic knowledge of investing in funds and no or limited experience of investing in the Sub-Fund or similar funds.
- Who understands the risk of losing some or all of the capital invested
- Seeking to increase the value of their investment over the recommended holding period.
- Qualifies as an equity sub-fund for German tax purposes

Recommended holding period 5 years.

Timing of transactions Requests received and accepted by 14:00 CET on a Business Day will ordinarily be processed at the NAV for that Valuation Day (D). Settlement occurs not later than D+3

Switching in/out Permitted (Group C).

Main Share Classes and Fees

| Class | Entry charge (Max) | Annual Distribution Fee | CDSC (Max) | Exit charge (Max) | Management Fee (Max) | Performance Fee (Max) | Administration Fee (Max) | Share Class | Management Fee (Max) |
|-------|-----------------------|-------------------------------|---------------|-------------------------|-------------------------|--------------------------|-----------------------------|----------------|-------------------------|
| A | 4.50% | None | None | None | 1.45% | 20.00% | 0.23% | A2 | 1.65% |
| В | None | 1.00%5 | $4.00\%^{1}$ | None | 1.65% | None | 0.23% | | |
| С | None | 1.00%5 | $1.00\%^{2}$ | None | 1.65% | None | 0.23% | | |
| Е | 4.00% | None | None | None | 1.25% | 20.00% | 0.23% | E2 | 1.45% |
| F | None | None | None | None | 2.00% | 20.00% | 0.23% | F2 | 2.20% |
| G | 3.00% | 0.35% | None | None | 1.25% | 20.00% | 0.23% | G2 | 1.45% |
| I | None | None | None | None | 0.65% | 20.00% | 0.15% | I2 | 0.75% |
| J | None | None | None | None | 0.65% | 20.00% | 0.10% | J2 | 0.75% |
| M | None | None | None | None | 0.65% | 20.00% | 0.15% | M2 | 0.70% |
| P | None | None | None | None | 0.85% | 20.00% | 0.23% | P2 | 1.00% |
| R | None | None | None | None | 0.75% | 20.00% | 0.23% | R2 | 0.90% |
| T | None | 1.00%5 | $2.00\%^{3}$ | None | 1.65% | None | 0.23% | | |
| U | None | 1.00%5 | $3.00\%^{4}$ | None | 1.65% | None | 0.23% | | |

Share Classes A2, E2, F2, G2, I2, J2, M2, P2 and R2 Share Classes carry no performance fee and all charges other than management and performance fees remain as shown for the corresponding A, E, F, G, I, J, M, P and R Share Class.

Performance fee

Performance fee benchmark MSCI Europe Index.

Performance fee measurement period: ESMA Performance Fee Mechanism.

The very first performance observation period will start from the launch of the Sub-Fund and ends, upon completion of a full 12-month period, on the earliest between 30 June or 31 December (the Anniversary Date).

For a complete list of share classes available, go to www.amundi.lu/amundi-fund

¹Decreases yearly, reaching zero 4 years after investment. ²Zero after 1 year of investment. ³Decreases yearly, reaching zero 2 years after investment.

⁴Decreases yearly, reaching zero 3 years after investment. ⁵Applies until automatic switching (see page 280)

European Equity Green Technology (named "European Equity Green Impact" until 14 March 2024)

Objective and Investment Policy

Objective

To achieve capital growth over the recommended holding period.

Investments

The Sub-Fund is a financial product that promotes ESG characteristics pursuant to Article 8 of the Disclosure Regulation.

The Sub-Fund invests mainly in equities of companies that are headquartered, or do substantial business, in Europe. Whilst the investment manager aims to invest in ESG Rated securities not all investments of the Sub-Fund will have an ESG rating and in any event such investments will not be more than 10% of the Sub-Fund.

The Sub-Fund expects to have an equity exposure of between 75% and 120%

While complying with the above policies, the Sub-Fund may also invest in money market instruments and deposits, and up to 10% of net assets in UCITS/UCIs.

Benchmark

The Sub-Fund is actively managed and seeks to outperform (after applicable fees) the MSCI Europe (dividends reinvested) Index (the "Benchmark") over the recommended holding period. The Sub-Fund uses the Benchmark a posteriori as an indicator for assessing the Sub-Fund's performance and, as regards the performance fee, as a benchmark used by relevant share classes, for calculating the performance fees. There are no constraints relative to any such Benchmark restraining portfolio construction. The Benchmark is a broad market index, which does not assess or include its constituents according to environment characteristics and therefore is not aligned with the environmental characteristics promoted by the Sub-Fund.

Derivatives

The Sub-Fund makes use of derivatives to reduce various risks and for efficient portfolio management.

Base currency EUR.

Management Process

The sub-fund's investment team selects European companies according to their sales exposure to environmental activities and which perform well based on ESG (environment, social and governance) criteria. It excludes companies which produce fossil fuels or energy from fossil fuels or are involved in the production or sale of controversial weapons. The investment team uses an optimisation process to achieve the desired diversification, number of securities, risk profile and liquidity.

Further, the Sub-Fund seeks to achieve an ESG score of its portfolio greater than that of the Benchmark.

The Sub-Fund's investable universe (as represented by its Benchmark) is reduced by a minimum of 20% due to exclusion of securities with a lower ESG rating.

For more information, see the "Sustainable Investing-Taxonomy Regulation" section and the sub-fund's ESG/sustainability annex.

Investment Manager Amundi Asset Management.

Techniques and instruments

Please refer to the section More about Derivatives and Techniques for information regarding the maximum and expected proportions of the Sub-Fund's assets that may be subject to securities financing transactions and total return swaps.

Main Risks

See "Risk Descriptions" for more information.

- Concentration
- Counterparty
- Currency
- Default
- Derivatives
- Equity
- Hedging

- Investment fund
- Liquidity
- Management
- Market
- Operational
- Sustainable Investment
- Use of techniques and instruments

See "Investing in the Sub-Funds" for more information.

Recommended for retail investors

- With a basic knowledge of investing in funds and no or limited experience of investing in the Sub-Fund or similar funds.
- Who understand the risk of losing some or all of the capital invested.
- Seeking to increase the value of their investment over the recommended holding period.
- Qualifies as an equity Sub-Fund for German tax purposes

Recommended holding period 5 years.

Timing of transactions Requests received and accepted by 14:00 CET on a Business Day will ordinarily be processed at the NAV for that Valuation Day (D). Settlement occurs not later than D+3

Switching in/out Permitted (Group B).

Main Share Classes and Fees

| Class | Entry charge (Max) | Annual Distribution Fee | CDSC (Max) | Exit charge (Max) | Management Fee (Max) | Performance Fee (Max) | Administration Fee (Max) | Share Class | Management Fee (Max) |
|-------|-----------------------|-------------------------------|---------------|-------------------------|-------------------------|--------------------------|-----------------------------|----------------|-------------------------|
| A | 4.50% | None | None | None | 1.50% | 20.00% | 0.23% | A2 | 1.65% |
| В | None | 1.00%5 | $4.00\%^{1}$ | None | 1.65% | None | 0.23% | | |
| С | None | 1.00%5 | $1.00\%^{2}$ | None | 1.65% | None | 0.23% | | |
| Е | 4.00% | None | None | None | 1.25% | 20.00% | 0.23% | E2 | 1.50% |
| F | None | None | None | None | 2.45% | 20.00% | 0.23% | F2 | 2.70% |
| G | 3.00% | 0.50% | None | None | 1.50% | 20.00% | 0.23% | G2 | 1.75% |
| I | None | None | None | None | 0.60% | 20.00% | 0.15% | I2 | 0.70% |
| J | None | None | None | None | 0.60% | 20.00% | 0.10% | J2 | 0.70% |
| M | None | None | None | None | 0.80% | 20.00% | 0.15% | M2 | 0.85% |
| P | None | None | None | None | 0.95% | 20.00% | 0.23% | P2 | 1.05% |
| R | None | None | None | None | 0.85% | 20.00% | 0.23% | R2 | 0.95% |
| T | None | 1.00%5 | $2.00\%^{3}$ | None | 1.65% | None | 0.23% | | |
| U | None | 1.00%5 | 3.00%4 | None | 1.65% | None | 0.23% | | |

^{*}Share Classes A2, E2, F2, G2, I2, J2, M2, P2 and R2 Share Classes carry no performance fee and all charges other than management and performance fees remain as shown for the corresponding A, E, F, G, I, J, M, P and R Share Class.

Performance fee

Performance fee benchmark MSCI Europe (dividends reinvested) Index.

Performance fee mechanism: ESMA compliant Performance Fee Mechanism. The Anniversary Date is 30 June. Exceptionally, the very first performance observation period will start on 1 May 2022 and may not end before 30 June 2023.

For a complete list of share classes available, go to www.amundi.lu/amundi-funds.

¹Decreases yearly, reaching zero 4 years after investment. ²Zero after 1 year of investment. ³Decreases yearly, reaching zero 2 years after investment.

⁴Decreases yearly, reaching zero 3 years after investment. ⁵Applies until automatic switching (see page 280)

European Equity Value

Objective and Investment Policy

Objective

Seeks to increase the value of your investment (mainly through capital growth), and outperform the benchmark, over the recommended holding period, while achieving an ESG score greater than that of the benchmark.

Benchmark

MSCI Value Index. Used for determining financial and ESG outperformance, and for risk monitoring.

Portfolio holdings

The sub-fund is actively managed. It mainly invests in equities of companies in Europe.

Specifically, the sub-fund invests in the above asset class, with at least 51% of net assets in companies that are headquartered, or do most of their business, in Europe.

For the remaining portion of net assets, the sub-fund may also invest in deposits, money market instruments, and up to 10% in UCITS/UCIs.

The sub-fund may or may not hedge currency risk at portfolio level, at the discretion of the investment manager.

Derivatives and techniques

The sub-fund uses derivatives to reduce various risks (hedging), manage the portfolio more efficiently, and gain exposure (long or short) to various assets, markets or other investment opportunities.

The sub-fund intends to use securities financing transactions (see "More about Derivatives and Techniques" section).

Base currency EUR.

Management Process

Strategy

In actively managing the sub-fund, the investment manager uses a combination of market and fundamental analysis to identify companies that appear to be undervalued relative to their potential (top-down and bottom-up approach).

The sub-fund is mainly exposed to the issuers of the benchmark, however, the management of the sub-fund is discretionary, and will invest in issuers not included in the benchmark. The sub-fund monitors risk exposure in relation to the benchmark however the extent of deviation from the benchmark is expected to be significant.

Sustainability approach

In seeking to outperform the benchmark for environmental, social or governance (ESG) characteristics, the investment manager integrates sustainability risks and opportunities in the investment process. This includes favouring issuers with comparatively higher ESG scores and limiting or prohibiting exposure to issuers with certain controversial behaviors or products.

The sub-fund promotes ESG characteristics pursuant to Article 8 of the Disclosure Regulation.

For more information, see "Sustainable Investing-Taxonomy Regulation" section and sustainability annex.

Investment Manager Amundi Ireland Limited.

Main Risks

See "Risk Descriptions" for more information.

- Counterparty
- Counterparty
 Currency
- Default
- Derivatives
- Equity
- Hedging
- Investment fund
- Liquidity
- Management
- Market
- Operational
- Sustainable Investment
- Use of techniques and instruments

See "Investing in the Sub-Funds" for more information.

Recommended for retail investors

- With a basic knowledge of investing in funds and no or limited experience of investing in the Sub-Fund or similar funds.
- Who understand the risk of losing some or all of the capital invested.
- Seeking to increase the value of their investment over the recommended holding period.
- Qualifies as an equity Sub-Fund for German tax purposes

Recommended holding period 5 years.

Timing of transactions Requests received and accepted by 14:00 CET on a Business Day will ordinarily be processed at the NAV for that Valuation Day (D). Settlement occurs not later than D+3

Switching in/out Permitted (Group A).

Main Share Classes and Fees

| | | Annual | | | | | | | |
|-------|--------------|--------------|--------------|-------------|------------|-------------|----------------|-------|------------|
| ~. | Entry charge | Distribution | CDSC | Exit charge | Management | Performance | Administration | Share | Management |
| Class | (Max) | Fee | (Max) | (Max) | Fee (Max) | Fee (Max) | Fee (Max) | Class | Fee (Max) |
| A | 4.50% | None | None | None | 1.50% | 20.00% | 0.23% | A2 | 1.65% |
| В | None | 1.00%5 | $4.00\%^{1}$ | None | 1.50% | None | 0.23% | | |
| C | None | 1.00%5 | $1.00\%^{2}$ | None | 1.50% | None | 0.23% | | |
| Е | 4.00% | None | None | None | 1.25% | 20.00% | 0.23% | E2 | 1.50% |
| F | None | None | None | None | 2.15% | 20.00% | 0.23% | F2 | 2.40% |
| G | 3.00% | 0.40% | None | None | 1.35% | 20.00% | 0.23% | G2 | 1.60% |
| I | None | None | None | None | 0.60% | 20.00% | 0.15% | I2 | 0.70% |
| J | None | None | None | None | 0.60% | 20.00% | 0.10% | J2 | 0.70% |
| M | None | None | None | None | 0.65% | 20.00% | 0.15% | M2 | 0.70% |
| P | None | None | None | None | 0.80% | 20.00% | 0.23% | P2 | 1.00% |
| R | None | None | None | None | 0.70% | 20.00% | 0.23% | R2 | 0.90% |
| T | None | 1.00%5 | $2.00\%^{3}$ | None | 1.50% | None | 0.23% | | |
| U | None | 1.00%5 | $3.00\%^{4}$ | None | 1.50% | None | 0.23% | | |

Share Classes A2, E2, F2, G2, I2, J2, M2, P2 and R2 Share Classes carry no performance fee and all charges other than management and performance fees remain as shown for the corresponding A, E, F, G, I, J, M, P and R Share Class.

Performance fee

Performance fee benchmark MSCI Europe Value Index.

Performance fee mechanism: ESMA compliant Performance Fee Mechanism. The Anniversary Date is 30 June. Exceptionally, the very first performance observation period will start on 1 February 2022 and may not end before 30 June 2023.

For a complete list of share classes available, go to www.amundi.lu/amundi-funds

¹Decreases yearly, reaching zero 4 years after investment. ²Zero after 1 year of investment. ³Decreases yearly, reaching zero 2 years after investment.

⁴Decreases yearly, reaching zero 3 years after investment. ⁵Applies until automatic switching (see page 280)

European Equity Income ESG

(named "European Equity Sustainable Income" until 14 March 2024)

Objective and Investment Policy

Seeks to increase the value of your investment (mainly through income), and outperform the benchmark, over the recommended holding period, while achieving an ESG score greater than that of the benchmark.

MSCI Europe Index. Used for determining financial and ESG outperformance, and for risk monitoring.

Portfolio holdings

The sub-fund is actively managed. It mainly invests in equities of companies in Europe.

Specifically, the sub-fund invests in the above asset class, with at least 51% of net assets in companies that are headquartered, or do most of their business, in Europe.

For the remaining portion of net assets, the sub-fund may also invest in bonds, convertible bonds, deposits, equity-linked instruments, money market instruments, and up to 10% in UCITS/UCIs.

The sub-fund may or may not hedge currency risk at portfolio level, at the discretion of the investment manager.

Derivatives and techniques

The sub-fund uses derivatives to reduce various risks (hedging), manage the portfolio more efficiently, and gain exposure (long or short) to various assets, markets or other investment opportunities.

The sub-fund intends to use securities financing transactions (see "More about Derivatives and Techniques" section).

Base currency EUR

Management Process

In actively managing the sub-fund, the investment manager uses a combination of market and fundamental analysis to identify companies that appear to have above-average dividend prospects (top-down and

The sub-fund is mainly exposed to the issuers of the benchmark, however, the management of the sub-fund is discretionary, and will invest in issuers not included in the benchmark. The sub-fund monitors risk exposure in relation to the benchmark however the extent of deviation from the benchmark is expected to be material.

Sustainability approach

In seeking to outperform the benchmark for environmental, social or governance (ESG) characteristics, the investment manager integrates sustainability risks and opportunities in the investment process. This includes favouring issuers with comparatively higher ESG scores and limiting or prohibiting exposure to issuers with certain controversial behaviors or products.

The sub-fund promotes ESG characteristics pursuant to Article 8 of the Disclosure Regulation.

For more information, see the "Sustainable Investing-Taxonomy Regulation" section and sustainability annex.

Investment Manager Amundi Ireland Limited.

Main Risks

See "Risk Descriptions" for more information.

- Counterparty
- Currency
- Default
- Derivatives
- Equity
- Hedging
- Investment fund
- Liquidity
- Management
- Market
- Operational
- Sustainable Investment
- Use of techniques and instruments

See "Investing in the Sub-Funds" for more information.

Recommended for retail investors

- With a basic knowledge of investing in funds and no or limited experience of investing in the Sub-Fund or similar funds.
- Who understand the risk of losing some or all of the capital invested.
- Seeking to increase the value of their investment and provide income over the recommended holding period.
- Qualifies as an equity Sub-Fund for German tax purposes.

Recommended holding period 5 years.

Timing of transactions Requests received and accepted by 14:00 CET on a Business Day will ordinarily be processed at the NAV for that Valuation Day (D). Settlement occurs not later than D+3

Switching in/out Permitted (Group A)

Main Share Classes and Fees

| Class | Entry charge (Max) | Annual Distribution Fee | CDSC (Max) | Exit charge (Max) | Management Fee (Max) | Performance Fee (Max) | Administration Fee (Max) | Share Class | Management Fee (Max) |
|-------|-----------------------|-------------------------------|---------------|----------------------|-------------------------|--------------------------|-----------------------------|----------------|-------------------------|
| A | 4.50% | None | None | None | 1.30% | 20% | 0.23% | A2 | 1.50% |
| В | None | 1.00%5 | $4.00\%^{1}$ | None | 1.50% | None | 0.23% | | |
| С | None | 1.00%5 | $1.00\%^{2}$ | None | 1.50% | None | 0.23% | | |
| Е | 4.00% | None | None | None | 1.25% | 20% | 0.23% | E2 | 1.50% |
| F | None | None | None | None | 2.15% | 20% | 0.23% | F2 | 2.40% |
| G | 3.00% | 0.40% | None | None | 1.10% | 20% | 0.23% | G2 | 1.35% |
| I | None | None | None | None | 0.50% | 20% | 0.15% | I2 | 0.60% |
| J | None | None | None | None | 0.50% | 20% | 0.10% | J2 | 0.60% |
| M | None | None | None | None | 0.65% | 20% | 0.15% | M2 | 0.70% |
| P | None | None | None | None | 0.85% | 20% | 0.23% | P2 | 1.00% |
| R | None | None | None | None | 0.70% | 20% | 0.23% | R2 | 0.90% |
| T | None | $1.00\%^{5}$ | $2.00\%^{3}$ | None | 1.50% | None | 0.23% | | |
| U | None | 1.00%5 | $3.00\%^{4}$ | None | 1.50% | None | 0.23% | | |

Share Classes A2, E2, F2, G2, I2, J2, M2, P2 and R2 Share Classes carry no performance fee and all charges other than management and performance fees remain as shown for the corresponding A, E, F, G, I, J, M, P and R Share Class (which are not available for this Sub-Fund).

Performance fee

Performance fee benchmark MSCI Europe Index.

Performance fee mechanism: ESMA compliant Performance Fee Mechanism. The Anniversary Date is 30 June. Exceptionally, the very first performance observation period will start on 1 February 2022 and may not end before 30 June 2023.

For a complete list of share classes available, go to www.amundi.lu/amundi-funds

¹Decreases yearly, reaching zero 4 years after investment. ²Zero after 1 year of investment. ³Decreases yearly, reaching zero 2 years after investment.

⁴Decreases yearly, reaching zero 3 years after investment. ⁵Applies until automatic switching (see page 280)

European Equity Small Cap

Objective and Investment Policy

Objective

Seeks to increase the value of your investment (mainly through capital growth), and outperform the benchmark, over the recommended holding period, while achieving an ESG score greater than that of the benchmark

Benchmark

MSCI Europe Small Cap Index. Used for determining financial and ESG outperformance, and for risk monitoring.

Portfolio holdinas

The sub-fund is actively managed. It mainly invests in equities of small capitalisation companies in Europe.

Specifically, the sub-fund invests in equities, with at least 51% of net assets in small capitalisation companies that are headquartered, or do most of their business, in Europe. Small capitalisation companies are those falling, at the time of purchase, within the market capitalisation range of the benchmark.

The sub-fund may also invest up to 10% of net assets in UCITS/UCIs.

The sub-fund may or may not hedge currency risk at the portfolio level, at the discretion of the investment manager.

Derivatives and techniques

The sub-fund uses derivatives to reduce various risks (hedging), manage the portfolio more efficiently, and gain exposure (long or short) to various assets, markets and other investment opportunities.

The sub-fund intends to use securities financing transactions (see "More about Derivatives and Techniques" section)

Base currency EUR.

Management Process

Strategy

In actively managing the sub-fund, the investment manager uses fundamental analysis to identify companies that appear to have superior long-term prospects (bottom-up approach).

The sub-fund is mainly exposed to the issuers of the benchmark, however, the management of the sub-fund is discretionary, and will invest in issuers not included in the benchmark. The sub-fund monitors risk exposure in relation to the benchmark however the extent of deviation from the benchmark is expected to be material.

Sustainability approach

In seeking to outperform the benchmark for environmental, social or governance (ESG) characteristics, the investment manager integrates sustainability risks and opportunities in the investment process. This includes favouring issuers with comparatively higher ESG scores and limiting or prohibiting exposure to issuers with cerain controversial behaviors or products.

The sub-fund promotes ESG characteristics pursuant to Article 8 of the Disclosure Regulation

For more information, see the "Sustainable Investing-Taxonomy Regulation" section and sustainability annex.

Investment Manager Amundi SGR S.p.A.

Main Risks

See "Risk Descriptions" for more information.

- Counterparty
- Currency
- Default
- Derivatives
- EquityHedging
- Investment fund
- Liquidity
- Management
- Market
- Operational
- Small & Mid Cap stock
- Sustainable Investment
- Use of techniques and instruments

See "Investing in the Sub-Funds" for more information.

Recommended for retail investors

- With a basic knowledge of investing in funds and no or limited experience of investing in the Sub-Fund or similar funds.
- Who understand the risk of losing some or all of the capital invested.
- Seeking to increase the value of their investment over the recommended holding period.
- Qualifies as an equity Sub-Fund for German tax purposes.

Recommended holding period 5 years.

Timing of transactions Requests received and accepted by 14:00 CET on a Business Day will ordinarily be processed at the NAV for that Valuation Day (D). Settlement occurs not later than D+3

Switching in/out Permitted (Group A)

Main Share Classes and Fees

| Class | Entry charge (Max) | Annual Distribution Fee | CDSC (Max) | Exit charge (Max) | Management Fee (Max) | Performance Fee (Max) | Administration Fee (Max) | Share Class | Management Fee (Max) |
|-------|-----------------------|-------------------------------|---------------|----------------------|-------------------------|--------------------------|-----------------------------|----------------|-------------------------|
| A | 4.50% | None | None | None | 1.80% | 20.00% | 0.23% | A2 | 1.95% |
| В | None | 1.00%5 | $4.00\%^{1}$ | None | 1.50% | None | 0.23% | | |
| С | None | $1.00\%^{5}$ | $1.00\%^{2}$ | None | 1.50% | None | 0.23% | | |
| Е | 4.00% | None | None | None | 1.25% | 20.00% | 0.23% | E2 | 1.50% |
| F | None | None | None | None | 2.35% | 20.00% | 0.23% | F2 | 2.60% |
| G | 3.00% | 0.40% | None | None | 1.50% | 20.00% | 0.23% | G2 | 1.75% |
| I | None | None | None | None | 0.65% | 20.00% | 0.15% | I2 | 0.75% |
| J | None | None | None | None | 0.65% | 20.00% | 0.10% | J2 | 0.75% |
| M | None | None | None | None | 0.70% | 20.00% | 0.15% | M2 | 0.75% |
| P | None | None | None | None | 0.90% | 20.00% | 0.23% | P2 | 0.95% |
| R | None | None | None | None | 0.80% | 20.00% | 0.23% | R2 | 0.95% |
| T | None | $1.00\%^{5}$ | $2.00\%^{3}$ | None | 1.50% | None | 0.23% | | |
| U | None | 1.00%5 | $3.00\%^{4}$ | None | 1.50% | None | 0.23% | | |

Share Classes A2, E2, F2, G2, I2, J2, M2, P2 and R2 Share Classes carry no performance fee and all charges other than management and performance fees remain as shown for the corresponding A, E, F, G, I, J, M, P and R Share Class.

Performance fee

Performance fee benchmark MSCI Europe Small Cap Index.

Performance fee mechanism: ESMA compliant Performance Fee Mechanism. The Anniversary Date is 30 June. Exceptionally, the very first performance observation period will start on 1 February 2022 and may not end before 30 June 2023.

For a complete list of share classes available, go to www.amundi.lu/amundi-funds.

¹Decreases yearly, reaching zero 4 years after investment. ²Zero after 1 year of investment. ³Decreases yearly, reaching zero 2 years after investment.

⁴Decreases yearly, reaching zero 3 years after investment. ⁵Applies until automatic switching (see page 280)

Equity Japan Target

Objective and Investment Policy

Objective

To achieve long-term capital growth.

Investments

The Sub-Fund is a financial product that promotes ESG characteristics pursuant to Article 8 of the Disclosure Regulation.

The Sub-Fund invests mainly in Japanese equities.

Specifically, the Sub-Fund invests at least 67% of assets in equities that are listed on a regulated market in Japan and are issued by companies that are headquartered, or do substantial business, in Japan.

While complying with the above policies, the Sub-Fund may also invest in other equities, equity-linked instruments, convertible bonds, bonds, money market instruments and deposits, and may invest up to 10% of net assets in UCITS/UCIs.

Benchmark

The Sub-Fund is actively managed and seeks to outperform (after applicable fees) the Topix (RI) Index (the "Benchmark") over the recommended holding period. The Sub-Fund uses the Benchmark a posteriori as an indicator for assessing the Sub-Fund's performance and, as regards the performance fee, as a benchmark used by relevant share classes, for calculating the performance fees. There are no constraints relative to any such Benchmark restraining portfolio construction. The Benchmark is a broad market index, which does not assess or include its constituents according to environment characteristics and therefor is not aligned with the environmental characteristics promoted by the Sub-Fund. Derivatives

Derivatives

The Sub-Fund makes use of derivatives to reduce various risks and for efficient portfolio management.

Base currency JPY.

Management Process

The investment team actively manages the Sub-Fund's portfolio by using a stock-picking model (bottom-up), which aims to select the most attractive equities of cash-rich companies having undervalued assets or growth potential or being in a turnaround situation.

Further, the Sub-Fund seeks to achieve an ESG score of its portfolio greater than that of the Benchmark.

For more information, see the "Sustainable Investing–Taxonomy Regulation" section and the sub-fund's ESG/sustainability annex.

Investment Manager Amundi Japan.

Techniques and instruments

Please refer to the section More about Derivatives and Techniques for information regarding the maximum and expected proportions of the Sub-Fund's assets that may be subject to securities financing transactions and total return swaps.

Main Risks

See "Risk Descriptions" for more information.

- Concentration
- Counterparty
- Currency
- Default
- Derivatives
- Equity
- Hedging

- Investment fund
- Liquidity
- Management
- Market
- Operational
- Sustainable Investment
- Use of techniques and instruments

See "Investing in the Sub-Funds" for more information.

Recommended for retail investors

- With a basic knowledge of investing in funds and no or limited experience of investing in the Sub-Fund or similar funds.
- Who understand the risk of losing some or all of the capital invested.
- Seeking to increase the value of their investment over the recommended holding period.
- Qualifies as an equity Sub-Fund for German tax purposes.

Recommended holding period 5 years.

Timing of transactions Requests received and accepted by 14:00 CET on a Business Day will ordinarily be processed at the NAV of the following Valuation Day (D+1). Settlement occurs not later than D+4

Switching in/out Permitted (Group A).

Main Share Classes and Fees

| Class | Entry charge (Max) | Annual Distribution Fee | CDSC (Max) | Exit charge (Max) | Management Fee (Max) | Performance Fee (Max) | Administration Fee (Max) | Share Class | Management Fee (Max) |
|-------|-----------------------|-------------------------------|---------------|-------------------------|-------------------------|--------------------------|-----------------------------|----------------|-------------------------|
| A | 4.50% | None | None | None | 1.80% | 20.00% | 0.23% | A2 | 1.95% |
| В | None | 1.00%5 | $4.00\%^{1}$ | None | 1.95% | None | 0.23% | | |
| С | None | 1.00%5 | $1.00\%^{2}$ | None | 1.95% | None | 0.23% | | |
| Е | 4.00% | None | None | None | 1.25% | 20.00% | 0.23% | E2 | 1.50% |
| F | None | None | None | None | 2.35% | 20.00% | 0.23% | F2 | 2.60% |
| G | 3.00% | 0.40% | None | None | 1.50% | 20.00% | 0.23% | G2 | 1.75% |
| I | None | None | None | None | 0.70% | 20.00% | 0.15% | I2 | 0.80% |
| J | None | None | None | None | 0.70% | 20.00% | 0.10% | J2 | 0.80% |
| M | None | None | None | None | 0.70% | 20.00% | 0.15% | M2 | 0.75% |
| P | None | None | None | None | 0.80% | 20.00% | 0.23% | P2 | 1.00% |
| R | None | None | None | None | 0.70% | 20.00% | 0.23% | R2 | 0.90% |
| T | None | 1.00%5 | $2.00\%^{3}$ | None | 1.95% | None | 0.23% | | |
| U | None | 1.00%5 | $3.00\%^{4}$ | None | 1.95% | None | 0.23% | | |

Share Classes A2, E2, F2, G2, I2, J2, M2, P2 and R2 Share Classes carry no performance fee and all charges other than management and performance fees remain as shown for the corresponding A, E, F, G, I, J, M, P and R Share Class.

Performance fee

Performance fee benchmark Topix (RI) Index.

Performance fee mechanism: ESMA compliant Performance Fee Mechanism. The Anniversary Date is 30 June. The very first performance observation period will start on 1 July 2022 and may not end before 30 June 2023.

For a complete list of share classes available, go to www.amundi.lu/amundi-funds.

¹Decreases yearly, reaching zero 4 years after investment. ²Zero after 1 year of investment. ³Decreases yearly, reaching zero 2 years after investment.

⁴Decreases yearly, reaching zero 3 years after investment. ⁵Applies until automatic switching (see page 280)

Global Ecology ESG

Objective and Investment Policy

Objective

Seeks to increase the value of your investment (mainly through capital growth) over the recommended holding period, while achieving an ESG score greater than that of the benchmark.

Benchmark

MSCI World Index, an index that does not take into account environmental, social or governance (ESG) factors. Used for performance comparison and for determing ESG outperformance.

Portfolio holdings

The sub-fund is actively managed. It mainly invests in equities of companies whose products or technologies support a cleaner and healthier environment and which are operating in fields such as alternative energy, energy efficiency, pollution prevention, recycling, water treatment and sustainable mobility. The sub-fund may invest anywhere in the world, including emerging markets.

Specifically, the sub-fund invests in the above asset class, with at least 51% of net assets in companies in the above fields.

The sub-fund may also invest up to 10% of net assets in UCITS/UCIs.

The sub-fund may invest in emerging markets up to 15% of net assets.

The sub-fund may or may not hedge currency risk at the portfolio level, at the discretion of the investment manager.

Derivatives and techniques

The sub-fund uses derivatives to reduce various risks (hedging), manage the portfolio more efficiently, and gain exposure (long or short) to various assets, markets and other investment opportunities such as equities and foreign exchange.

The sub-fund intends to use securities financing transactions (see "More about Derivatives and Techniques" section).

Base currency EUR.

Management Process

Strategy

In actively managing the sub-fund, the investment manager uses market and fundamental analysis to identify companies that appear to have superior ESG characteristics and long-term growth prospects (top-down and bottom-up approach). For the bottom-up part of the process, the investment manager identifies investment opportunities using a proprietary method based on valuations and share price movements, and conducts a deeper fundamental analysis of potentially attractive companies.

The investment manager is not constrained by the benchmark for the construction of the portfolio and makes its own investment decisions.

Sustainability approach

In seeking to outperform the benchmark for environmental, social or governance (ESG) characteristics, the investment manager integrates sustainability risks and opportunities in the investment process. This includes favouring issuers with comparatively higher ESG scores and limiting or prohibiting exposure to issuers with cerain controversial behaviors or products.

The sub-fund promotes ESG characteristics pursuant to Article 8 of the Disclosure Regulation.

For more information, see the "Sustainable Investing-Taxonomy Regulation" section and sustainability annex.

Investment Manager Amundi Ireland Limited

Sub-Investment Manager Partially delegated to Amundi Deutschland GmbH

Main Risks

See "Risk Descriptions" for more information.

- Concentration
- Counterparty
- Currency
- Default
- Derivatives
- Emerging markets
- EquityHedging

- Investment fund
- Liquidity
- Management
- Market
- Operational
- Sustainable Investment
- Use of techniques and instruments

See "Investing in the Sub-Funds" for more information.

Recommended for retail investors

- With a basic knowledge of investing in funds and no or limited experience of investing in the Sub-Fund or similar funds.
- Who understand the risk of losing some or all of the capital invested.
- Seeking to increase the value of their investment over the recommended holding period.
- Qualifies as an equity Sub-Fund for German tax purposes.

Recommended holding period 5 years.

Timing of transactions Requests received and accepted by 14:00 CET on a Business Day will ordinarily be processed at the NAV for that Valuation Day (D). Settlement occurs not later than D+3

Switching in/out Permitted (Group A)

Main Share Classes and Fees

| Class | Entry charge (Max) | Annual Distribution Fee | CDSC (Max) | Exit charge (Max) | Management Fee (Max) | Performance Fee (Max) | Administration Fee (Max) | Share Class | Management Fee (Max) |
|-------|-----------------------|-------------------------------|---------------|----------------------|-------------------------|--------------------------|-----------------------------|----------------|-------------------------|
| A | 4.50% | 0.30% | None | None | 1.50% | 20.00% | 0.23% | A2 | 1.65% |
| В | None | 1.00%5 | $4.00\%^{1}$ | None | 1.50% | None | 0.23% | | |
| С | None | 1.00%5 | $1.00\%^{2}$ | None | 1.50% | None | 0.23% | | |
| Е | 4.00% | None | None | None | 1.25% | 20.00% | 0.23% | E2 | 1.50% |
| F | None | None | None | None | 2.45% | 20.00% | 0.23% | F2 | 2.70% |
| G | 3.00% | 0.50% | None | None | 1.50% | 20.00% | 0.23% | G2 | 1.75% |
| I | None | None | None | None | 0.65% | 20.00% | 0.15% | I2 | 0.75% |
| J | None | None | None | None | 0.65% | 20.00% | 0.10% | J2 | 0.75% |
| M | None | None | None | None | 0.80% | 20.00% | 0.15% | M2 | 0.85% |
| P | None | None | None | None | 0.90% | 20.00% | 0.23% | P2 | 1.10% |
| R | None | None | None | None | 0.80% | 20.00% | 0.23% | R2 | 1.00% |
| T | None | 1.00%5 | $2.00\%^{3}$ | None | 1.50% | None | 0.23% | | |
| U | None | $1.00\%^{5}$ | $3.00\%^{4}$ | None | 1.50% | None | 0.23% | | |

Share Classes A2, E2, F2, G2, I2, J2, M2, P2 and R2 Share Classes carry no performance fee and all charges other than management and performance fees remain as shown for the corresponding A, E, F, G, I, J, M, P and R Share Class.

Performance fee

Performance fee benchmark MSCI World Index.

Performance fee mechanism: ESMA compliant Performance Fee Mechanism. The Anniversary Date is 30 June. Exceptionally, the very first performance observation period will start on 1 February 2022 and may not end before 30 June 2023.

For a complete list of share classes available, go to $\underline{www.amundi.lu/amundi-funds}$

¹Decreases yearly, reaching zero 4 years after investment. ²Zero after 1 year of investment. ³Decreases yearly, reaching zero 2 years after investment.

⁴Decreases yearly, reaching zero 3 years after investment. ⁵Applies until automatic switching (see page 280)

Global Equity ESG Improvers

Objective and Investment Policy

Objective

Seeks to increase the value of your investment over the recommended holding period.

Investments

The Sub-Fund is a financial product that promotes ESG characteristics pursuant to Article 8 of the Disclosure Regulation.

The Sub-Fund invests mainly in a broad range of equities and equitylinked instruments of companies from anywhere in the world, and which have a market capitalization of at least USD 1 billion at the time of acquisition.

The Sub-Fund may invest up to 30% of its net assets in equities of companies that are headquartered in or do substantial business in emerging markets.

Whilst the investment manager aims to invest in ESG Rated securities not all investments of the Sub-Fund will have an ESG rating and in any event such investments will not be more than 10% of the Sub-Fund.

There are no currency constraints on these investments.

While complying with the above policies, the Sub-Fund may also invest in other equities, money market instruments, deposits and up to 10% of its assets in other UCITS and UCIs.

Benchmark

The Sub-Fund is actively managed by reference to and seeks to outperform (after applicable fees) the MSCI World Net Total Return Index (the "Benchmark") over the recommended holding period. The Sub-fund is mainly exposed to the issuers of the Benchmark, however, the management of the Sub-Fund is discretionary, and will invest in issuers not included in the Benchmark. The Sub-fund monitors risk exposure in relation to the Benchmark and the extent of deviation from the Benchmark is expected to be material. The Benchmark is a broad market index, which does not assess or include its constituents according to environment characteristics and therefore is not aligned with the environmental characteristics promoted by the

Derivatives

The Sub-Fund makes use of derivatives to reduce various risks, for efficient portfolio management and as a way to gain exposure (long or short) to various assets, markets or other investment opportunities (including derivatives which focus on equities).

Base currency USD.

Management Process

The investment manager aims to deliver alpha by investing in companies that have embraced, or will embrace, a positive ESG trajectory within their business. The investment manager seeks to identify what are the ESG factors that are material to their business and understand the financial impact of those factors and how they may evolve over time. The investment manager identifies investment opportunities that are aligned with the aim of generating alpha by focusing on inclusion of companies that will be strong ESG improvers in the future, while also investing in companies that are currently ESG winners in their sectors.

Further, the Sub-Fund seeks to achieve an ESG score of its portfolio greater than that of the Benchmark. When analysing ESG score against the Benchmark, the Sub-Fund is compared with the ESG score of its Benchmark after 20% of the lowest ESG rated securities have been excluded from the Benchmark.

For more information, see the "Sustainable Investing-Taxonomy Regulation" section and the sub-fund's ESG/sustainability annex.

Investment Manager Amundi Ireland Limited

Techniques and instruments Please refer to the section More about Derivatives and Techniques for information regarding the maximum and expected proportions of the Sub-Fund's assets that may be subject to securities financing transactions and total return swaps.

Main Risks

See "Risk Descriptions" for more information.

- Benchmark and Sub-Fund
 Hedging performance
- Counterparty
- Credit
- Custody
- Currency
- Default
- Derivatives
- Emerging Markets
- Equity

- Interest rate
- Leverage
- Liquidity
- Management
- Market
- Operational
- Sustainable Investment
- Volatility
- Use of techniques and instruments

See "Investing in the Sub-Funds" for more information.

- Recommended for retail investors
- With a basic knowledge of investing in funds and no or limited experience of investing in the Sub-Fund or similar funds.
- Who understand the risk of losing some or all of the capital invested.
- Seeking to increase the value of their investment over the recommended holding period.
- Qualifies as an equity Sub-Fund for German tax purposes.

Recommended holding period 5 years.

Timing of transactions Requests received and accepted by 14:00 CET on a Business Day will ordinarily be processed at the NAV for that Valuation Day (D). Settlement occurs not later than D+3

Switching in/out Permitted (Group A).

Main Share Classes and Fees

| Class | Entry charge (Max) | Annual Distribution Fee | CDSC (Max) | Exit charge (Max) | Management Fee(Max) | Performance Fee (Max) | Administration Fee (Max) | Share Class | Management Fee (Max) |
|-------|--------------------|-------------------------------|---------------|-------------------|------------------------|--------------------------|-----------------------------|----------------|-------------------------|
| A | 4,50% | None | None | None | 1.35% | 20% | 0,23% | A2 | 1,55% |
| В | None | 1,00%5 | 4,00% | None | 1.35% | None | 0,23% | | |
| С | None | 1,00%5 | 1,00% | None | 1.35% | None | 0,23% | | |
| Е | 4,00% | None | None | None | 1.15% | 20% | 0,23% | E2 | 1,35% |
| F | None | None | None | None | 2.15% | 20% | 0,23% | F2 | 2,35% |
| G | 3,00% | 0,35% | None | None | 1.15% | 20% | 0,23% | G2 | 1,35% |
| I | None | None | None | None | 0.60% | 20% | 0,15% | I2 | 0,70% |
| J | None | None | None | None | 0.60% | 20% | 0,10% | J2 | 0,70% |
| M | None | None | None | None | 0.65% | 20% | 0,15% | M2 | 0,70% |
| P | None | None | None | None | 0.80% | 20% | 0,23% | P2 | 0,95% |
| R | None | None | None | None | 0.70% | 20% | 0,23% | R2 | 0,90% |
| T | None | 1,00% ⁵ | 2,00% | None | 1.35% | None | 0,23% | | |
| U | None | 1,00%5 | 3,00% | None | 1.35% | None | 0,23% | | |

Share Classes A2, E2, F2, G2, I2, J2, M2, P2 and R2 Share Classes carry no performance fee and all charges other than management and performance fees remain as shown for the corresponding A, E, F, G, I, J, M, P and R Share Class.

¹Decreases yearly, reaching zero 4 years after investment. ²Zero after 1 year of investment. ³Decreases yearly, reaching zero 2 years after investment. ¹Decreases yearly, reaching zero 3 years after investment. ⁵Applies until automatic switching (see page 280)

Performance fee

Performance fee benchmark 100% MSCI World Net Total Return USD Index.

Performance fee mechanism: ESMA compliant Performance Fee Mechanism. The Anniversary Date is 30 June. Exceptionally, the very first performance observation period will start on 1 February 2022 and may not end before 30 June 2023.

For a complete list of share classes available, go to www.amundi.lu/amundi-funds

Net Zero Ambition Global Equity

Objective and Investment Policy

Objective

Seeks to increase the value of your investment over the recommended holding period, while aiming to contribute reducing the carbon intensity of the portfolio.

Investments

The Sub-Fund is a financial product that promotes ESG characteristics pursuant to Article 8 of the Disclosure Regulation.

The Sub-Fund invests at least 80% of its net assets in a broad range of equities and equity linked instruments of companies from anywhere in

While it may invest in any area of the economy, at any given time its holdings may be focused on a relatively small number of companies with the portfolio constructed in such a way to have a carbon intensity which is aligned with the MSCI World Climate Paris Aligned Net USD Index.

The Sub-Fund may invest up to 30% of its net assets in equities of companies that are headquartered in or do substantial business in emerging markets and may seek exposure to real estate up to 10% of its net assets.

Whilst the investment manager aims to invest in ESG Rated securities not all investments of the Sub-Fund will have an ESG rating and in any event such investments will not be more than 10% of the Sub-Fund.

While complying with the above policies, the Sub-Fund may also invest in money market instruments and deposits (for treasury purposes and in case of unfavourable market conditions) and up to 10% of its assets in other UCITS and UCIs.

Renchmark

The Sub-Fund is actively managed by reference to and seeks to outperform (after applicable fees) the MSCI World Climate Paris Aligned Net USD Index² (the "Benchmark") over the recommended holding period. The Sub-Fund is mainly exposed to the issuers of the Benchmark, however, the management of the Sub-Fund is discretionary, and will invest in issuers not included in the Benchmark. The Sub-Fund monitors risk exposure in relation to the Benchmark and the extent of deviation from the Benchmark is expected to be significant.

MSCI World Climate Paris Aligned Net USD Index is a broad market index, which assesses and includes its constituents according to environment characteristics and therefore is aligned with the environmental characteristics (i.e. reduced carbon intensity) promoted by the Sub-Fund.

Derivatives

The Sub-Fund makes use of derivatives to reduce various risks, for efficient portfolio management and as a way to gain exposure (long or short) to various assets, markets or other investment opportunities (including derivatives which focus on equities).

Base currency USD

Management Process

The investment manager uses fundamental analysis of individual issuers to identify equities with superior long-term prospects. as well as their ESG, in particular carbon intensity characteristics. The sustainable investment objective is attained by aligning the carbon intensity reduction objectives of the Sub-Fund with the MSCI World Climate Paris Aligned Net USD Index. The portfolio carbon intensity is calculated as an asset weighted portfolio average and compared to the asset weighted carbon footprint intensity of the MSCI World Climate Paris Aligned Net USD Index. As a result, equities with relatively low carbon intensity have a

higher probability of being selected in the portfolio compared to stocks with relatively high carbon intensity. In addition, the Sub-Fund excludes companies on the basis of controversial behavior and (or) controversial products in accordance with the Responsible Investment Policy. Further, the Sub-Fund seeks to achieve an ESG score of its portfolio greater than that of the Benchmark. When analysing ESG score against the Benchmark, the Sub-Fund is compared with the ESG score of its

For more information, see the "Sustainable Investing-Taxonomy Regulation" section and the sub-fund's ESG/sustainability annex.

Liquidity

Market

Management

Operational

Real Estate

Volatility

Sustainable Investment

Main Risks

See "Risk Descriptions" for more information.

- Benchmark and Sub-Fund performance risk
- Concentration
- Counterparty
- Country risk MENA countries
- Custody
- Currency
- Derivatives
- Emerging markets
- Equity

Risk management method Commitment.

Benchmark after 20% of the lowest ESG rated securities have been excluded from the Benchmark.

Investment Manager Amundi Ireland Limited

² The carbon intensity of the portfolio and benchmark are calculated using data provided by one or more external data providers.

See "Investing in the Sub-Funds" for more information.

Recommended for retail investors

- With a basic knowledge of investing in funds and no or limited experience of investing in the Sub-Fund or similar funds.
- Who understand the risk of losing some or all of the capital invested.
- Seeking to increase the value of their investment and provide income over the recommended holding period.
- · Qualifies as an equity Sub-Fund for German tax purposes.

Recommended holding period 5 years.

Timing of transactions Requests received and accepted by 14:00 CET on a Business Day will ordinarily be processed at the NAV for the following Valuation Day (D+1). Settlement occurs not later than D+3

Switching in/out Permitted (Group A)

Main Share Classes and Fees

| Class | Entry charge (Max) | Annual Distribution Fee | CDSC (Max) | Exit charge (Max) | Management Fee (Max) | Performance Fee (Max) | Administration Fee (Max) | Share Class | Management Fee (Max) |
|-------|-----------------------|-------------------------------|---------------|----------------------|-------------------------|--------------------------|-----------------------------|----------------|-------------------------|
| A | 4.50% | None | None | None | 1.30% | 20% | 0.23% | A2 | 1.50% |
| В | None | $1.00\%^{5}$ | $4.00\%^{1}$ | None | 1.30% | None | 0.23% | | |
| C | None | 1.00%5 | $1.00\%^{2}$ | None | 1.30% | None | 0.23% | | |
| Е | 4.00% | None | None | None | 1.15% | 20% | 0.23% | E2 | 1.35% |
| F | None | None | None | None | 2.15% | 20% | 0.23% | F2 | 2.35% |
| G | 3.00% | 0.35% | None | None | 1.15% | 20% | 0.23% | G2 | 1.35% |
| I | None | None | None | None | 0.60% | 20% | 0.15% | I2 | 0.70% |
| J | None | None | None | None | 0.60% | 20% | 0.10% | J2 | 0.70% |
| M | None | None | None | None | 0.65% | 20% | 0.15% | M2 | 0.70% |
| P | None | None | None | None | 0.80% | 20% | 0.23% | P2 | 0.95% |
| R | None | None | None | None | 0.70% | 20% | 0.23% | R2 | 0.85% |
| T | None | 1.00%5 | $2.00\%^{3}$ | None | 1.30% | None | 0.23% | | |
| U | None | 1.00%5 | 3.00%4 | None | 1.30% | None | 0.23% | | |

Share Classes A2, E2, F2, G2, I2, J2, M2, P2 and R2 Share Classes carry no performance fee and all charges other than management and performance fees remain as shown for the corresponding A, E, F, G, I, J, M, P and R Share Class (which are not available for this Sub-Fund).

Performance fee

Performance fee benchmark MSCI World Climate Paris Aligned Net USD Index

Performance fee mechanism: ESMA Performance Fee Mechanism

The Anniversary Date is December 31. The very first performance observation period will start on 31 December 2022 and may not end before 31 December 2023.

For a complete list of share classes available, go to www.amundi.lu/amundi-fund

¹Decreases yearly, reaching zero 4 years after investment. ²Zero after 1 year of investment. ³Decreases yearly, reaching zero 2 years after investment.

⁴Decreases yearly, reaching zero 3 years after investment. ⁵Applies until automatic switching (see page 280)

Global Equity Income ESG

(named "Global Equity Sustainable Income" until 14 March 2024)

Objective and Investment Policy

Objective

Seeks to increase the value of your investment (mainly through capital growth), and outperform the benchmark, over the recommended holding period, while achieving an ESG score greater than that of the benchmark.

Benchmark

MSCI World Index. Used for determining financial and ESG outperformance, and for risk monitoring.

Portfolio holdings

The sub-fund is actively managed. It mainly invests in equities of companies anywhere in the world, including emerging markets.

The sub-fund invests at least 51% of net assets in the above asset class.

For the remaining portion of net assets, the sub-fund may also invest in bonds, convertible bonds, deposits, equity-linked instruments, money market instruments, and up to 10% in UCITS/UCIs.

The sub-fund may invest in emerging markets up to 15% of net assets.

The sub-fund may or may not hedge currency risk at the portfolio level, at the discretion of the investment manager.

Derivatives and techniques

The sub-fund uses derivatives to reduce various risks (hedging), manage the portfolio more efficiently, and gain exposure (long or short) to various assets, markets or other investment opportunities such as equities and foreign exchange.

The sub-fund intends to use securities financing transactions (see "More about Derivatives and Techniques" section).

Base currency USD

Management Process

Strategy

In actively managing the sub-fund, the investment manager uses a combination of market and fundamental analysis to identify companies that appear to have above-average dividend prospects (top-down and bottom-up approach).

The sub-fund is mainly exposed to the issuers of the benchmark, however, the management of the sub-fund is discretionary, and will invest in issuers not included in the benchmark. The sub-fund monitors risk exposure in relation to the benchmark however the extent of deviation from the benchmark is expected to be material.

Sustainability approach

In seeking to outperform the benchmark for environmental, social or governance (ESG) characteristics, the investment manager integrates sustainability risks and opportunities in the investment process. This includes favouring issuers with comparatively higher ESG scores and limiting or prohibiting exposure to issuers with certain controversial behaviors or products.

The sub-fund promotes ESG characteristics pursuant to Article 8 of the Disclosure Regulation.

For more information, see the "Sustainable Investing–Taxonomy Regulation" section and the sub-fund's ESG/sustainability annex.

Investment Manager Amundi Ireland Limited

Main Risks

See "Risk Descriptions" for more information.

- Counterparty
- Currency
- Default
- Derivatives
- Equity

Emerging markets

Hedging

- Investment fund
- Liquidity
- Management
- Market
- Operational
- Sustainable Investment
- Use of techniques and instruments

See "Investing in the Sub-Funds" for more information.

Recommended for retail investors

- With a basic knowledge of investing in funds and no or limited experience of investing in the Sub-Fund or similar funds.
- Who understand the risk of losing some or all of the capital invested.
- Seeking to increase the value of their investment and provide income over the recommended holding period.
- Qualifies as an equity Sub-Fund for German tax purposes.

Recommended holding period 5 years.

Timing of transactions Requests received and accepted by 14:00 CET on a Business Day will ordinarily be processed at the NAV for that Valuation Day (D). Settlement occurs not later than D+3

Switching in/out Permitted (Group A)

Main Share Classes and Fees

| Class | Entry charge (Max) | Annual Distribution Fee | CDSC (Max) | Exit charge (Max) | Management Fee (Max) | Performance Fee (Max) | Administration Fee (Max) | Share Class | Management Fee (Max) |
|-------|-----------------------|-------------------------------|---------------|----------------------|-------------------------|--------------------------|-----------------------------|----------------|-------------------------|
| A | 4.50% | None | None | None | 1.30% | 20% | 0.23% | A2 | 1.50% |
| В | None | $1.00\%^{5}$ | $4.00\%^{1}$ | None | 1.50% | None | 0.23% | | |
| C | None | $1.00\%^{5}$ | $1.00\%^{2}$ | None | 1.50% | None | 0.23% | | |
| Е | 4.00% | None | None | None | 1.25% | 20% | 0.23% | E2 | 1.50% |
| F | None | None | None | None | 2.15% | 20% | 0.23% | F2 | 2.40% |
| G | 3.00% | 0.40% | None | None | 1.10% | 20% | 0.23% | G2 | 1.35% |
| I | None | None | None | None | 0.50% | 20% | 0.15% | I2 | 0.60% |
| J | None | None | None | None | 0.50% | 20% | 0.10% | J2 | 0.60% |
| M | None | None | None | None | 0.65% | 20% | 0.15% | M2 | 0.70% |
| P | None | None | None | None | 0.80% | 20% | 0.23% | P2 | 0.95% |
| R | None | None | None | None | 0.70% | 20% | 0.23% | R2 | 0.90% |
| T | None | $1.00\%^{5}$ | $2.00\%^{3}$ | None | 1.50% | None | 0.23% | | |
| U | None | 1.00%5 | $3.00\%^{4}$ | None | 1.50% | None | 0.23% | | |

Share Classes A2, E2, F2, G2, I2, J2, M2, P2 and R2 Share Classes carry no performance fee and all charges other than management and performance fees remain as shown for the corresponding A, E, F, G, I, J, M, P and R Share Class (which are not available for this Sub-Fund).

Performance fee

Performance fee benchmark MSCI World Index.

Performance fee mechanism: ESMA compliant Performance Fee Mechanism. The Anniversary Date is 30 June. Exceptionally, the very first performance observation period will start on 1 February 2022 and may not end before 30 June 2023.

For a complete list of share classes available, go to www.amundi.lu/amundi-funds.

¹Decreases yearly, reaching zero 4 years after investment. ²Zero after 1 year of investment. ³Decreases yearly, reaching zero 2 years after investment.

⁴Decreases yearly, reaching zero 3 years after investment. ⁵Applies until automatic switching (see page 280)

Japan Equity Engagement

Objective and Investment Policy

Objective

Seeks to increase the value of your investment over the recommended holding period.

Investments

The Sub-Fund is a financial product that promotes ESG characteristics pursuant to Article 8 of the Disclosure Regulation.

The Sub-Fund invests mainly in a broad range of equities of companies that are based in or do most of their business in Japan.

Whilst the investment manager aims to invest in ESG Rated securities not all investments of the Sub-Fund will have an ESG rating and in any event such investments will not be more than 10% of the Sub-Fund.

The Sub-Fund may invest up to 10% of its assets in other UCITS and UCIs. $\,$

Benchmark

The Sub-Fund is actively managed by reference to and seeks to outperform (after applicable fees) the Topix Net Total Return Index (the "Benchmark") over the recommended holding period. The Sub-Fund is mainly exposed to the issuers of the Benchmark, however, the management of the Sub-Fund is discretionary, and will be exposed to issuers not included in the Benchmark. The Sub-Fund monitors risk exposure in relation to the Benchmark however the extent of deviation from the Benchmark is expected to be significant. The Benchmark is a broad market index, which does not assess or include its constituents according to environment characteristics and therefore is not aligned with the environmental characteristics promoted by the Sub-Fund.

Derivatives

The Sub-Fund makes use of derivatives to reduce various risks, for efficient portfolio management and as a way to gain exposure (long or short) to various assets, markets or other investment opportunities (including derivatives which focus on equities).

Base currency JPY

Management Process

The investment manager uses fundamental analysis, which aims to select equities of companies with a healthy balance sheet, attractive returns on invested capital with superior growth potential. The investment manager engages with the management of those companies in order to improve capital allocation and ESG (environmental, social and governance) practices.

Further, the Sub-Fund seeks to achieve an ESG score of its portfolio greater than that of the Benchmark.

When analysing ESG score against the Benchmark, the Sub-Fund is compared with the ESG score of its Benchmark after 20% of the lowest ESG rated securities have been excluded from the Benchmark.

For more information, see the "Sustainable Investing-Taxonomy Regulation" section and the sub-fund's ESG/sustainability annex.

Investment Manager Amundi Japan.

Techniques and instruments

Please refer to the section More about Derivatives and Techniques for information regarding the maximum and expected proportions of the Sub-Fund's assets that may be subject to securities financing transactions and total return swaps

Main Risks

See "Risk Descriptions" for more information.

- Concentration
- Counterparty
- Currency
- DefaultDerivatives
- Equity
- Hedging

- Investment fund
- Liquidity
- Management
- Market
- Operational
- Sustainable Investment
- Use of techniques and instruments

See "Investing in the Sub-Funds" for more information.

Recommended for retail investors

- With a basic knowledge of investing in funds and no or limited experience of investing in the Sub-Fund or similar funds.
- Who understand the risk of losing some or all of the capital invested.
- Seeking to increase the value of their investment over the recommended holding period.
- Qualifies as an equity Sub-Fund for German tax purposes.

Recommended holding period 5 years.

Timing of transactions Requests received and accepted by 14:00 CET on a Business Day will ordinarily be processed at the NAV of the following Valuation Day (D+1). Settlement occurs not later than D+4

Switching in/out Permitted (Group A).

Main Share Classes and Fees

| Class | Entry charge (Max) | Annual Distribution Fee | CDSC (Max) | Exit charge (Max) | Management Fee (Max) | Performance Fee (Max) | Administration Fee (Max) | Share Class | Management Fee (Max) |
|-------|-----------------------|-------------------------------|---------------|----------------------|-------------------------|--------------------------|-----------------------------|----------------|-------------------------|
| A | 4.50% | None | None | None | 1.40% | 20.00% | 0.23% | A2 | 1.65% |
| В | None | $1.00\%^{5}$ | $4.00\%^{1}$ | None | 1.65% | None | 0.23% | | |
| C | None | 1.00%5 | $1.00\%^{2}$ | None | 1.65% | None | 0.23% | | |
| E | 4.00% | None | None | None | 1.10% | 20.00% | 0.23% | E2 | 1.35% |
| F | None | None | None | None | 2.20% | 20.00% | 0.23% | F2 | 2.45% |
| G | 3.00% | 0.35% | None | None | 1.10% | 20.00% | 0.23% | G2 | 1.35% |
| I | None | None | None | None | 0.70% | 20.00% | 0.15% | I2 | 0.80% |
| J | None | None | None | None | 0.70% | 20.00% | 0.10% | J2 | 0.80% |
| M | None | None | None | None | 0.65% | 20.00% | 0.15% | M2 | 0.70% |
| P | None | None | None | None | 0.80% | 20.00% | 0.23% | P2 | 0.95% |
| R | None | None | None | None | 0.70% | 20.00% | 0.23% | R2 | 0.85% |
| T | None | 1.00%5 | $2.00\%^{3}$ | None | 1.65% | None | 0.23% | | |
| U | None | 1.00%5 | 3.00%4 | None | 1.65% | None | 0.23% | | |

Share Classes A2, E2, F2, G2, I2, J2, M2, P2 and R2 Share Classes carry no performance fee and all charges other than management and performance fees remain as shown for the corresponding A, E, F, G, I, J, M, P and R Share Class.

Performance fee

Performance fee benchmark Topix Net Total Return Index.

Performance fee mechanism: ESMA compliant Performance Fee Mechanism. The Anniversary Date is 30 June. Exceptionally, the very first performance observation period will start on 1 February 2022 and may not end before 30 June 2023.

For a complete list of share classes available, go to www.amundi.lu/amundi-funds.

Decreases yearly, reaching zero 4 years after investment. ²Zero after 1 year of investment. ³Decreases yearly, reaching zero 2 years after investment.

⁴Decreases yearly, reaching zero 3 years after investment. . ⁵Applies until automatic switching (see page 280)

Japan Equity Value

Objective and Investment Policy

Objective

To achieve long-term capital growth.

Investments

The Sub-Fund invests mainly in Japanese equities.

Specifically, the Sub-Fund invests at least 67% of assets in equities of companies that are headquartered, or do substantial business, in Japan. While complying with the above policies, the Sub-Fund may also invest in other equities, equity-linked instruments, convertible bonds, bonds, money market instruments and deposits, and may invest up to 10% of net assets in UCITS/UCIs.

Benchmark

The Sub-Fund is actively managed by reference to and seeks to outperform (after applicable fees) the Topix Tokyo SE Index (the "Benchmark") over the recommended holding period. The Sub-Fund is mainly exposed to the issuers of the Benchmark, however, the management of the Sub-Fund is discretionary, and will be exposed to issuers not included in the Benchmark. The Sub-Fund monitors risk exposure in relation to the Benchmark however the extent of deviation from the Benchmark is expected to be material.

Derivatives

The Sub-Fund makes use of derivatives to reduce various risks and for efficient portfolio management.

Base currency JPY.

Management Process

The Sub-Fund integrates Sustainability Factors in its investment process and takes into account principal adverse impacts of investment decisions on Sustainability Factors as outlined in more detail in section "Sustainable Investing" of the Prospectus. The investment team actively manages the Sub-Fund's portfolio by using a stock-picking model (bottom-up) that aims to select equities that appear to be undervalued.

Given the Sub-Funds' investment focus, the investment manager of the Sub-Fund does not integrate a consideration of environmentally sustainable economic activities (as prescribed in the Taxonomy Regulation) into the investment process for the Sub-Fund. Therefore, for the purpose of the Taxonomy Regulation, it should be noted that the investments underlying the Sub-Fund do not take into account the EU criteria for environmentally sustainable economic activities.

Investment Manager Resona Asset Management Co. Ltd.

Techniques and instruments

Please refer to the section More about Derivatives and Techniques for information regarding the maximum and expected proportions of the Sub-Fund's assets that may be subject to securities financing transactions and total return swaps.

Main Risks

See "Risk Descriptions" for more information.

- Concentration
- Counterparty
- Currency
- Default
- Derivatives
- Equity Hedging

- Investment fund
- Liquidity
- Management
- Market
- Operational
- Sustainable Investment

See "Investing in the Sub-Funds" for more information.

Recommended for retail investors

- With a basic knowledge of investing in funds and no or limited experience of investing in the Sub-Fund or similar funds.
- Who understand the risk of losing some or all of the capital invested.
- Seeking to increase the value of their investment over the recommended holding period.
- Qualifies as an equity Sub-Fund for German tax purposes.

Recommended holding period 5 years.

Timing of transactions Requests received and accepted by 14:00 CET on a Business Day will ordinarily be processed at the NAV of the following Valuation Day (D+1). Settlement occurs not later than D+4

Switching in/out Permitted (Group A).

Main Share Classes and Fees

| Class | Entry charge (Max) | Annual Distribution Fee | CDSC (Max) | Exit charge (Max) | Management Fee(Max) | Performance Fee (Max) | Administration Fee (Max) |
|-------|--------------------|-------------------------------|---------------|-------------------------|------------------------|--------------------------|-----------------------------|
| A2 | 4,50% | None | None | None | 1.50% | None | 0.23% |
| В | None | 1.00% ⁵ | $4.00\%^{1}$ | None | 1.50% | None | 0.23% |
| C | None | 1.00%5 | $1.00\%^{2}$ | None | 1.50% | None | 0.23% |
| E2 | 4,00% | None | None | None | 1.50% | None | 0.23% |
| F2 | None | None | None | None | 2.40% | None | 0.23% |
| G2 | 3,00% | 0.40% | None | None | 1.35% | None | 0.23% |
| I2 | None | None | None | None | 0.80% | None | 0.15% |
| J2 | None | None | None | None | 0.80% | None | 0.10% |
| M2 | None | None | None | None | 0.70% | None | 0.15% |
| P2 | None | None | None | None | 1.00% | None | 0.23% |
| R2 | None | None | None | None | 0.90% | None | 0.23% |
| T | None | 1.00%5 | $2.00\%^{3}$ | None | 1.50% | None | 0.23% |
| U | None | $1.00\%^{5}$ | $3.00\%^{4}$ | None | 1.50% | None | 0.23% |

¹Decreases yearly, reaching zero 4 years after investment. ²Zero after 1 year of investment. ³Decreases yearly, reaching zero 2 years after investment.

For a complete list of share classes available, go to www.amundi.lu/amundi-funds.

⁴Decreases yearly, reaching zero 3 years after investment. ⁵Applies until automatic switching (see page 280)

Montpensier Great European Models SRI

Objective and Investment Policy

Objective

To achieve capital growth over the recommended holding period through investment in Sustainable Investments pursuant to Article 9 of the Disclosure Regulation. Specifically, the sub-fund invests as a feeder fund in the **Montpensier GREAT EUROPEAN MODELS SRI fund (master fund)** that seeks to outperform its benchmark index, the Stoxx Europe 600 (SXXR) index).

Investments

The master fund invests mainly in European equities and equity linked instruments.

Specifically, the sub-fund invests at least 85% of net assets in units of the master fund (Y class).

The master fund

The master fund is a SICAV that is constituted under French law and qualifies as a master fund under Directive 2009/65/EC.

The Master-Fund integrates Sustainability Factors in its investment process as outlined in more detail in the Transparency Code which is available on the fund' dedicated page on the management company website, www.montpensier.com.

The portfolio of the master-fund is exposed to at least 60% in equities from European Union countries. Investments in securities eligible to the French Plan d'Epargne Action" will represent a minimum of 75% of the assets.

While complying with the above policies, the Sub-Fund may also be exposed

- Up to 30% of its assets in equities of European countries that are not members of the European Economic Area;
- up to 10% of its assets in equities of emerging markets as defined by the master fund;
- up to 10% of its assets in equities of markets outside Europe;
- to interest rate risk up to 40% of the net assets, with a maximum of 20% of the assets in bonds and 10% in money market instruments:
- up to 10% of net assets in deposits;
- up to 10% of net assets in UCITS/UCIs.

Investments in equities of small-cap stocks will be limited to 20% of the assets.

There are no constraint on sector or geographical allocation within Europe, on currency or on ratings on these investments.

The master fund may include an exchange rate risk limited to 30% of the net assets, excluding the Euro or other currencies of the European Economic Area.

The master-fund may use derivatives to reduce various risks and to gain exposure (long or short) to various assets, markets or other investment opportunities (including derivatives which focus on equities).

Benchmark

The Stoxx Europe 600 (SXXR) index serves a posteriori as an indicator for assessing the sub-fund's performance.

The Master Fund is actively managed and there are no constraints relative to Stoxx Europe 600 (SXXR) index restraining portfolio construction.

Base currency (master fund and feeder fund) EUR.

Management Process

The master fund's investment manager's strategy is bottom up, favouring the intrinsic choice of securities, i.e. essentially stock picking. It is not a quantitative type of management. The objective of taking ESG criteria into account within the fund is to combine financial performance with the desire to positively influence issuers in terms of ESG performance, by encouraging companies to make progress on integrating ESG criteria into their activities, thereby promoting best

practices. The extra-financial approach implemented is presented in the SICAV's Transparency Code available on the website of the master-fund's investment manager. It is based on the integration of extra-financial criteria as soon as the investment universe is defined, via an exclusion process in order to reduce the investment universe by at least 20% compared to the initial universe, in compliance with the French SRI label. In addition, all the stocks in the portfolio are analyzed according to a dual ESG and fundamental approach, the minimum required by the SRI label being 90% of stocks analyzed according to the ESG approach. The extra-financial approach implemented is in line with a risk mitigation objective in terms of sustainability.

The master fund's investment manager's approach is based on identifying investment areas (i.e. sectors or sub-sectors of activity, product or service lines, etc.) that he considers promising in the short, medium or long term. The master fund's investment manager relies on research and analysis of themes or trends that it deems favourable, from a structural or economic point of view, for the development of companies. The master fund's investment manager also analyses the company's strategic position in its competitive environment. Companies are assessed on the basis of their own characteristics and may be of several types: for example, so-called "growth" companies which result from a fairly consensual approach, "transition" companies which result from a more contrarian approach and "turnaround" companies which are more risky but which may also offer a higher potential for revaluation.

The master fund's investment manager qualitatively analyzes the strategic position of the company in its competitive environment, barriers to entry, strategic positioning of the company, quality of management, predictability of profits.

A quantitative study based on financial ratios determines for each security the belonging to a class of development model: securities in a growth phase, in transition, in recovery (companies that have experienced a period of decline, mainly for economic reasons but whose fundamentals are not a priori questioned).

The Master Fund is exposed to the risk that an event or situation in the environmental, social or governance field, if it occurs, could have a significant negative impact, actual or potential, on the value of the securities in the portfolio. The sustainability risk is evolving, varies according to the activities of the companies in the portfolio, can also vary according to the sectors and the geographical areas, even in the countries where the company is registered or operates. Due to the multiplicity of sustainability risks, exposure to these risks cannot be avoided and the occurrence of one or more sustainability risks may have a negative impact on the performance of the Master Fund. Therefore, the net asset value of the Master Fund may decline independently from the markets

With the objective of limiting the risk of sustainability, the implemented exclusion policy aims to identify companies whose practices are considered controversial from an environmental, social and / or governance point of view. The ESG analysis conducted by the Master Fund's management company completes this process and aims to identify companies that are not in line with its expectations in terms of corporate governance or the impact of companies on the environment and society, with the objective of holding in the portfolio only stocks with good practices or a positive or neutral impact.

Investment Manager Amundi Asset Management (feeder fund); Montpensier Finance (master fund)

Techniques and instruments

The Master Fund will not have use of techniques and instruments on securities financing transactions.

Main Risk

See "Risk Descriptions" for more information. Below list applies for master and feeder funds.

- Investment Fund
- Concentration
- Credit
- Counterparty
- Currency
- Default
- Derivatives
- Equity
- Emerging Markets
- High yield

- Hedging
- Interest rate
- Investment fund
- Liquidity
- Management
- Market
- Operational
- Small and mid-cap stock
- Sustainable Investment
- Volatility

Risk management method - Commitment

The feeder fund is not expected to increase the exposure achieved by the master fund.

Planning Your Investment

See "Investing in the Sub-Funds" for more information.

Recommended for retail investors

- With a basic knowledge of investing in funds and no or limited experience of investing in the Sub-Fund or similar funds.
- Who understands the risk of losing some or all of the capital invested.
- Seeking to increase the value of their investment and provide income over the recommended holding period.
- · Compliant with the French Plan d'Epargne en Actions (PEA).

Recommended holding period 5 years.

Timing of transactions Requests received and accepted by 14:00 CET on a Business Day will ordinarily be processed at the NAV for that Valuation Day (D). Settlement occurs not later than D+3

Switching in/out Permitted (Group B).

Main Share Classes and Fees

| Class | Entry charge (Max) | Annual Distribution Fee | CDSC (Max) | Exit charge (Max) | Management Fee(Max) | Ongoing charges of master fund (Max)* | Performance Fee (Max) | Administration Fee (Max) | Share Class | Management Fee (Max) |
|-------|--------------------------|-------------------------------|---------------|-------------------------|------------------------|---------------------------------------|--------------------------|-----------------------------|----------------|-------------------------|
| A | 4,50% | None | None | None | 1.25% | 0.60% | 20% | 0.10% | A2 | 1.40% |
| В | None | 1,00% ⁵ | 4.00% | None | 1.25% | 0.60% | None | 0.10% | | |
| С | None | 1,00%5 | 1.00% | None | 1.25% | 0.60% | None | 0.10% | | |
| Е | 4,00% | None | None | None | 1.05% | 0.60% | 20% | 0.10% | E2 | 1.20% |
| F | None | None | None | None | 2.05% | 0.60% | 20% | 0.10% | F2 | 2.20% |
| G | 3,00% | 0,35% | None | None | 1.05% | 0,60% | 20% | 0.10% | G2 | 1.20% |
| I | None | None | None | None | 0.45% | 0.60% | 20% | 0.10% | I2 | 0.50% |
| J | None | None | None | None | 0.45% | 0.60% | 20% | 0.10% | J2 | 0.50% |
| M | None | None | None | None | 0.45% | 0.60% | 20% | 0.10% | M2 | 0.50% |
| P | None | None | None | None | 0.60% | 0.60% | 20% | 0.10% | P2 | 0.60% |
| R | None | None | None | None | 0.45% | 0.60% | 20% | 0.10% | R2 | 0.50% |
| T | None | 1,00%5 | 2,00% | None | 1.40% | 0.60% | None | 0.10% | | |
| U | None | 1,00%5 | 3,00% | None | 1.40% | 0.60% | None | 0.10% | | |

Share Classes A2, E2, F2, G2, I2, J2, M2, P2 and R2 Share Classes carry no performance fee and all charges other than management and performance fees remain as shown for the corresponding A, E, F, G, I, J, M, P and R Share Class.

¹Decreases yearly, reaching zero 4 years after investment. ²Zero after 1 year of investment. ³Decreases yearly, reaching zero 2 years after investment. ⁴Decreases yearly, reaching zero 3 years after investment. ⁵Applies until automatic switching (see page 280)

Performance fee Performance fee benchmark Stoxx Europe 600 Index.

Performance fee mechanism: ESMA compliant Performance Fee Mechanism. The Anniversary Date is December 31. The very first performance observation period will start on 1 January 2022 and may not end before 31 December 2022.

^{*} Figures as at June 2021. Please refer to the master fund Key Information Document for the share class Y for latest figures on ongoing charges.

Montpensier M Climate Solutions

Objective and Investment Policy

Objective

To achieve capital growth over the recommended holding period through investment in Sustainable Investments pursuant to Article 9 of the Disclosure Regulation.

Specifically, the sub-fund invests as a feeder fund in the Montpensier M Climate Solutions fund that seeks to share in the development of global equity markets by investing primarily in shares of companies whose initiatives or solutions contribute directly or indirectly to reducing the impacts of climate change, or in shares of companies part of whose activity concerns trends and developments linked to the theme of the energy and climate transition.

Investments

The master fund invests mainly in equities around the world.

Specifically, the sub-fund invests at least 85% of net assets in units of the master fund (Y class).

The master fund

The master fund is a FCP constituted under French law and qualifies as a master fund under Directive 2009/65/EC.

The master fund invests at least 75% of its net assets in equities and similar instruments (like certificates of investment and convertible bonds) of companies around the world, in all business sectors and all geographical regions including up to 40% of the assets in emerging markets

Instruments that are equivalent to equity may represent up to 25% of the net assets. There are no market capitalisation constraints for these investments.

While complying with the above policies, the Sub-Fund may also:

- be exposed to interest-rate risk up to 40% of the net assets with a maximum of 25% of the assets in bonds and 10% in money market instruments:
- invest up to 10% of its net assets in UCITS/UCIs; and
- hold deposits for up to 10% of its net assets.

There are no rating nor currency constraint on these investments.

The master fund makes use of derivatives to reduce various risks, to gain exposure (long or short) to various assets, markets or other investment opportunities (including derivatives which focus on credit and equities).

Benchmark

The master fund is actively managed. The reference to an index is only for subsequent comparison purposes.

The Stoxx Global 1800 (SXW1R) serves a posteriori as an indicator for assessing the sub-fund's performance.

Base currency (master fund and feeder fund) EUR.

Management Process

The Master Fund's management strategy uses a dual approach to identify stocks

- stock picking on the basis of non-financial criteria with the aim of identifying companies' involvement in the energy and ecological transition for climate. Certain activities, such as nuclear and fossil fuel energy will be excluded;

-completed by a fundamental analysis supported by a quantitative study based on financial ratios.

The investment universe consists of listed companies selected on the basis of ESG (Environmental, Social & Governance) criteria with a view to identifying companies' involvement with the energy and ecological transition for climate. For each line eligible to enter the portfolio, an estimate will be made of the portion of total turnover contributing directly or indirectly to the energy and ecological transition. The data used are mainly provided by MSCI ESG Research and may be completed or updated by the Management Company from other sources. This measurement will be determined from an estimate of each company's turnover in the eight categories of activity constituting "eco-activities" participating in the energy and ecological transition and the fight against climate change:

- Energy;
- building:
- circular economy;
- manufacturing;
- own transport;
- information and communication technologies;
- agriculture and forestry;
- adaptation to climate change.

The scope of the energy and ecological transition encompasses activities that contribute directly or indirectly to the development of energy from renewable sources (wind, solar, geothermal, hydro, marine, biomass, etc.) energy efficiency and reduced carbon footprint of buildings and manufacturing processes, the circular economy, own transport, agriculture and forestry, infrastructure for adapting to climate change, etc. These are "activities that produce goods and services to measure, prevent, limit, minimise or correct environmental damage to water, air, soil, as well as problems related to waste, noise and ecosystems for the wellbeing of mankind".

An indirect contribution may consist for example in financing, taking equity stakes in companies involved, the manufacture of components used in "eco-activities", or the consumption of products of "eco-activities". The stocks are classified by reference to the percentage of their turnover carried out in "eco-activities":

- Type 1 stocks, companies, more than 50% of whose turnover is in "eco-activities";
- Type II stocks, companies between 10% and 50% of whose turnover is in "eco-activities";
- Type III stocks, companies less than 10% of whose turnover is in "eco-activities".

The Fund's investment strategy will conform to the following constraints:

- Type I stocks will represent at least 20% of portfolio assets;
- Type I or Type II stocks will together represent at least 75% of portfolio assets;
- "Diversification" portfolio assets, including Type III stocks and/or other debt instruments and money market instruments must represent less than 25% of total portfolio assets.

Type III stocks included in "Diversification" assets comprise two categories of stocks:

 Shares of companies that do not meet any of the constraints in terms of percentage of turnover linked to "eco-activities", while being selected from the same universe of potentially investable stocks subject to internal rating. For example, a company may

have a low carbon profile and yet not carry out any of the eight eligible "eco-activities", or score well on involvement in the energy and ecological transition but derive less than 10% of its turnover from any of the eight "eco-activities";

Debt securities and money market instruments, to the issuers of which no turnover constraint will be applied.

The existence of controversies, particularly those relating to the environment, will be given particular attention. Companies involved in very serious controversy relating to the environment, or more generally a very serious ESG controversy, will be excluded from the investment universe. The monitoring of controversies will rely mainly on the research provided by MSCI ESG Research. The manager's selection will be made mainly from among companies that contribute to reducing the effects of climate change, or participate directly or indirectly in the trends and developments linked to the energy and climate transition. In choosing these stocks, the manager will complement the analysis of ESG criteria with an analysis of the intrinsic characteristics of the companies and their prospects, using an approach based on the companies' fundamentals with a long-term perspective. The manager will rely on understanding of the business model and on the company's development strategy, but also on business growth projections and the valuation of the business.

The stages for identifying potentially investable stocks of Types I (over 50% of turnover from "eco-activities") and II (10% to 50% of turnover from "eco-activities") can be summarised as follows:

1/ An initial filter is put in place based on non-financial data, with a view

- companies involved in the production of nuclear energy (or the supply of products and/or services to the nuclear industry, where more than 15% of turnover is related to these activities):
- producers of energy from fossil fuel sources;
- companies involved in cluster munitions or anti-personnel mines;
- companies involved in very serious environmental or ESG controversy

2/ The stocks thus filtered are then subjected to three internal ratings:

- A rating for involvement in the energy transition, assessed in accordance with the various themes, such as energy from renewable sources, water, the circular economy, green buildings, clean tech, toxic emissions, etc.
- A carbon profile rating which takes account of the intensity of companies' carbon emissions and their objectives for reducing them.
- These two ratings are calculated from non-financial quantitative and qualitative data, mainly provided by MSCI ESG Research. They may be completed or amended by the Management Company from other sources. These ratings initially reduce the investment universe.
- These ratings, associated with a qualitative analysis of companies' activity, allow the companies to be ranked in terms of their involvement with the energy and ecological transition, and their activity to be classified among the "eco-activities". A fundamental analysis rating (financial solidity, market capitalisation, float, liquidity, etc.), determined from financial ratios and market data.

The purposes of this stage is to identify the stocks with a profile that qualifies as regards the combination of ESG and fundamental criteria. in order to identify the potentially investable stocks.

3/ The estimate of the proportion of turnover relating to the eight categories of eligible activities is then taken into account in order to classify the potentially investable securities as Type I or Type II as regards the eight categories of activity participating in the energy and ecological transition and the fight against climate change.

4/ The manager then determines the composition of the portfolio by selecting stocks from among those identified above, conforming to the portfolio distribution constraints in terms of "green portion". Type III stocks, companies less than 10% of whose turnover is in "eco-activities", will be selected by the manager from the same potentially investable universe, but without applying constraints relating to the company's carrying on any of the eight "eco-activities" eligible for Types I and II. The degree of exposure to equity risk is at least 75% and is limited to 100% of the Fund's net assets, by means of an active and discretionary bottom-up type management style favouring the intrinsic choice of stocks, i.e. basically stock picking in the various world markets.

The extra-financial approach implemented is in line with a risk mitigation objective in terms of sustainability.

The Master Fund is exposed to the risk that an event or situation in the environmental, social or governance field, if it occurs, could have a significant negative impact, actual or potential, on the value of the securities in the portfolio. The sustainability risk is evolving, varies according to the activities of the companies in the portfolio, can also vary according to the sectors and the geographical areas, even in the countries where the company is registered or operates. Due to the multiplicity of sustainability risks, exposure to these risks cannot be avoided and the occurrence of one or more sustainability risks may have a negative impact on the performance of the Master Fund. Therefore, the net asset value of the Master Fund may decline independently from the markets

With the objective of limiting the risk of sustainability, the implemented exclusion policy aims to identify companies whose practices are considered controversial from an environmental, social and / or governance point of view. The ESG analysis conducted by the Master Fund's management company completes this process and aims to identify companies that are not in line with its expectations in terms of corporate governance or the impact of companies on the environment and society, with the objective of holding in the portfolio only stocks with good practices or a positive or neutral impact.

Investment Manager Amundi Asset Management (feeder fund); Montpensier Finance (master fund)

Techniques and instruments

The Master Fund will not have use of techniques and instruments on securities financing transactions.

Main Risks

See "Risk Descriptions" for more information. Below list applies for master and feeder funds

- Concentration
- Counterparty
- Credit
- Currency
- Default Derivatives
- Emerging Markets
- Equity Hedging
- High risk

- Interest rate
- Investment fund
- Liquidity
- Management
- Market
- Operational
- Small and mid-cap stock
- Sustainable Investment Volatility

Risk management method Commitment

The feeder fund is not expected to increase the exposure achieved by the master fund

See "Investing in the Sub-Funds" for more information.

Recommended for retail investors

- With a basic knowledge of investing in funds and no or limited experience of investing in the Sub-Fund or similar funds.
- Who understands the risk of losing some or all of the capital invested.
- Seeking to increase the value of their investment and provide income over the recommended holding period.

Recommended holding period 5 years.

Timing of transactions Requests received and accepted by 14:00 CET on a Business Day will ordinarily be processed at the NAV for that Valuation Day (D). Settlement occurs not later than D+3

Switching in/out Permitted (Group B).

Main Share Classes and Fees

| Class | Entry charge (Max) | Annual Distribution Fee | CDSC (Max) | Exit charge (Max) | Management Fee(Max) | Ongoing charges of master fund (Max)* | Performance Fee (Max) | Administration Fee (Max) | Share Class | Management Fee (Max) |
|-------|--------------------------|-------------------------------|---------------|-------------------------|------------------------|---------------------------------------|--------------------------|-----------------------------|----------------|-------------------------|
| A | 4,50% | None | None | None | 1.25% | 0.60% | 20% | 0.10% | A2 | 1.40% |
| В | None | 1,00%5 | 4.00% | None | 1.25% | 0.60% | None | 0.10% | | |
| С | None | 1,00%5 | 1.00% | None | 1.25% | 0.60% | None | 0.10% | | |
| Е | 4,00% | None | None | None | 1.05% | 0.60% | 20% | 0.10% | E2 | 1.20% |
| F | None | None | None | None | 2.05% | 0.60% | 20% | 0.10% | F2 | 2.20% |
| G | 3,00% | 0,35% | None | None | 1.05% | 0,60% | 20% | 0.10% | G2 | 1.20% |
| I | None | None | None | None | 0.45% | 0.60% | 20% | 0.10% | I2 | 0.50% |
| J | None | None | None | None | 0.45% | 0.60% | 20% | 0.10% | J2 | 0.50% |
| M | None | None | None | None | 0.45% | 0.60% | 20% | 0.10% | M2 | 0.50% |
| P | None | None | None | None | 0.60% | 0.60% | 20% | 0.10% | P2 | 0.60% |
| R | None | None | None | None | 0.45% | 0.60% | 20% | 0.10% | R2 | 0.50% |
| T | None | 1,00% ⁵ | 2,00% | None | 1.40% | 0.60% | None | 0.10% | | |
| U | None | 1,00%5 | 3,00% | None | 1.40% | 0.60% | None | 0.10% | | |

Share Classes A2, E2, F2, G2, I2, J2, M2, P2 and R2 Share Classes carry no performance fee and all charges other than management and performance fees remain as shown for the corresponding A, E, F, G, I, J, M, P and R Share Class.

Performance fee

Performance fee benchmark Stoxx Global 1800 (SXW1R) index.

Performance fee mechanism: ESMA compliant Performance Fee Mechanism. The Anniversary Date is December 31. The very first performance observation period will start on 1 January 2022 and may not end before 31 December 2022.

¹Decreases yearly, reaching zero 4 years after investment. ²Zero after 1 year of investment. ³Decreases yearly, reaching zero 2 years after investment. ⁴Decreases yearly, reaching zero 3 years after investment. ⁵Applies until automatic switching (see page 280)

^{*} Figures as at June 2021. Please refer to the master fund Key Information Document for the share class Y for latest figures on ongoing charges.

Global Equity

(named "Pioneer Global Equity" until 14 March 2024)

Objective and Investment Policy

Objective

Seeks to increase the value of your investment (mainly through capital growth), and outperform the benchmark, over the recommended holding period, while achieving an ESG score greater than that of its investment universe.

Benchmark

MSCI World IndexUsed for determining financial outperformance and for risk monitoring.

Portfolio holdings

The sub-fund is actively managed. It mainly invests in equities of companies anywhere in the world, including emerging markets, and across a broad range of sectors.

Specifically, the sub-fund invests at least 51% of net assets in equities and equity-linked instruments, across a broad range of sectors.

The sub-fund may also invest in UCITS/UCIs up to 10% of net assets.

The sub-fund may invest in emerging markets up to 30% of net assets.

The sub-fund may or may not hedge currency risk at the portfolio level, at the discretion of the investment manager.

Derivatives and techniques

The sub-fund uses derivatives to reduce various risks (hedging), manage the portfolio more efficiently, and gain exposure (long or short) to various assets, markets or other investment opportunities such as equities and foreign exchange.

The sub-fund intends to use securities financing transactions (see "More about Derivatives and Techniques" section).

Base currency EUR.

Management Process

Strategy

In actively managing the sub-fund, the investment manager uses fundamental analysis to identify companies that appear to have superior long-term growth prospects (bottom-up approach).

The Sub-Fund is mainly exposed to the issuers of the benchmark, however, the management of the Sub-Fund is discretionary, and will invest in issuers not included in the benchmark. The Sub-Fund monitors risk exposure in relation to the benchmark however the extent of deviation from the benchmark is expected to be significant.

Sustainability approach

In seeking to outperform the investment universe for environmental, social or governance (ESG) characteristics, the investment manager integrates sustainability risks and opportunities in the investment process. This includes favouring issuers with comparatively higher ESG scores and limiting or prohibiting exposure to issuers with certain controversial behaviors or products.

The sub-fund promotes ESG characteristics pursuant to Article 8 of the Disclosure Regulation.

For more information, see "Sustainable Investing–Taxonomy Regulation" section and the sub-fund's ESG/sustainability annex.

Investment Manager Amundi Asset Management US, Inc.

Main Risks

See "Risk Descriptions" for more information.

- Concentration
- Counterparty
- Currency
- Default
- DerivativesEmerging markets
- Equity
- Hedging

- Investment fund
- Liquidity
- Management
- Market
- Operational
- Sustainable Investment
- Use of techniques and instruments

See "Investing in the Sub-Funds" for more information.

Recommended for retail investors

- With a basic knowledge of investing in funds and no or limited experience of investing in the Sub-Fund or similar funds.
- Who understand the risk of losing some or all of the capital invested.
- Seeking to increase the value of their investment over the recommended holding period.
- Qualifies as an equity Sub-Fund for German tax purposes.

Recommended holding period 5 years.

Timing of transactions Requests received and accepted by 14:00 CET on a Business Day will ordinarily be processed at the NAV for that Valuation Day (D). Settlement occurs not later than D+3

Switching in/out Permitted (Group A)

Main Share Classes and Fees

| Class | Entry charge (Max) | Annual Distribution Fee | CDSC (Max) | Exit charge (Max) | Management Fee (Max) | Performance Fee (Max) | Administration Fee (Max) | Share Class | Management Fee (Max) |
|-------|-----------------------|-------------------------------|---------------|----------------------|-------------------------|--------------------------|-----------------------------|----------------|-------------------------|
| A | 4.50% | None | None | None | 1.65% | 20.00% | 0.23% | A2 | 1.80% |
| В | None | 1.00%5 | $4.00\%^{1}$ | None | 1.50% | None | 0.23% | | |
| C | None | $1.00\%^{5}$ | $1.00\%^{2}$ | None | 1.50% | None | 0.23% | | |
| Е | 4.00% | None | None | None | 1.25% | 20.00% | 0.23% | E2 | 1.50% |
| F | None | None | None | None | 2.15% | 20.00% | 0.23% | F2 | 2.40% |
| G | 3.00% | 0.40% | None | None | 1.35% | 20.00% | 0.23% | G2 | 1.60% |
| I | None | None | None | None | 0.60% | 20.00% | 0.15% | I2 | 0.70% |
| J | None | None | None | None | 0.60% | 20.00% | 0.10% | J2 | 0.70% |
| M | None | None | None | None | 0.65% | 20.00% | 0.15% | M2 | 0.70% |
| P | None | None | None | None | 0.80% | 20.00% | 0.23% | P2 | 0.95% |
| R | None | None | None | None | 0.70% | 20.00% | 0.23% | R2 | 0.90% |
| T | None | $1.00\%^{5}$ | $2.00\%^{3}$ | None | 1.50% | None | 0.23% | | · |
| U | None | 1.00%5 | $3.00\%^{4}$ | None | 1.50% | None | 0.23% | | |

Share Classes A2, E2, F2, G2, I2, J2, M2, P2 and R2 Share Classes carry no performance fee and all charges other than management and performance fees remain as shown for the corresponding A, E, F, G, I, J, M, P and R Share Class.

Performance fee

Performance fee benchmark MSCI World Index.

Performance fee mechanism: ESMA compliant Performance Fee Mechanism. The Anniversary Date is 30 June. Exceptionally, the very first performance observation period will start on 1 February 2022 and may not end before 30 June 2023.

¹Decreases yearly, reaching zero 4 years after investment. ²Zero after 1 year of investment. ³Decreases yearly, reaching zero 2 years after investment.

⁴Decreases yearly, reaching zero 3 years after investment. ⁵Applies until automatic switching (see page 280)

US Equity Dividend Growth

(named "Pioneer US Equity Dividend Growth" until 14 March 2024)

Objective and Investment Policy

Objective

Seeks to increase the value of your investment (mainly through income), and outperform the benchmark, over the recommended holding period, while achieving an ESG score greater than that of the benchmark.

Benchmark

Russell 1000 Value Index.Used for determining financial and ESG outperformance, and for risk monitoring.

Portfolio holdings

The sub-fund is actively managed. It mainly invests in equities of companies in the United States of America.

Specifically, the sub-fund invests in equities and equity-linked instruments, with at least 51% of net assets in companies that are headquartered, or do most of their business, in the United States of America

The sub-fund may also invest inthe following up to the stated percentages of net assets:

- securities from Canadian and other issuers: 49% and 20%, respectively
- convertible bonds: 20%
- UCITS/UCIs: 10%

The sub-fund may invest in below investment grade bonds up to 10% of net assets

The sub-fund may or may not hedge currency risk at the portfolio level, at the discretion of the investment manager.

Derivatives and techniques

The sub-fund uses derivatives to reduce various risks (hedging), manage the portfolio more efficiently, and gain exposure (long or short) to various assets, markets or other investment opportunities.

The sub-fund does not intend to use securities financing transactions nor total return swaps (see "More about Derivatives and Techniques" section).

Base currency USD.

Management Process

Strategy

In actively managing the sub-fund, the investment manager uses quantitative research and fundamental analysis to identify companies that appear to be undervalued relative to their potential and offer above-average dividend prospects (bottom-up approach).

The sub-fund is mainly exposed to the issuers of the benchmark, however, the management of the sub-fund is discretionary, and will invest in issuers not included in the benchmark. The sub-fund monitors risk exposure in relation to the benchmark however the extent of deviation from the benchmark is expected to be significant.

Sustainability approach

In seeking to outperform the benchmark for environmental, social or governance (ESG) characteristics, the investment manager integrates sustainability risks and opportunities in the investment process. This includes favouring issuers with comparatively higher ESG scores and limiting or prohibiting exposure to issuers with certain controversial behaviors or products.

The sub-fund promotes ESG characteristics pursuant to Article 8 of the Disclosure Regulation.

For more information, see the "Sustainable Investing–Taxonomy Regulation" section and the sub-fund's ESG/sustainability annex.

Investment Manager Amundi Asset Management US, Inc.

Main Risks

See "Risk Descriptions" for more information.

- Concentration
- Counterparty
- Currency
- Default
- Derivatives
- EquityHedging

- Investment fund
- Liquidity
- Management
- Market
- Operational
- Sustainable Investment

See "Investing in the Sub-Funds" for more information.

Recommended for retail investors

- With a basic knowledge of investing in funds and no or limited experience of investing in the Sub-Fund or similar funds.
- Who understand the risk of losing some or all of the capital invested.
- Seeking to increase the value of their investment over the recommended holding period.
- Qualifies as an equity Sub-Fund for German tax purposes.

Recommended holding period 5 years.

Timing of transactions Requests received and accepted by 14:00 CET on a Business Day will ordinarily be processed at the NAV for that Valuation Day (D). Settlement occurs not later than D+3

Switching in/out Permitted (Group A)

Main Share Classes and Fees

| Class | Entry charge (Max) | Annual Distribution Fee | CDSC (Max) | Exit charge (Max) | Management Fee (Max) | Performance Fee (Max) | Administration Fee (Max) | Share Class | Management Fee (Max) |
|-------|-----------------------|-------------------------------|---------------|----------------------|-------------------------|--------------------------|-----------------------------|----------------|-------------------------|
| A | 4.50% | None | None | None | 1.50% | 20.00% | 0.23% | A2 | 1.65% |
| В | None | 1.00%5 | $4.00\%^{1}$ | None | 1.50% | None | 0.23% | | |
| C | None | $1.00\%^{5}$ | $1.00\%^{2}$ | None | 1.50% | None | 0.23% | | |
| Е | 4.00% | None | None | None | 1.25% | 20.00% | 0.23% | E2 | 1.50% |
| F | None | None | None | None | 2.15% | 20.00% | 0.23% | F2 | 2.40% |
| G | 3.00% | 0.40% | None | None | 1.35% | 20.00% | 0.23% | G2 | 1.60% |
| I | None | None | None | None | 0.60% | 20.00% | 0.15% | I2 | 0.70% |
| J | None | None | None | None | 0.60% | 20.00% | 0.10% | J2 | 0.70% |
| M | None | None | None | None | 0.65% | 20.00% | 0.15% | M2 | 0.70% |
| P | None | None | None | None | 0.80% | 20.00% | 0.23% | P2 | 1.00% |
| R | None | None | None | None | 0.70% | 20.00% | 0.23% | R2 | 0.90% |
| T | None | 1.00%5 | $2.00\%^{3}$ | None | 1.50% | None | 0.23% | | |
| U | None | $1.00\%^{5}$ | $3.00\%^{4}$ | None | 1.50% | None | 0.23% | | |

Share Classes A2, E2, F2, G2, I2, J2, M2, P2 and R2 Share Classes carry no performance fee and all charges other than management and performance fees remain as shown for the corresponding A, E, F, G, I, J, M, P and R Share Class.

Performance fee

Performance fee benchmark Russell 1000 Value Index.

Performance fee mechanism: ESMA compliant Performance Fee Mechanism. The Anniversary Date is 30 June. Exceptionally, the very first performance observation period will start on 1 February 2022 and may not end before 30 June 2023.

¹Decreases yearly, reaching zero 4 years after investment. ²Zero after 1 year of investment. ³Decreases yearly, reaching zero 2 years after investment.

⁴Decreases yearly, reaching zero 3 years after investment. ⁵Applies until automatic switching (see page 280)

US Equity ESG Improvers

(named "Pioneer US Equity ESG Improvers" until 14 March 2024)

Objective and Investment Policy

Objective

Seeks to increase the value of your investment over the recommended holding period.

Investments

The Sub-Fund is a financial product that promotes ESG characteristics pursuant to Article 8 of the Disclosure Regulation.

The Sub-Fund invests mainly in a broad range of equities of companies that are headquartered in, or do most of their business in the United States

Whilst the investment manager aims to invest in ESG Rated securities not all investments of the Sub-Fund will have an ESG rating and in any event such investments will not be more than 10% of the Sub-Fund

There are no currency constraints on these investments.

While complying with the above policies, the Sub-Fund may also invest in other equities, money market instruments, deposits and up to 10% of its assets in other UCITS and UCIs.

Benchmark

The Sub-Fund is actively managed by reference to and seeks to outperform (after applicable fees) the S&P 500 Index (the "Benchmark") over the recommended holding period. The Sub-fund is mainly exposed to the issuers of the Benchmark, however, the management of the Sub-Fund is discretionary, and will invest in issuers not included in the Benchmark. The Sub-fund monitors risk exposure in relation to the Benchmark and the extent of deviation from the Benchmark is expected to be material. The Benchmark is a broad market index, which does not assess or include its constituents according to environment characteristics and therefore is not aligned with the environmental characteristics promoted by the Sub-Fund.

Derivatives

The Sub-Fund makes use of derivatives to reduce various risks, for efficient portfolio management and as a way to gain exposure (long or short) to various assets, markets or other investment opportunities (including derivatives which focus on equities).

Base currency USD.

Management Process

The investment manager aims to deliver alpha by investing in companies that have embraced, or will embrace, a positive ESG trajectory within their business. The investment manager identifies investment opportunities that are aligned with the aim of generating alpha by focusing on inclusion of companies that will be strong ESG improvers in the future, while also investing in companies that are currently ESG winners in their sectors.

Further, the Sub-Fund seeks to achieve an ESG score of its portfolio greater than that of the Benchmark.

When analysing ESG score against the Benchmark, the Sub-Fund is compared with the ESG score of its Benchmark after 20% of the lowest ESG rated securities have been excluded from the Benchmark.

For more information, see the "Sustainable Investing–Taxonomy Regulation" section and the sub-fund's ESG/sustainability annex.

Investment Manager Amundi Asset Management US, Inc.

Techniques and instruments Please refer to the section More about Derivatives and Techniques for information regarding the maximum and expected proportions of the Sub-Fund's assets that may be subject to securities financing transactions and total return swaps.

Main Risks

See "Risk Descriptions" for more information.

- Concentration
- Counterparty
- Currency
- Default
- DerivativesEquity
- Hedging

- Investment Fund
- Liquidity
- Management
- Market
- Operational
- Small & Mid Cap stock
- Sustainable Investment
- Use of techniques and instruments

See "Investing in the Sub-Funds" for more information.

Recommended for retail investors

- With a basic knowledge of investing in funds and no or limited experience of investing in the Sub-Fund or similar funds.
- Who understand the risk of losing some or all of the capital invested.
- Seeking to increase the value of their investment over the recommended holding period.
- Qualifies as an equity Sub-Fund for German tax purposes.

Recommended holding period 5 years.

Timing of transactions Requests received and accepted by 14:00 CET on a Business Day will ordinarily be processed at the NAV for that Valuation Day (D). Settlement occurs not later than D+3

Switching in/out Permitted (Group A)

Main Share Classes and Fees

| Class | Entry charge (Max) | Annual Distribution Fee | CDSC (Max) | Exit charge (Max) | Management Fee (Max) | Performance Fee (Max) | Administration Fee (Max) | Share Class | Management Fee (Max) |
|-------|--------------------------|-------------------------------|---------------|-------------------------|-------------------------|--------------------------|-----------------------------|----------------|-------------------------|
| A | 4.50% | None | None | None | 1.35% | 20.00% | 0.23% | A2 | 1.55% |
| В | None | $1.00\%^{5}$ | $4.00\%^{1}$ | None | 1.35% | None | 0.23% | | |
| C | None | 1.00%5 | $1.00\%^{2}$ | None | 1.35% | None | 0.23% | | |
| Е | 4.00% | None | None | None | 1.15% | 20.00% | 0.23% | E2 | 1.35% |
| F | None | None | None | None | 2.15% | 20.00% | 0.23% | F2 | 2.35% |
| G | 3.00% | 0.35% | None | None | 1.15% | 20.00% | 0.23% | G2 | 1.35% |
| I | None | None | None | None | 0.60% | 20.00% | 0.15% | I2 | 0.70% |
| J | None | None | None | None | 0.60% | 20.00% | 0.10% | J2 | 0.70% |
| M | None | None | None | None | 0.65% | 20.00% | 0.15% | M2 | 0.70% |
| P | None | None | None | None | 0.80% | 20.00% | 0.23% | P2 | 0.95% |
| R | None | None | None | None | 0.70% | 20.00% | 0.23% | R2 | 0.90% |
| T | None | 1.00%5 | $2.00\%^{3}$ | None | 1.35% | None | 0.23% | | |
| U | None | 1.00%5 | $3.00\%^{4}$ | None | 1.35% | None | 0.23% | | |

Share Classes A2, E2, F2, G2, I2, J2, M2, P2 and R2 Share Classes carry no performance fee and all charges other than management and performance fees remain as shown for the corresponding A, E, F, G, I, J, M, P and R Share Class.

Performance fee

Performance fee benchmark S&P 500 Index.

Performance fee mechanism: ESMA compliant Performance Fee Mechanism. The Anniversary Date is 30 June. Exceptionally, the very first performance observation period will start on 1 February 2022 and may not end before 30 June 2023.

¹Decreases yearly, reaching zero 4 years after investment. ²Zero after 1 year of investment. ³Decreases yearly, reaching zero 2 years after investment. ⁴Decreases yearly, reaching zero 3 years after investment. ⁵Applies until automatic switching (see page 280)

US Equity Fundamental Growth

(named "Pioneer US Equity Fundamental Growth" until 14 March 2024)

Objective and Investment Policy

Objective

Seeks to increase the value of your investment (mainly through capital growth), and outperform the benchmark, over the recommended holding period, while achieving an ESG score greater than that of the benchmark.

Benchmark

Russell 1000 Growth Index. Used for determining financial and ESG outperformance, and for risk monitoring.

Portfolio holdings

The sub-fund is actively managed. It mainly invests in equities of companies in the United States of America.

Specifically, the sub-fund invests in equities and equity-linked instruments, with at least 51% of net assets in companies that are headquartered, or do most of their business, in the United States of America

The sub-fund may also invest in UCITS/UCIs up to 10% of net assets.

The sub-fund may or may not hedge currency risk at the portfolio level, at the discretion of the investment manager.

Derivatives and techniques

The sub-fund uses derivatives to reduce various risks (hedging), manage the portfolio more efficiently, and gain exposure (long or short) to various assets, markets or other investment opportunities.

The sub-fund does not intend to use securities financing transactions nor total return swaps (see "More about Derivatives and Techniques" section).

Base currency EUR.

Management Process

Strategy

In actively managing the sub-fund, the investment manager uses fundamental analysis to identify companies that appear to have above-average potential for earnings growth (bottom-up approach).

The sub-fund is mainly exposed to the issuers of the benchmark, however, the management of the sub-fund is discretionary, and will invest in issuers not included in the benchmark. The sub-fund monitors risk exposure in relation to the benchmark however the extent of deviation from the benchmark is expected to be significant.

Sustainability approach

In seeking to outperform the benchmark for environmental, social or governance (ESG) characteristics, the investment manager integrates sustainability risks and opportunities in the investment process. This includes favouring issuers with comparatively higher ESG scores and limiting or prohibiting exposure to issuers with certain controversial behaviors or products.

The sub-fund promotes ESG characteristics pursuant to Article 8 of the Disclosure Regulation.

For more information, see the "Sustainable Investing–Taxonomy Regulation" section and the sub-fund's ESG/sustainability annex.

Investment Manager Amundi Asset Management US, Inc.

Main Risks

See "Risk Descriptions" for more information.

- Concentration
- Counterparty
- Currency
- Default
- Derivatives
- EquityHedging

- Investment fund
- Liquidity
- Management
- Market
- Operational
- Sustainable Investment

See "Investing in the Sub-Funds" for more information.

Recommended for retail investors

- With a basic knowledge of investing in funds and no or limited experience of investing in the Sub-Fund or similar funds.
- Who understand the risk of losing some or all of the capital invested.
- Seeking to increase the value of their investment over the recommended holding period.
- Qualifies as an equity Sub-Fund for German tax purposes.

Recommended holding period 5 years.

Timing of transactions Requests received and accepted by 14:00 CET on a Business Day will ordinarily be processed at the NAV for that Valuation Day (D). Settlement occurs not later than D+3

Switching in/out Permitted (Group A)

Main Share Classes and Fees

| Class | Entry charge (Max) | Annual Distribution Fee | CDSC (Max) | Exit charge (Max) | Management Fee (Max) | Performance Fee (Max) | Administration Fee (Max) | Share Class | Management Fee (Max) |
|-------|--------------------|-------------------------------|---------------|----------------------|-------------------------|--------------------------|-----------------------------|----------------|-------------------------|
| A | 4.50% | None | None | None | 1.50% | 20.00% | 0.23% | A2 | 1.65% |
| В | None | 1.00%5 | $4.00\%^{1}$ | None | 1.50% | None | 0.23% | | |
| С | None | 1.00%5 | $1.00\%^{2}$ | None | 1.50% | None | 0.23% | | |
| E | 4.00% | None | None | None | 1.25% | 20.00% | 0.23% | E2 | 1.50% |
| F | None | None | None | None | 2.15% | 20.00% | 0.23% | F2 | 2.40% |
| G | 3.00% | 0.40% | None | None | 1.35% | 20.00% | 0.23% | G2 | 1.60% |
| I | None | None | None | None | 0.60% | 20.00% | 0.15% | I2 | 0.70% |
| J | None | None | None | None | 0.60% | 20.00% | 0.10% | J2 | 0.70% |
| M | None | None | None | None | 0.65% | 20.00% | 0.15% | M2 | 0.70% |
| P | None | None | None | None | 0.80% | 20.00% | 0.23% | P2 | 0.95% |
| R | None | None | None | None | 0.70% | 20.00% | 0.23% | R2 | 0.90% |
| T | None | 1.00%5 | $2.00\%^{3}$ | None | 1.50% | None | 0.23% | | |
| U | None | $1.00\%^{5}$ | $3.00\%^{4}$ | None | 1.50% | None | 0.23% | | |

Share Classes A2, E2, F2, G2, I2, J2, M2, P2 and R2 Share Classes carry no performance fee and all charges other than management and performance fees remain as shown for the corresponding A, E, F, G, I, J, M, P and R Share Class.

Performance fee

Performance fee benchmark Russell 1000 Growth Index.

Performance fee mechanism: ESMA compliant Performance Fee Mechanism. The Anniversary Date is 30 June. Exceptionally, the very first performance observation period will start on 1 February 2022 and may not end before 30 June 2023.

For a complete list of share classes available, go to $\underline{\text{www.amundi.lu/amundi-funds.}}$

¹Decreases yearly, reaching zero 4 years after investment. ²Zero after 1 year of investment. ³Decreases yearly, reaching zero 2 years after investment.

⁴Decreases yearly, reaching zero 3 years after investment. ⁵Applies until automatic switching (see page 280)

US Equity Research

(named "Pioneer US Equity Research" until 14 March 2024)

Objective and Investment Policy

Objective

Seeks to increase the value of your investment (mainly through capital growth), and outperform the benchmark, over the recommended holding period, while achieving an ESG score greater than that of the benchmark.

Benchmark

S&P 500 Index. Used for determining financial and ESG outperformance, and for risk monitoring.

Portfolio holdings

The sub-fund is actively managed. It mainly invests in equities of companies in the United States of America.

Specifically, the sub-fund invests in equities and equity-linked instruments, with at least 51% of net assets in companies that are headquartered, or do most of their business, in the United States of America

The sub-fund may also invest in UCITS/UCIs up to 10% of net assets.

The sub-fund may or may not hedge currency risk at the portfolio level, at the discretion of the investment manager.

Derivatives and techniques

The sub-fund uses derivatives to reduce various risks (hedging), manage the portfolio more efficiently, and gain exposure (long or short) to various assets, markets or other investment opportunities.

The sub-fund does not intend to use securities financing transactions nor total return swaps (see "More about Derivatives and Techniques" section).

Base currency EUR.

Management Process

Strategy

In actively managing the sub-fund, the investment manager uses quantitative research and fundamental analysis to identify equities with superior long-term growth prospects (bottom-up approach).

The sub-fund is mainly exposed to the issuers of the benchmark, however, the management of the sub-fund is discretionary, and will invest in issuers not included in the benchmark. The sub-fund monitors risk exposure in relation to the benchmark however the extent of deviation from the benchmark is expected to be material.

Sustainability approach

In seeking to outperform the benchmark for environmental, social or governance (ESG) characteristics, the investment manager integrates sustainability risks and opportunities in the investment process. This includes favouring issuers with comparatively higher ESG scores and limiting or prohibiting exposure to issuers with certain controversial behaviors or products.

The sub-fund promotes ESG characteristics pursuant to Article 8 of the Disclosure Regulation.

For more information, see the "Sustainable Investing–Taxonomy Regulation" section and the sub-fund's ESG/sustainability annex.

Investment Manager Amundi Asset Management US, Inc.

Main Risks

See "Risk Descriptions" for more information.

- Concentration
- Counterparty
- Currency
- Default
- Derivatives
- Equity Hedging

- Investment fund
- Liquidity
- Management
- Market
- Operational
- Sustainable Investment

See "Investing in the Sub-Funds" for more information.

Recommended for retail investors

- With a basic knowledge of investing in funds and no or limited experience of investing in the Sub-Fund or similar funds.
- Who understand the risk of losing some or all of the capital invested
- Seeking to increase the value of their investment over the recommended holding period.
- Qualifies as an equity Sub-Fund for German tax purposes.

Recommended holding period 5 years.

Timing of transactions Requests received and accepted by 14:00 CET on a Business Day will ordinarily be processed at the NAV for that Valuation Day (D). Settlement occurs not later than D+3

Switching in/out Permitted (Group A)

Main Share Classes and Fees

| Class | Entry charge (Max) | Annual Distribution Fee | CDSC (Max) | Exit charge (Max) | Management Fee (Max) | Performance Fee (Max) | Administration Fee (Max) | Share Class | Management Fee (Max) |
|-------|--------------------|-------------------------------|---------------|----------------------|-------------------------|--------------------------|-----------------------------|----------------|-------------------------|
| A | 4.50% | None | None | None | 1.50% | 20.00% | 0.23% | A2 | 1.65% |
| В | None | 1.00%5 | 4.00%1 | None | 1.25% | None | 0.23% | | |
| С | None | 1.00%5 | $1.00\%^{2}$ | None | 1.25% | None | 0.23% | | |
| Е | 4.00% | None | None | None | 1.25% | 20.00% | 0.23% | E2 | 1.50% |
| F | None | None | None | None | 2.15% | 20.00% | 0.23% | F2 | 2.40% |
| G | 3.00% | 0.40% | None | None | 1.35% | 20.00% | 0.23% | G2 | 1.60% |
| I | None | None | None | None | 0.55% | 20.00% | 0.15% | I2 | 0.65% |
| J | None | None | None | None | 0.55% | 20.00% | 0.10% | J2 | 0.65% |
| M | None | None | None | None | 0.65% | 20.00% | 0.15% | M2 | 0.70% |
| P | None | None | None | None | 0.80% | 20.00% | 0.23% | P2 | 0.95% |
| R | None | None | None | None | 0.70% | 20.00% | 0.23% | R2 | 0.90% |
| T | None | 1.00%5 | $2.00\%^{3}$ | None | 1.25% | None | 0.23% | | |
| U | None | 1.00%5 | 3.00%4 | None | 1.25% | None | 0.23% | | |

Share Classes A2, E2, F2, G2, I2, J2, M2, P2 and R2 Share Classes carry no performance fee and all charges other than management and performance fees remain as shown for the corresponding A, E, F, G, I, J, M, P and R Share Class.

Performance fee

Performance fee benchmark S&P 500 Index.

Performance fee mechanism: ESMA compliant Performance Fee Mechanism. The Anniversary Date is 30 June. Exceptionally, the very first performance observation period will start on 1 February 2022 and may not end before 30 June 2023.

¹Decreases yearly, reaching zero 4 years after investment. ²Zero after 1 year of investment. ³Decreases yearly, reaching zero 2 years after investment.

⁴Decreases yearly, reaching zero 3 years after investment. ⁵Applies until automatic switching (see page 280)

US Equity Research Value

(named "Pioneer US Equity Research Value" until 14 March 2024)

Objective and Investment Policy

Objective

Seeks to increase the value of your investment (mainly through capital growth), and outperform the benchmark, over the recommended holding period, while achieving an ESG score greater than that of the benchmark.

Benchmark

Russell 1000 Value Index. Used for determining financial and ESG outperformance, and for risk monitoring.

Portfolio holdings

The sub-fund is actively managed. It mainly invests in equities of companies in the United States of America.

Specifically, the sub-fund invests in equities and equity-linked instruments, with at least 51% of net assets in companies that are headquartered, or do most of their business, in the United States of America.

The sub-fund may also invest in UCITS/UCIs up to 10% of net assets.

The sub-fund may or may not hedge currency risk at the portfolio level, at the discretion of the investment manager.

Derivatives and techniques

The sub-fund uses derivatives to reduce various risks (hedging), manage the portfolio more efficiently, and gain exposure (long or short) to various assets, markets or other investment opportunities.

The sub-fund does not intend to use securities financing transactions nor total return swaps (see "More about Derivatives and Techniques" section).

Base currency EUR.

Management Process

Strategy

In actively managing the sub-fund, the investment manager uses a quantitative research and fundamental analysis to identify companies that appear to be undervalued relative to their potential (bottom-up approach).

The sub-fund is mainly exposed to the issuers of the benchmark, however, the management of the sub-fund is discretionary, and will invest in issuers not included in the benchmark. The sub-fund monitors risk exposure in relation to the benchmark however the extent of deviation from the benchmark is expected to be significant.

Sustainability approach

In seeking to outperform the benchmark for environmental, social or governance (ESG) characteristics, the investment manager integrates sustainability risks and opportunities in the investment process. This includes favouring issuers with comparatively higher ESG scores and limiting or prohibiting exposure to issuers with certain controversial behaviors or products.

The sub-fund promotes ESG characteristics pursuant to Article 8 of the Disclosure Regulation.

For more information, see the "Sustainable Investing–Taxonomy Regulation" section and the sub-fund's ESG/sustainability annex.

Investment Manager Amundi Asset Management US, Inc.

Main Risks

See "Risk Descriptions" for more information.

- Concentration
- Counterparty
- Currency
- Default
- Derivatives
- EquityHedging

- Investment fund
- Liquidity
- Management
- Market
- Operational
- Sustainable Investment

See "Investing in the Sub-Funds" for more information.

Recommended for retail investors

- With a basic knowledge of investing in funds and no or limited experience of investing in the Sub-Fund or similar funds.
- Who understand the risk of losing some or all of the capital invested.
- Seeking to increase the value of their investment over the recommended holding period.
- Qualifies as an equity Sub-Fund for German tax purposes.

Recommended holding period 5 years.

Timing of transactions Requests received and accepted by 14:00 CET on a Business Day will ordinarily be processed at the NAV for that Valuation Day (D). Settlement occurs not later than D+3

Switching in/out Permitted (Group A).

Main Share Classes and Fees

| Class | Entry charge (Max) | Annual Distribution Fee | CDSC (Max) | Exit charge (Max) | Management Fee (Max) | Performance Fee (Max) | Administration Fee (Max) | Share Class | Management Fee (Max) |
|-------|-----------------------|-------------------------------|---------------|----------------------|-------------------------|--------------------------|-----------------------------|----------------|-------------------------|
| A | 4.50% | None | None | None | 1.50% | 20.00% | 0.23% | A2 | 1.65% |
| В | None | $1.00\%^{5}$ | $4.00\%^{1}$ | None | 1.50% | None | 0.23% | | |
| C | None | $1.00\%^{5}$ | $1.00\%^{2}$ | None | 1.50% | None | 0.23% | | |
| E | 4.00% | None | None | None | 1.25% | 20.00% | 0.23% | E2 | 1.50% |
| F | None | None | None | None | 2.15% | 20.00% | 0.23% | F2 | 2.40% |
| G | 3.00% | 0.40% | None | None | 1.35% | 20.00% | 0.23% | G2 | 1.60% |
| I | None | None | None | None | 0.60% | 20.00% | 0.15% | I2 | 0.70% |
| J | None | None | None | None | 0.60% | 20.00% | 0.10% | J2 | 0.70% |
| M | None | None | None | None | 0.65% | 20.00% | 0.15% | M2 | 0.70% |
| P | None | None | None | None | 0.80% | 20.00% | 0.23% | P2 | 0.95% |
| R | None | None | None | None | 0.70% | 20.00% | 0.23% | R2 | 0.90% |
| T | None | 1.00%5 | $2.00\%^{3}$ | None | 1.50% | None | 0.23% | | |
| U | None | $1.00\%^{5}$ | $3.00\%^{4}$ | None | 1.50% | None | 0.23% | | |

Share Classes A2, E2, F2, G2, I2, J2, M2, P2 and R2 Share Classes carry no performance fee and all charges other than management and performance fees remain as shown for the corresponding A, E, F, G, I, J, M, P and R Share Class.

Performance fee

Performance fee benchmark Russell 1000 Value Index.

Performance fee mechanism: ESMA compliant Performance Fee Mechanism. The Anniversary Date is 30 June. Exceptionally, the very first performance observation period will start on 1 February 2022 and may not end before 30 June 2023.

¹Decreases yearly, reaching zero 4 years after investment. ²Zero after 1 year of investment. ³Decreases yearly, reaching zero 2 years after investment.

⁴Decreases yearly, reaching zero 3 years after investment. ⁵Applies until automatic switching (see page 280)

Polen Capital Global Growth

Objective and Investment Policy

Objective

To achieve long-term capital growth.

Investments

The Sub-Fund is a financial product that promotes ESG characteristics pursuant to Article 8 of the Disclosure Regulation.

The Sub-Fund invests mainly in equities of large capitalisation companies around the world.

Specifically, the Sub-Fund invests at least 51% of net assets in equities of companies that have a wide range of market capitalisation of at least USD 10 billion.

The Sub-Fund may invest up to 35% of its net assets in equities of companies domicilied in emerging markets. There are no currency constraints on these investments.

While complying with the above policies, the Sub-Fund may also invest in other equities, equity-linked instruments, convertible bonds, bonds, money market instruments and deposits, and may invest up to 10% of net assets in UCITS/UCIs.

Benchmark

The Sub-Fund is actively managed and uses the MSCI World All Countries (ACWI) (Net dividend) Index (the "Benchmark") a posteriori as an indicator for assessing the Sub-Fund's performance and, as regards the performance fee, as a Benchmark used for the relevant share classes, for calculating the performance fees. There are no constraints relative to any such Benchmark restraining portfolio constructionThe Benchmark is a broad market index, which does not assess or include its constituents according to environment characteristics and therefore is not aligned with the environmental characteristics promoted by the Sub-Fund.

Derivatives

The Sub-Fund may use derivatives for hedging.

Base currency USD.

Management Process

The investment team selects equities based on a disciplined approach to valuation (bottom-up), constructing a concentrated portfolio that consists of those securities about which the investment team has conviction.

Further, the Sub-Fund seeks to achieve an ESG score of its portfolio greater than that of the Benchmark.

For more information, see the "Sustainable Investing–Taxonomy Regulation" section and the sub-fund's ESG/sustainability annex.

Investment Manager Polen Capital Management LLC

Techniques and instruments

Please refer to the section More about Derivatives and Techniques for information regarding the maximum and expected proportions of the Sub-Fund's assets that may be subject to securities financing transactions and total return swaps.

Main Risks

See "Risk Descriptions" for more information.

- Concentration
- Counterparty
- Currency
- Default
- Derivatives
- Emerging Market
- Equity

- Hedging
- Investment fund
- Liquidity
- Management
- Market
- Operational
- Sustainable Investment

See "Investing in the Sub-Funds" for more information.

Recommended for retail investors

- With a basic knowledge of investing in funds and no or limited experience of investing in the Sub-Fund or similar funds.
- Who understand the risk of losing some or all of the capital invested.
- Seeking to increase the value of their investment over the recommended holding period.
- Qualifies as an equity Sub-Fund for German tax purposes.

Recommended holding period 5 years.

Timing of transactions Requests received and accepted by 14:00 CET on a Business Day will ordinarily be processed at the NAV for that Valuation Day (D). Settlement occurs not later than D+3

Switching in/out Permitted (Group A).

Main Share Classes and Fees

| Class | Entry charge (Max) | Annual Distribution Fee | CDSC (Max) | Exit charge (Max) | Management Fee (Max) | Performance Fee (Max) | Administration Fee (Max) | Share Class | Management Fee (Max) |
|-------|-----------------------|-------------------------------|---------------|-------------------------|-------------------------|--------------------------|-----------------------------|----------------|-------------------------|
| A | 4.50% | None | None | None | 1.60% | 20.00% | 0.25% | A2 | 1.80% |
| В | None | 1.00%5 | $4.00\%^{1}$ | None | 1.80% | None | 0.25% | | |
| С | None | $1.00\%^{5}$ | $1.00\%^{2}$ | None | 1.80% | None | 0.25% | | |
| Е | 4.00% | None | None | None | 1.25% | 20.00% | 0.25% | E2 | 1.50% |
| F | None | None | None | None | 2.35% | 20.00% | 0.25% | F2 | 2.60% |
| G | 3.00% | 0.40% | None | None | 1.50% | 20.00% | 0.25% | G2 | 1.75% |
| I | None | None | None | None | 0.75% | 20.00% | 0.15% | I2 | 0.85% |
| J | None | None | None | None | 0.75% | 20.00% | 0.11% | J2 | |
| M | None | None | None | None | 0.65% | 20.00% | 0.15% | M2 | 0.70% |
| P | None | None | None | None | 0.90% | 20.00% | 0.25% | P2 | 1.05% |
| R | None | None | None | None | 0.80% | 20.00% | 0.25% | R2 | 0.95% |
| T | None | $1.00\%^{5}$ | $2.00\%^{3}$ | None | 1.80% | None | 0.25% | | |
| U | None | 1.00%5 | 3.00%4 | None | 1.80% | None | 0.25% | | |

Share Classes A2, E2, F2, G2, I2, J2, M2, P2 and R2 Share Classes carry no performance fee and all charges other than management and performance fees remain as shown for the corresponding A, E, F, G, I, J, M, P and R Share Class.

Performance fe

Performance fee benchmark: MSCI World All Countries (ACWI) (Net dividend) Index.

Performance fee mechanism: ESMA compliant Performance Fee Mechanism. The Anniversary Date is 30 June. Exceptionally, the very first performance observation period will start on 1 February 2022 and may not end before 30 June 2023.

Decreases yearly, reaching zero 4 years after investment. ²Zero after 1 year of investment. ³Decreases yearly, reaching zero 2 years after investment.

⁴Decreases yearly, reaching zero 3 years after investment. ⁵Applies until automatic switching (see page 280)

Net Zero Ambition Top European Players

Objective and Investment Policy

Objective

Seeks to increase the value of your investment over the recommended holding period, while aiming to contribute reducing the carbon footprint of the portfolio.

Investments

The Sub-Fund is a financial product that promotes ESG characteristics pursuant to Article 8 of the Disclosure Regulation.

The Sub-Fund invests at least 67% of its net assets in equities of medium and large cap companies that are based or do most of their business in Europe and which are aligned with the Sub-Fund's investment objective of having a reduced carbon footprint.

The Sub-Fund's investible universe is predominantly listed European equities, and while it may invest in any area of the economy, at any given time its holdings may be focused on a relatively small number of companies with the portfolio constructed in such a way to have a carbon intensity which is aligned with the MSCI Europe Climate Paris Aligned Index1 (EUR).

Whilst the investment manager aims to invest in ESG Rated securities not all investments of the Sub-Fund will have an ESG rating and in any event such investments will not be more than 10% of the Sub-Fund.

While complying with the above policies, the Sub-Fund may also invest in other equities, money market instruments, deposits (for treasury purposes and in case of unfavourable market conditions) and up to 10% of its assets in other UCIs and UCITS.

Benchmark

The Sub-Fund is actively managed by reference to and seeks to outperform (after applicable fees) the MSCI Europe Index (the "Benchmark") over the recommended holding period. The Sub-Fund is mainly exposed to the issuers of the Benchmark, however, the management of the Sub-Fund is discretionary, and will invest in issuers not included in the Benchmark. The Sub-Fund monitors risk exposure in relation to the Benchmark however the extent of deviation from the Benchmark is expected to be material.

The MSCI Europe Climate Paris Aligned Index is a broad market index, which assesses and includes its constituents according to environment characteristics and therefore is aligned with the environmental characteristics (i.e. reduced carbon footprint) promoted by the Sub-Fund

Derivatives

The Sub-Fund makes use of derivatives to reduce various risks, for efficient portfolio management and as a way to gain exposure (long or short) to various assets, markets or other investment opportunities (including derivatives which focus on equities).

Base currency EUR.

Management Process

The investment manager uses fundamental analysis of individual issuers to identify equities with superior long-term prospects. as well as their ESG, in particular carbon intensity characteristics.

The investment objective is attained by aligning the carbon footprint reduction objectives of the Sub-Fund with the MSCI Europe Climate Paris Aligned Index (EUR). The portfolio carbon footprint intensity is calculated as an asset weighted portfolio average and compared to the asset weighted carbon footprint intensity of the MSCI Europe Climate Paris Aligned Index (EUR).

As a result, equities with relatively low environmental footprints have a higher probability of being selected in the portfolio compared to stocks with relatively high environmental footprints.

In addition, the Sub-Fund excludes companies on the basis of controversial behavior and (or) controversial products in accordance with the Responsible Investment Policy.

Further, the Sub-Fund seeks to achieve an ESG score of its portfolio greater than that of the investment universe (listed European equities)

When analysing ESG score against the investment universe, the Sub-Fund is compared with the ESG score of its investment universe after 20% of the lowest ESG rated securities have been excluded from the investment universe.

For more information, see the "Sustainable Investing-Taxonomy Regulation" section and the sub-fund's ESG/sustainability annex

Investment Manager Amundi Ireland Limited.

Techniques and instruments

Please refer to the section More about Derivatives and Techniques for information regarding the maximum and expected proportions of the Sub-Fund's assets that may be subject to securities financing transactions and total return swaps.

¹ The carbon intensity of the portfolio and benchmark are calculated using data provided by one or more external data providers

Main Risks

See "Risk Descriptions" for more information.

- Concentration
- Investment fund
- Counterparty
- Liquidity
- Currency
- Management
- Default
- Market
- Derivatives
- Operational
- EquityHedging
- Sustainable Investment
- Use of techniques and
 - instruments

Risk management method Commitment

Planning Your Investment

See "Investing in the Sub-Funds" for more information.

Recommended for retail investors

- With a basic knowledge of investing in funds and no or limited experience of investing in the Sub-Fund or similar funds.
- Who understand the risk of losing some or all of the capital invested.
- Seeking to increase the value of their investment over the recommended holding period.
- Qualifies as an equity Sub-Fund for German tax purposes.

Recommended holding period 5 years.

Timing of transactions Requests received and accepted by 14:00 CET on a Business Day will ordinarily be processed at the NAV for that Valuation Day (D). Settlement occurs not later than D+3

Switching in/out Permitted (Group A)

Main Share Classes and Fees

| Class | Entry charge (Max) | Annual Distribution Fee | CDSC (Max) | Exit charge (Max) | Management Fee (Max) | Performance Fee (Max) | Administration Fee (Max) | Share Class | Management Fee (Max) |
|-------|-----------------------|-------------------------------|---------------|----------------------|-------------------------|--------------------------|-----------------------------|----------------|-------------------------|
| A | 4.50% | None | None | None | 1.50% | 20.00% | 0.23% | A2 | 1.65% |
| В | None | 1.00%5 | $4.00\%^{1}$ | None | 1.50% | None | 0.23% | | |
| С | None | $1.00\%^{5}$ | $1.00\%^{2}$ | None | 1.50% | None | 0.23% | | |
| Е | 4.00% | None | None | None | 1.25% | 20.00% | 0.23% | E2 | 1.50% |
| F | None | None | None | None | 2.15% | 20.00% | 0.23% | F2 | 2.40% |
| G | 3.00% | 0.40% | None | None | 1.35% | 20.00% | 0.23% | G2 | 1.60% |
| I | None | None | None | None | 0.60% | 20.00% | 0.15% | I2 | 0.70% |
| J | None | None | None | None | 0.60% | 20.00% | 0.10% | J2 | 0.70% |
| M | None | None | None | None | 0.65% | 20.00% | 0.15% | M2 | 0.70% |
| P | None | None | None | None | 0.80% | 20.00% | 0.23% | P2 | 0.95% |
| R | None | None | None | None | 0.70% | 20.00% | 0.23% | R2 | 0.90% |
| T | None | $1.00\%^{5}$ | $2.00\%^{3}$ | None | 1.50% | None | 0.23% | | |
| U | None | 1.00%5 | 3.00%4 | None | 1.50% | None | 0.23% | | |

Share Classes A2, E2, F2, G2, I2, J2, M2, P2 and R2 Share Classes carry no performance fee and all charges other than management and performance fees remain as shown for the corresponding A, E, F, G, I, J, M, P and R Share Class.

Performance fee

Performance fee benchmark MSCI Europe Index.

Performance fee mechanism: ESMA compliant Performance Fee Mechanism. The Anniversary Date is 30 June. Exceptionally, the very first performance observation period will start on 1 February 2022 and may not end before 30 June 2023.

¹Decreases yearly, reaching zero 4 years after investment. ²Zero after 1 year of investment. ³Decreases yearly, reaching zero 2 years after investment.

⁴Decreases yearly, reaching zero 3 years after investment. ⁵Applies until automatic switching (see page 280)

US Pioneer Fund

Objective and Investment Policy

Objective

Seeks to increase the value of your investment (mainly through capital growth), and outperform the benchmark, over the recommended holding period, while achieving an ESG score greater than that of the benchmark.

Benchmark

S&P 500 Index. Used for determining financial and ESG outperformance, and for risk monitoring.

Portfolio holdings

The sub-fund is actively managed. It mainly invests in equities of companies in the United States of America.

Specifically, the sub-fund invests in equities and equity-linked instruments, with at least 67% of net assets in companies that are headquartered, or do most of their business, in the United States of America

The sub-fund may also invest up to 10% of net assets in UCITS/UCIs.

The sub-fund may or may not hedge currency risk at the portfolio level, at the discretion of the investment manager.

Derivatives and techniques

The sub-fund uses derivatives to reduce various risks (hedging), manage the portfolio more efficiently, and gain exposure (long or short) to various assets, markets or other investment opportunities.

The sub-fund does not intend to use securities financing transactions nor total return swaps (see "More about Derivatives and Techniques" section).

Base currency EUR

Management Process

Strategy

In actively managing the sub-fund, the investment manager uses fundamental analysis to identify companies that appear to be undervalued relative to their potential (bottom-up approach).

The sub-fund is mainly exposed to the issuers of the benchmark, however, the management of the sub-fund is discretionary, and will invest in issuers not included in the benchmark. The sub-fund monitors risk exposure in relation to the benchmark however the extent of deviation from the benchmark is expected to be material.

Sustainability approach

In seeking to outperform the benchmark for environmental, social or governance (ESG) characteristics, the investment manager integrates sustainability risks and opportunities in the investment process. This includes favouring issuers with comparatively higher ESG scores and limiting or prohibiting exposure to issuers with certain controversial behaviors or products.

The sub-fund promotes ESG characteristics pursuant to Article 8 of the Disclosure Regulation.

For more information, see the "Sustainable Investing–Taxonomy Regulation" section and the sub-fund's ESG/sustainability annex

Investment Manager Amundi Asset Management US, Inc.

Main Risks

See "Risk Descriptions" for more information.

- Concentration
- Counterparty
- Currency
- Default
- Derivatives
- EquityHedging

- Investment fund
- Liquidity
- Management
- Market
- Operational
- Sustainable Investment

See "Investing in the Sub-Funds" for more information.

Recommended for retail investors

- With a basic knowledge of investing in funds and no or limited experience of investing in the Sub-Fund or similar funds.
- Who understand the risk of losing some or all of the capital invested.
- Seeking to increase the value of their investment over the recommended holding period.
- Qualifies as an equity Sub-Fund for German tax purposes

Recommended holding period 5 years.

Timing of transactions Requests received and accepted by 14:00 CET on a Business Day will ordinarily be processed at the NAV for that Valuation Day (D). Settlement occurs not later than D+3.

Switching in/out Permitted (Group A)

Main Share Classes and Fees

| Class | Entry charge (Max) | Annual Distribution Fee | CDSC (Max) | Exit charge (Max) | Management Fee (Max) | Performance Fee (Max) | Administration Fee (Max) | Share Class | Management Fee (Max) |
|-------|-----------------------|-------------------------------|---------------|----------------------|-------------------------|--------------------------|-----------------------------|----------------|-------------------------|
| A | 4.50% | 0.25% | None | None | 1.25% | 20.00% | 0.23% | A2 | 1.40% |
| В | None | $1.00\%^{5}$ | $4.00\%^{1}$ | None | 1.25% | None | 0.23% | | |
| С | None | 1.00%5 | $1.00\%^{2}$ | None | 1.25% | None | 0.23% | | |
| Е | 4.00% | None | None | None | 1.25% | 20.00% | 0.23% | E2 | 1.50% |
| F | None | None | None | None | 2.15% | 20.00% | 0.23% | F2 | 2.40% |
| G | 3.00% | 0.40% | None | None | 1.35% | 20.00% | 0.23% | G2 | 1.60% |
| I | None | None | None | None | 0.60% | 20.00% | 0.15% | I2 | 0.70% |
| J | None | None | None | None | 0.60% | 20.00% | 0.10% | J2 | 0.70% |
| M | None | None | None | None | 0.65% | 20.00% | 0.15% | M2 | 0.70% |
| P | None | None | None | None | 0.80% | 20.00% | 0.23% | P2 | 0.95% |
| R | None | None | None | None | 0.70% | 20.00% | 0.23% | R2 | 0.90% |
| T | None | $1.00\%^{5}$ | $2.00\%^{3}$ | None | 1.25% | None | 0.23% | | |
| U | None | 1.00%5 | $3.00\%^{4}$ | None | 1.25% | None | 0.23% | | |

Share Classes A2, E2, F2, G2, I2, J2, M2, P2 and R2 Share Classes carry no performance fee and all charges other than management and performance fees remain as shown for the corresponding A, E, F, G, I, J, M, P and R Share Class.

Performance fee

Performance fee benchmark S&P 500 Index.

Performance fee mechanism: ESMA compliant Performance Fee Mechanism applies. The Anniversary Date is 30 June. Exceptionally, the very first performance observation period will start on 1 February 2022 and may not end before 30 June 2023.

Decreases yearly, reaching zero 4 years after investment. ²Zero after 1 year of investment. ³Decreases yearly, reaching zero 2 years after investment.

⁴Decreases yearly, reaching zero 3 years after investment. ⁵Applies until automatic switching (see page 280)

ABC-CA China New Energy

Objective and Investment Policy

Objective

Seeks to increase the value of your investment, and outperform the benchmark, over the recommended holding period, while achieving a greater ESG score than the benchmark

Benchmark

MSCI China A Onshore NR USD Index, an index that does not take into account environmental, social or governance (ESG) factors. Used for determining financial and ESG outperformance.

Portfolio holdings

The Sub-Fund invests mainly in equities of Chinese companies that are involved in the new energy and technologies value chain.

Specifically, the sub-fund invests at least 85% of net assets in equities and equity-linked instruments of companies that are located or do most of their business in the People's Republic of China, including at least 51% of the net assets in companies where most of their activities are related to clean energy production including renewables, infrastructure which enables the distribution of clean energy, technologies that reduce energy consumption and companies which finance or facilitates energy transition and new technologies in the field.

The sub-fund will invest and have direct access to China A Shares via the QFI license system and Stock Connect with an exposure up to 100% of the net assets.

Other investments The sub-fund may also invest in, or be exposed to, other types of equities and equity-linked instruments and may invest in the following up the stated percentage of net assets:

- convertible bonds: 10%
- bonds: 5%
- UCITS and UCIs: 10%

The sub-fund may hold up to 20% of net assets in money market instruments and deposits for treasury management and for the purpose of coping with unusual market conditions.

Derivatives and techniques

The sub-fund intends to use derivatives to reduce various risks (hedging) and costs, and to gain long or short exposure to various assets, markets or other investment opportunities.

The sub-fund intends to use securities financing transactions (see "More about Derivatives and Techniques" section).

Base currency USD.

Management Process

Strategy:

In actively managing the sub-fund, the investment manager seeks to construct a high conviction selection of stocks following a fundamental analysis performed on investment opportunities identified through the combination of a top down analysis using macro economy policy, technology and valuation factors to determine sectors allocations and a bottom up approach based on idiosyncratic characteristics, valuation metrics and prices.

The investment manager is not constrained by the benchmark for the construction of the portfolio and makes its own investment decisions, meaning the performance of the sub-fund may be different from that of the benchmark.

Sustainability approach:

In seeking to outperform the benchmark for ESG characteristics, the investment manager considers sustainability risks and opportunities integral to the investment process. It favours companies with higher ESG scores and excludes issuers based on their controversial behavior or products.

SFDR product category: Article 8.

For more information, see "Sustainable Investing—Taxonomy Regulation" section and sustainability annex.

Investment Manager Amundi Hong Kong Ltd.

Investment Advisor ABC-CA Fund Management Co., Ltd.

Main Risks

See "Risk Descriptions" for more information.

- Collateral management
- Concentration
- Counterparty
- Country risk China
- Currency
- Default
- Derivatives
- Emerging markets
- Equity
- HedgingLiquidity
- Management
- Market
- Operational
- Sustainable Investment
- Use of techniques and instruments

Risk management method - Commitment

Planning Your Investment

See "Investing in the Sub-Funds" for more information.

Recommended for retail investors

- With a basic knowledge of investing in funds and no or limited experience of investing in the Sub-Fund or similar funds.
- Who understands the risk of losing some or all of the capital
- Seeking to increase the value of their investment over the recommended holding period.
- · Qualifies as an equity Sub-Fund for German tax purposes.

Timing of transactions Requests received and accepted by 14:00 CET on a Business Day will ordinarily be processed at the NAV of the following Valuation Day (D+1). Settlement occurs not later than D+3

Switching in/out Permitted (Group A).

Recommended holding period 5 years.

Main Share Classes and Fees

| Class | Entry charge (Max) | Annual Distribution Fee | CDSC (Max) | Exit charge (Max) | Management Fee (Max) | Performance Fee (Max) | Administration Fee (Max) | Share Class | Management Fee (Max) |
|-------|--------------------|-------------------------------|---------------|-------------------------|-------------------------|--------------------------|-----------------------------|----------------|-------------------------|
| A | 4.50% | None | None | None | 1.50% | 20.00% | 0.33% | A2 | 1.70% |
| В | None | $1.00\%^{5}$ | $4.00\%^{1}$ | None | 1.50% | None | 0.33% | | |
| С | None | 1.00%5 | $1.00\%^{2}$ | None | 1.70% | None | 0.33% | | |
| Е | 4.00% | None | None | None | 1.30% | 20.00% | 0.33% | E2 | 1.50% |
| F | None | None | None | None | 2.40% | 20.00% | 0.33% | F2 | 2.60% |
| G | 3.00% | 0.40% | None | None | 1.40% | 20.00% | 0.33% | G2 | 1.60% |
| I | None | None | None | None | 0.70% | 20.00% | 0.20% | I2 | 0.80% |
| J | None | None | None | None | 0.70% | 20.00% | 0.14% | J2 | 0.80% |
| M | None | None | None | None | 0.75% | 20.00% | 0.20% | M2 | 0.80% |
| P | None | None | None | None | 0.85% | 20.00% | 0.33% | P2 | 0.95% |
| R | None | None | None | None | 0.75% | 20.00% | 0.33% | R2 | 0.90% |
| T | None | 1.00%5 | $2.00\%^{3}$ | None | 1.70% | None | 0.33% | | |
| U | None | 1.00%5 | $3.00\%^{4}$ | None | 1.70% | None | 0.33% | | |

Share Classes A2, E2, F2, G2, I2, J2, M2, P2 and R2 Share Classes carry no performance fee and all charges other than management and performance fees remain as shown for the corresponding A, E, F, G, I, J, M, P and R Share Class.

¹Decreases yearly, reaching zero 4 years after investment. ²Zero after 1 year of investment. ³Decreases yearly, reaching zero 2 years after investment. ⁴Decreases yearly, reaching zero 3 years after investment. ⁵Applies until automatic switching (see page 280)

Performance fee

Performance fee benchmark MSCI China A Onshore NR USD Index.

Performance fee measurement period: ESMA Performance Fee Mechanism.

The very first performance observation period will start from the launch of the Sub-Fund and ends, upon completion of a full 12-months period, on the earliest between 30 June or 31 December (the Anniversary Date as further indicated in the relevant KID).

Asia Equity Focus (named "Asia Equity Concentrated" until 14 March 2024)

Objective and Investment Policy

Objective

To achieve long-term capital growth.

Investments

The Sub-Fund is a financial product that promotes ESG characteristics pursuant to Article 8 of the Disclosure Regulation.

The Sub-Fund invests mainly in Asian equities (excluding Japan). Specifically, the Sub-Fund invests at least 67% of assets in equities and equity-linked instruments of companies that are headquartered, or do substantial business, in Asia (excluding Japan and including China). Investments in Chinese equities can be made either through authorised markets in Hong Kong or through the Stock Connect. The Sub-Fund may invest up to 10% of net assets in China A shares and B shares (combined). The Sub-Fund may invest in China via the QFI licence system.

There are no currency constraints on these investments.

While complying with the above policies, the Sub-Fund may also invest in other equities, equity-linked instruments, convertible bonds, bonds, money market instruments and deposits, and may invest up to 10% of net assets in UCITS/UCIs.

Benchmark

The Sub-Fund is actively managed by reference to and seeks to outperform (after applicable fees) the MSCI AC Asia ex Japan Index (the "Benchmark") over the recommended holding period. The Sub-Fund is mainly exposed to the issuers of the Benchmark, however, the management of the Sub-Fund is discretionary, and will invest in issuers not included in the Benchmark. The Sub-Fund monitors risk exposure in relation to the Benchmark however the extent of deviation from the Benchmark is expected to be material. The Sub-Fund will hold a more concentrated portfolio than the Benchmark. The level of correlation with the Benchmark may limit the extent to which the performance of the portfolio deviates from the Benchmark. The Benchmark is a broad market index, which does not assess or include its constituents according to environment characteristics and therefore is not aligned with the environmental characteristics promoted by the Sub-Fund.

Derivatives

The Sub-Fund may use derivatives for hedging and efficient portfolio management.

Base currency USD.

Management Process

The investment team actively manages the Sub-Fund's concentrated portfolio by combining top-down and bottom-up strategies: geographical allocation and equity selection based on growth potential and valuation.

Further, the Sub-Fund seeks to achieve an ESG score of its portfolio greater than that of the Benchmark.

For more information, see the "Sustainable Investing–Taxonomy Regulation" section and the sub-fund's ESG/sustainability annex.

Investment Manager Amundi (UK) Limited.

Techniques and instruments

Please refer to the section More about Derivatives and Techniques for information regarding the maximum and expected proportions of the Sub-Fund's assets that may be subject to securities financing transactions and total return swaps.

Main Risks

See "Risk Descriptions" for more information.

- Concentration
- Counterparty
- Country risk China
- Currency
- Default
- Derivatives
- Emerging markets
- Equity

- Hedging
- Investment fund
- Liquidity
- Management
- Market
- Operational
- Sustainable Investment
- Use of techniques and instruments

See "Investing in the Sub-Funds" for more information.

Recommended for retail investors

- With a basic knowledge of investing in funds and no or limited experience of investing in the Sub-Fund or similar funds.
- Who understand the risk of losing some or all of the capital invested.
- Seeking to increase the value of their investment over the recommended holding period.
- Qualifies as an equity Sub-Fund for German tax purposes.

Recommended holding period 5 years.

Timing of transactions Requests received and accepted by 14:00 CET on a Business Day will ordinarily be processed at the NAV of the following Valuation Day (D+1). Settlement occurs not later than D+3

Switching in/out Permitted (Group A).

Main Share Classes and Fees

| Class | Entry charge (Max) | Annual Distribution Fee | CDSC (Max) | Exit charge (Max) | Management Fee (Max) | Performance Fee (Max) | Administration Fee (Max) | Share Class | Management Fee (Max) |
|-------|-----------------------|-------------------------------|---------------|-------------------|-------------------------|--------------------------|-----------------------------|----------------|-------------------------|
| A | 4.50% | None | None | None | 1.70% | 20.00% | 0.33% | A2 | 1.90% |
| В | None | 1.00%5 | $4.00\%^{1}$ | None | 1.85% | None | 0.33% | | |
| С | None | 1.00%5 | $1.00\%^{2}$ | None | 1.85% | None | 0.33% | | |
| Е | 4.00% | None | None | None | 1.25% | 20.00% | 0.33% | E2 | 1.50% |
| F | None | None | None | None | 2.45% | 20.00% | 0.33% | F2 | 2.70% |
| G | 3.00% | 0.50% | None | None | 1.50% | 20.00% | 0.33% | G2 | 1.75% |
| I | None | None | None | None | 0.80% | 20.00% | 0.20% | I2 | 0.90% |
| J | None | None | None | None | 0.80% | 20.00% | 0.14% | J2 | 0.90% |
| M | None | None | None | None | 0.80% | 20.00% | 0.20% | M2 | 0.85% |
| P | None | None | None | None | 0.85% | 20.00% | 0.33% | P2 | 1.05% |
| R | None | None | None | None | 0.80% | 20.00% | 0.33% | R2 | 0.95% |
| T | None | $1.00\%^{5}$ | $2.00\%^{3}$ | None | 1.85% | None | 0.33% | | |
| U | None | $1.00\%^{5}$ | $3.00\%^{4}$ | None | 1.85% | None | 0.33% | | |

Share Classes A2, E2, F2, G2, I2, J2, M2, P2 and R2 Share Classes carry no performance fee and all charges other than management and performance fees remain as shown for the corresponding A, E, F, G, I, J, M, P and R Share Class.

Performance fee

Performance fee benchmark MSCI AC Asia ex Japan Index.

Performance fee mechanism: ESMA compliant Performance Fee Mechanism. The Anniversary Date is 31 December. Exceptionally, the very first performance observation period started on 1 December 2021 and may not end before 31 December 2022.

Decreases yearly, reaching zero 4 years after investment. ²Zero after 1 year of investment. ³Decreases yearly, reaching zero 2 years after investment.

⁴Decreases yearly, reaching zero 3 years after investment. ⁵Applies until automatic switching (see page 280)

China A Shares

Objective and Investment Policy

Objective

Seeks to increase the value of your investment over the recommended holding period.

Investments

The Sub-Fund is a financial product that promotes ESG characteristics pursuant to Article 8 of the Disclosure Regulation.

The Sub-Fund invests at least 67% of its net assets in equities of companies based in, or that do most of their business in, the People's Republic of China. The Sub-Fund will invest and have direct access to China A Shares via the QFI license system and Stock Connect with an exposure up to 100% of its assets.

While complying with the above policies, the Sub-Fund may also invest in other equities, equity-linked instruments, convertible bonds, deposits, up to 10% of its net assets in money market instruments (for treasury purposes and in case of unfavourable market conditions) and up to 10% of its net assets in other UCIs and UCITS.

Benchmark

The Sub-Fund is actively managed by reference to and seeks to outperform (after applicable fees) the MSCI China A Onshore NR USD Index (the "Benchmark") over the recommended holding period. The Sub-Fund is mainly exposed to the issuers of the Benchmark, however, the management of the Sub-Fund is discretionary, and will invest in issuers not included in the Benchmark. The Sub-Fund monitors risk exposure in relation to the Benchmark and the extent of deviation from the Benchmark is expected to be significant. The portfolio of the Sub-Fund is relatively concentrated compared to the Benchmark and the investment manager seeks to generate excess return through active stock or sector selection and weighting. Market circumstances may limit the extent to which the performance of the portfolio deviates from that of the Benchmark. The Benchmark is a broad market index, which does not assess or include its constituents according to environment characteristics andtherefore is not aligned with the environmental characteristics promoted by the Sub-Fund.

Derivatives

The Sub-Fund makes use of derivatives to reduce various risks, for efficient portfolio management and as a way to gain exposure (long or short) to various assets, markets or other investment opportunities (including derivatives which focus on equities).

Base currency USD.

Management Process

The Sub-Fund seeks to achieve an ESG score of its portfolio greater than that of the Benchmark.

For more information, see the "Sustainable Investing-Taxonomy Regulation" section and the sub-fund's ESG/sustainability annex.

Investment Manager Amundi (UK) Limited.

Techniques and instruments

Please refer to the section More about Derivatives and Techniques for information regarding the maximum and expected proportions of the Sub-Fund's assets that may be subject to securities financing transactions and total return swaps.

Main Risks

See "Risk Descriptions" for more information.

- Concentration
- Counterparty
- Country risk China
- Currency
- Default
- Derivatives
- Emerging markets
- Equity

- Hedging
- Investment fund
- Liquidity
- Management
- Market
- Operational
- Sustainable Investment
- Use of techniques and instruments

See "Investing in the Sub-Funds" for more information.

Recommended for retail investors

- With a basic knowledge of investing in funds and no or limited experience of investing in the Sub-Fund or similar funds.
- Who understand the risk of losing some or all of the capital invested.
- Seeking to increase the value of their investment over the recommended holding period.
- · Qualifies as an equity Sub-Fund for German tax purposes.

Recommended holding period 5 years.

Timing of transactions Requests received and accepted by 14:00 CET on a Business Day will ordinarily be processed at the NAV of the following Valuation Day (D+1). Settlement occurs not later than D+3

Switching in/out Permitted (Group A)

Main Share Classes and Fees

| Class | Entry Charge (Max) | Annual Distribution Fee | CDSC (Max) | Exit Charge (Max) | Management Fee (Max) | Performance Fee (Max) | Administration Fee (Max) | Share Class | Management Fee (Max) |
|-------|--------------------------|-------------------------------|---------------|----------------------|-------------------------|--------------------------|-----------------------------|----------------|-------------------------|
| A | 4.50% | None | None | None | 1.50% | 20.00% | 0.33% | A2 | 1.70% |
| С | None | 1.00% ⁵ | $1.00\%^{2}$ | None | 1.70% | None | 0.33% | | |
| Е | 4.00% | None | None | None | 1.30% | 20.00% | 0.33% | E2 | 1.50% |
| F | None | None | None | None | 2.40% | 20.00% | 0.33% | F2 | 2.60% |
| G | 3.00% | 0.40% | None | None | 1.40% | 20.00% | 0.33% | G2 | 1.60% |
| I | None | None | None | None | 0.70% | 20.00% | 0.20% | I2 | 0.80% |
| J | None | None | None | None | 0.70% | 20.00% | 0.14% | J2 | 0.80% |
| M | None | None | None | None | 0.75% | 20.00% | 0.20% | M2 | 0.80% |
| P | None | None | None | None | 0.85% | 20.00% | 0.33% | P2 | 0.95% |
| R | None | None | None | None | 0.75% | 20.00% | 0.33% | R2 | 0.90% |
| T | None | 1.00%5 | $2.00\%^{3}$ | None | 1.70% | None | 0.33% | | |
| U | None | 1.00%5 | 3.00%4 | None | 1.70% | None | 0.33% | | |

Share Classes A2, E2, F2, G2, I2, J2, M2, P2 and R2 Share Classes carry no performance fee and all charges other than management and performance fees remain as shown for the corresponding A, E, F, G, I, J, M, P and R Share Class

Performance fee

Performance fee benchmark MSCI China A Onshore NR USD Index.

Performance fee mechanism: ESMA Performance Fee Mechanism

The Anniversary Date is 31 December. The very first performance observation period will start on 22 July 2022 and may not end before 31 December 2023. For a complete list of share classes available, go to www.amundi.lu/amundi-funds

Decreases yearly, reaching zero 4 years after investment. ²Zero after 1 year of investment. ³Decreases yearly, reaching zero 2 years after investment.

⁴Decreases yearly, reaching zero 3 years after investment. ⁵Applies until automatic switching (see page 280)

China Equity

Objective and Investment Policy

Objective

Seeks to increase the value of your investment (mainly through capital growth), and outperform the benchmark, over the recommended holding period, while achieving an ESG score greater than that of the benchmark.

Benchmark

MSCI China 10/40 Index. Used for determining financial and ESG outperformance, and for risk monitoring.

Portfolio holdings

The sub-fund is actively managed. It mainly invests in equities of companies in the People's Republic of China.

Specifically, the sub-fund invests in equities and equity-linked instruments, with at least 51% of net assets in companies that are headquartered, or do most of their business, in the People's Republic of China, and that are listed on stock markets there or in Hong Kong. These investments may include China A shares via Stock Connect and QFI license system, with an exposure below 70% of net assets.

The sub-fund may also invest in UCITS/UCIs up to 10% of net assets.

The sub-fund may invest in emerging markets other than China up to 30% of net assets.

The sub-fund may or may not hedge currency risk at the portfolio level, at the discretion of the investment manager.

Derivatives and techniques

The sub-fund uses derivatives to reduce various risks (hedging), manage the portfolio more efficiently, and gain exposure (long or short) to various assets, markets or other investment opportunities.

The sub-fund intends to use securities financing transactions (see "More about Derivatives and Techniques" section).

Base currency EUR

Management Process

Strategy

In actively managing the sub-fund, the investment manager uses market and fundamental analysis to identify companies that appear to have superior long-term growth prospects (top-down and bottom-up approach).

The sub-fund is mainly exposed to the issuers of the benchmark, however, the management of the sub-fund is discretionary, and will invest in issuers not included in the benchmark. The sub-fund monitors risk exposure in relation to the benchmark however the extent of deviation from the benchmark is expected to be material.

Sustainability approach

In seeking to outperform the benchmark for environmental, social or governance (ESG) characteristics, the investment manager integrates sustainability risks and opportunities in the investment process. This includes favouring issuers with comparatively higher ESG scores and limiting or prohibiting exposure to issuers with certain controversial behaviors or products.

The sub-fund promotes ESG characteristics pursuant to Article 8 of the Disclosure Regulation.

For more information, see the "Sustainable Investing-Taxonomy Regulation" section and the sub-fund's ESG/sustainability annex

Investment Manager Amundi (UK) Limited.

Main Risks

See "Risk Descriptions" for more information.

- Concentration
- Counterparty
- Country risk China
- Currency
- Default
- Derivatives
- Emerging markets
- Equity

- Hedging
- Investment fund
- Liquidity
- Management
- Market
- Operational
- Sustainable Investment
- Use of techniques and instruments

See "Investing in the Sub-Funds" for more information.

Recommended for retail investors

- With a basic knowledge of investing in funds and no or limited experience of investing in the Sub-Fund or similar funds.
- Who understand the risk of losing some or all of the capital invested.
- Seeking to increase the value of their investment over the recommended holding period.
- · Qualifies as an equity Sub-Fund for German tax purposes.

Recommended holding period 5 years.

Timing of transactions Requests received and accepted by 14:00 CET on a Business Day will ordinarily be processed at the NAV of the following Valuation Day (D+1). Settlement occurs not later than D+3.

Switching in/out Permitted (Group A)

Main Share Classes and Fees

| Class | Entry charge (Max) | Annual Distribution Fee | CDSC (Max) | Exit charge (Max) | Management Fee (Max) | Performance Fee (Max) | Administration Fee (Max) | Share Class | Management Fee (Max) |
|-------|-----------------------|-------------------------------|---------------|----------------------|-------------------------|--------------------------|-----------------------------|----------------|-------------------------|
| A | 4.50% | None | None | None | 1.80% | 20.00% | 0.33% | A2 | 1.95% |
| В | None | 1.00%5 | $4.00\%^{1}$ | None | 1.50% | None | 0.33% | | |
| С | None | 1.00%5 | $1.00\%^{2}$ | None | 1.50% | None | 0.33% | | |
| E | 4.00% | None | None | None | 1.25% | 20.00% | 0.33% | E2 | 1.50% |
| F | None | None | None | None | 2.45% | 20.00% | 0.33% | F2 | 2.70% |
| G | 3.00% | 0.50% | None | None | 1.50% | 20.00% | 0.33% | G2 | 1.75% |
| I | None | None | None | None | 0.70% | 20.00% | 0.20% | I2 | 0.80% |
| J | None | None | None | None | 0.70% | 20.00% | 0.14% | J2 | 0.80% |
| M | None | None | None | None | 0.80% | 20.00% | 0.20% | M2 | 0.85% |
| P | None | None | None | None | 0.80% | 20.00% | 0.33% | P2 | 0.85% |
| R | None | None | None | None | 0.75% | 20.00% | 0.33% | R2 | 0.85% |
| T | None | 1.00%5 | $2.00\%^{3}$ | None | 1.50% | None | 0.33% | | |
| U | None | 1.00% ⁵ | $3.00\%^{4}$ | None | 1.50% | None | 0.33% | | |

Share Classes A2, E2, F2, G2, I2, J2, M2, P2 and R2 Share Classes carry no performance fee and all charges other than management and performance fees remain as shown for the corresponding A, E, F, G, I, J, M, P and R Share Class

1Decreases yearly, reaching zero 4 years after investment. 2Zero after 1 year of investment. 3Decreases yearly, reaching zero 2 years after investment.

Performance fee

Performance fee benchmark MSCI China 10/40 Index.

Performance fee mechanism: ESMA compliant Performance Fee Mechanism. The Anniversary Date is 30 June. Exceptionally, the very first performance observation period will start on 1 February 2022 and may not end before 30 June 2023.

⁴Decreases yearly, reaching zero 3 years after investment. ⁵Applies until automatic switching (see page 280)

Emerging Europe Middle East and Africa

Objective and Investment Policy

Objective

Seeks to increase the value of your investment (mainly through capital growth), and outperform the benchmark, over the recommended holding period, while achieving an ESG score greater than that of the benchmark.

Benchmark

MSCI Emerging Markets EMEA Index. Used for determining financial and ESG outperformance, and for risk monitoring.

Portfolio holdings

The sub-fund is actively managed. It mainly invests in equities of companies in emerging markets in Europe, Middle East and Africa.

Specifically, the sub-fund invests in equities and equity-linked instruments, with at least 51% of net assets in companies that are headquartered, or do most of their business, in emerging markets in Europe, Middle East and Africa. These investments may include P-notes up to 10% of net assets.

For the remaining portion of net assets, the sub-fund may also invest in bonds, deposits and money market instruments, and up to 10% in UCITS/UCIs.

The sub-fund may or may not hedge currency risk at the portfolio level, at the discretion of the investment manager.

Derivatives and techniques

The sub-fund uses derivatives to reduce various risks (hedging), manage the portfolio more efficiently, and gain exposure (long or short) to various assets, markets or other investment opportunities.

The sub-fund intends to use securities financing transactions (see "More about Derivatives and Techniques" section).

Base currency EUR

Management Process

Strategy

In actively managing the sub-fund, the investment manager uses market and fundamental analysis to identify equities that appear to have superior long-term growth prospects (top-down and bottom-up approach).

The sub-fund is mainly exposed to the issuers of the benchmark, however, the management of the sub-fund is discretionary, and will invest in issuers not included in the benchmark. The sub-fund monitors risk exposure in relation to the benchmark however the extent of deviation from the benchmark is expected to be significant.

Sustainability approach

In seeking to outperform the benchmark for environmental, social or governance (ESG) characteristics, the investment manager integrates sustainability risks and opportunities in the investment process. This includes favouring issuers with comparatively higher ESG scores and limiting or prohibiting exposure to issuers with certain controversial behaviors or products.

The sub-fund promotes ESG characteristics pursuant to Article 8 of the Disclosure Regulation.

For more information, see the "Sustainable Investing-Taxonomy Regulation" section and the sub-fund's ESG/sustainability annex.

Investment Manager Amundi (UK) Limited.

Main Risks

See "Risk Descriptions" for more information.

- Concentration
- Country risk MENA countries
- Country risk Russia⁴
- Counterparty
- Currency
- Default
- Derivatives
- Emerging Markets
- Equity

- Hedging
- Investment fund
- Liquidity
- Management
- Market
- Operational
- Sustainable Investment
- Use of techniques and instruments

Risk management method Commitment.

the interest of investors) and beyond any transaction on Russian assets held in the class SP, the investment manager may consider gaining exposure to Russia and Russian issuers.

⁴ Given the current political and market environment, no investments in Russia are currently contemplated. If and as soon as conditions for investment in Russia normalize (and if considered in

See "Investing in the Sub-Funds" for more information.

Recommended for retail investors

- With a basic knowledge of investing in funds and no or limited experience of investing in the Sub-Fund or similar funds.
- Who understand the risk of losing some or all of the capital invested
- Seeking to increase the value of their investment over the recommended holding period.
- Qualifies as an equity Sub-Fund for German tax purposes.

Recommended holding period 5 years.

Timing of transactions Requests received and accepted by 14:00 CET on a Business Day will ordinarily be processed at the NAV for that Valuation Day (D). Settlement occurs not later than D+3

Switching in/out Permitted (Group A)

Main Share Classes and Fees

| Class | Entry charge (Max) | Annual Distribution Fee | CDSC (Max) | Exit charge (Max) | Management Fee (Max) | Performance Fee (Max) | Administration Fee (Max) | Share Class | Management Fee (Max) |
|-------|-----------------------|-------------------------------|---------------|----------------------|-------------------------|--------------------------|-----------------------------|----------------|-------------------------|
| A | 4.50% | None | None | None | 1.80% | 20.00% | 0.33% | A2 | 1.95% |
| В | None | 1.00%5 | $4.00\%^{1}$ | None | 1.50% | None | 0.33% | | |
| С | None | 1.00%5 | $1.00\%^{2}$ | None | 1.50% | None | 0.33% | | |
| E | 4.00% | None | None | None | 1.25% | 20.00% | 0.33% | E2 | 1.50% |
| F | None | None | None | None | 2.45% | 20.00% | 0.33% | F2 | 2.70% |
| G | 3.00% | 0.50% | None | None | 1.50% | 20.00% | 0.33% | G2 | 1.75% |
| I | None | None | None | None | 0.70% | 20.00% | 0.20% | I2 | 0.80% |
| J | None | None | None | None | 0.70% | 20.00% | 0.14% | J2 | 0.80% |
| M | None | None | None | None | 0.80% | 20.00% | 0.20% | M2 | 0.85% |
| P | None | None | None | None | 0.85% | 20.00% | 0.33% | P2 | 1.05% |
| R | None | None | None | None | 0.75% | 20.00% | 0.33% | R2 | 0.95% |
| T | None | $1.00\%^{5}$ | $2.00\%^{3}$ | None | 1.50% | None | 0.33% | | |
| U | None | 1.00%5 | $3.00\%^{4}$ | None | 1.50% | None | 0.33% | | |

Share Classes A2, E2, F2, G2, I2, J2, M2, P2 and R2 Share Classes carry no performance fee and all charges other than management and performance fees remain as shown for the corresponding A, E, F, G, I, J, M, P and R Share Class.

Performance fee

Performance fee benchmark MSCI Emerging Markets EMEA Index. (As from 11 May 2023 and replacing the previous benchmark "MSCI EM Europe & Middle East 10/40")

Performance fee mechanism: ESMA compliant Performance Fee Mechanism. The Anniversary Date is 30 June. Exceptionally, the very first performance observation period will start on 1 February 2022 and may not end before 30 June 2023.

¹Decreases yearly, reaching zero 4 years after investment. ²Zero after 1 year of investment. ³Decreases yearly, reaching zero 2 years after investment.

⁴Decreases yearly, reaching zero 3 years after investment. ⁵Applies until automatic switching (see page 280)

Emerging Markets Equity Focus

Objective and Investment Policy

Objective

To achieve long-term capital growth.

Investments

The Sub-Fund is a financial product that promotes ESG characteristics pursuant to Article 8 of the Disclosure Regulation.

The Sub-Fund invests mainly in emerging market equities.

Specifically, the Sub-Fund invests at least 67% of assets in equities and equity-linked instruments issued by companies that are headquartered, or do substantial business, in emerging countries. Investments in Chinese equities can be made either through authorised markets in Hong Kong or through the Stock Connect). The Sub-Fund may also invest in P-Notes for the purpose of efficient portfolio management, The Sub-Fund's total investment exposure to China A shares and B Shares (combined) will be less than 30% of net assets. The Sub-Fund may invest in China via the QFI licence system.

There are no currency constraints on these investments.

While complying with the above policies, the Sub-Fund may also invest in other equities, equity-linked instruments, convertible bonds, bonds, money market instruments and deposits, and may invest up to 10% of net assets in UCITS/UCIs.

Benchmark

The Sub-Fund is actively managed by reference to and seeks to outperform (after applicable fees) the MSCI Emerging Markets Index (the "Benchmark") over the recommended holding period. The Sub-Fund is mainly exposed to the issuers of the Benchmark, however, the management of the Sub-Fund is discretionary, and will be exposed to issuers not included in the Benchmark. The Sub-Fund monitors risk exposure in relation to the Benchmark however the extent of deviation from the Benchmark is expected to be material. The Benchmark is a broad market index, which does not assess or include its constituents according to environment characteristics and therefore is not aligned with the environmental characteristics promoted by the Sub-Fund.

Derivatives

The Sub-Fund may use derivatives for hedging and efficient portfolio management.

Base currency USD.

Management Process

The investment team manages the Sub-Fund's portfolio by combining top-down and bottom-up strategies: geographical allocation, sector allocation within each country and equity selection of companies directly exposed to emerging markets and economies.

Further , the Sub-Fund seeks to achieve an ESG score of its portfolio greater than that of the Benchmark.

For more information, see the "Sustainable Investing–Taxonomy Regulation" section and the sub-fund's ESG/sustainability annex.

Investment Manager Amundi Asset Management.

Techniques and instruments

Please refer to the section More about Derivatives and Techniques for information regarding the maximum and expected proportions of the Sub-Fund's assets that may be subject to securities financing transactions and total return swaps.

Main Risks

See "Risk Descriptions" for more information.

- Concentration
- Counterparty
- Country risk China
- Currency
- Default
- Derivatives
- Emerging markets
- Equity

- Hedging
- Investment fund
- Liquidity
- Management
- Market
- Operational
- Sustainable Investment
- Use of techniques and instruments

See "Investing in the Sub-Funds" for more information.

Recommended for retail investors

- With a basic knowledge of investing in funds and no or limited experience of investing in the Sub-Fund or similar funds.
- Who understand the risk of losing some or all of the capital invested.
- Seeking to increase the value of their investment over the recommended holding period.
- Qualifies as an equity Sub-Fund for German tax purposes.

Recommended holding period 5 years.

Timing of transactions Requests received and accepted by 14:00 CET on a Business Day will ordinarily be processed at the NAV for that Valuation Day (D). Settlement occurs not later than D+3

Switching in/out Permitted (Group A).

Main Share Classes and Fees

| Class | Entry charge (Max) | Annual Distribution Fee | CDSC (Max) | Exit charge (Max) | Management Fee (Max) | Performance Fee (Max) | Administration Fee (Max) | Share Class | Management Fee (Max) |
|-------|--------------------|-------------------------------|---------------|-------------------|-------------------------|--------------------------|-----------------------------|----------------|-------------------------|
| A | 4.50% | None | None | None | 1.70% | 20.00% | 0.33% | A2 | 1.85% |
| В | None | 1.00%5 | $4.00\%^{1}$ | None | 1.85% | None | 0.33% | | |
| С | None | 1.00%5 | $1.00\%^{2}$ | None | 1.85% | None | 0.33% | | |
| Е | 4.00% | None | None | None | 1.25% | 20.00% | 0.33% | E2 | 1.50% |
| F | None | None | None | None | 2.45% | 20.00% | 0.33% | F2 | 2.70% |
| G | 3.00% | 0.50% | None | None | 1.50% | 20.00% | 0.33% | G2 | 1.75% |
| I | None | None | None | None | 0.80% | 20.00% | 0.20% | I2 | 0.90% |
| J | None | None | None | None | 0.80% | 20.00% | 0.14% | J2 | 0.90% |
| M | None | None | None | None | 0.80% | 20.00% | 0.20% | M2 | 0.85% |
| P | None | None | None | None | 0.85% | 20.00% | 0.33% | P2 | 1.05% |
| R | None | None | None | None | 0.80% | 20.00% | 0.33% | R2 | 0.95% |
| T | None | 1.00%5 | $2.00\%^{3}$ | None | 1.85% | None | 0.33% | | |
| U | None | 1.00%5 | $3.00\%^{4}$ | None | 1.85% | None | 0.33% | | |

Share Classes A2, E2, F2, G2, I2, J2, M2, P2 and R2 Share Classes carry no performance fee and all charges other than management and performance fees remain as shown for the corresponding A, E, F, G, I, J, M, P and R Share Class.

Performance fee

Performance fee benchmark MSCI Emerging Markets Index.

Performance fee mechanism: ESMA compliant Performance Fee Mechanism. The Anniversary Date is 31 December. Exceptionally, the very first performance observation period started on 1 December 2021 and may not end before 31 December 2022.

Decreases yearly, reaching zero 4 years after investment. ²Zero after 1 year of investment. ³Decreases yearly, reaching zero 2 years after investment.

⁴Decreases yearly, reaching zero 3 years after investment. ⁵Applies until automatic switching (see page 280)

Emerging Markets Equity Focus ex China

Objective and Investment Policy

Objective

Seeks to increase the value of your investment, and outperform the benchmark, over the recommended holding period, while achieving an ESG score greater than the benchmark.

Benchmark

100% MSCI Emerging Markets Ex China Index, an index that does not take into account environmental, social or governance (ESG) factors. Used for determining financial and ESG outperformance, and portfolio construction

Portfolio holdings

The sub-fund invests extensively in equities of emerging markets companies (excluding China and Hong Kong). Some of them are of small capitalization.

Specifically, the sub-fund invests at least 67% of net assets in equities and equity-linked instruments of the above types of companies, while expecting to have an equity exposure of between 90% and 105%. These investments are denominated in any local currency. Small capitalization equities may represent up to 35% of net assets. Small capitalization equities are those where its market capitalization is below 1billion USD.

Other investments The sub-fund may also invest in, or be exposed to, other types of equities and in the following up to the stated percentages of net assets:

P-notes: 10%

convertible bonds: 10%

- UCITs/UCIs: 10%

The sub-fund may hold up to 20% of net assets in money market instruments and deposits for treasury management and for the purpose of coping with unusual market conditions.

Derivatives and techniques

The sub-fund intends to use derivatives to reduce various risks (hedging) and costs, and to gain long or short exposure to various assets, markets or other investment opportunities.

The sub-fund intends to use securities financing transactions (see "More about Derivatives and Techniques" section).

Base currency USD.

Management Process

Strategy:

In actively managing the sub-fund, the investment manager uses a combination of large investable universe, a strong valuation discipline that combines top down and bottom up approach.

The Sub-Fund is mainly exposed to the issuers of the Benchmark, however, the management of the Sub-Fund is discretionary, and will invest in issuers not included in the Benchmark. The Sub-Fund monitors risk exposure in relation to the Benchmark however the extent of deviation from the Benchmark is expected to be material.

Sustainability approach:

In seeking to outperform the benchmark for ESG characteristics, the investment manager considers sustainability risks and opportunities integral to the investment process. It favours companies with higher ESG scores and excludes issuers based on their controversial behavior or products.

SFDR product category: Article 8.

For more information, see "Sustainable Investing–Taxonomy Regulation" section and the sub-fund's ESG/sustainability annex.

Investment Manager Amundi Asset Management

Main Risks

See "Risk Descriptions" for more information.

- Benchmark and Sub-Fund performance
- Collateral management
- Concentration
- Counterparty
- Country risk MENA countries
- Currency
- Default
- Derivatives

- Emerging markets
- Equity
- Hedging
- Liquidity
- Management
- Market
- Operational
- Small and mid-cap stock
- Sustainable Investment
- Use of techniques and instruments

Risk management method - Commitment

Planning Your Investment

See "Investing in the Sub-Funds" for more information.

Recommended for retail investors

- With a basic knowledge of investing in funds and no or limited experience of investing in the Sub-Fund or similar funds.
- Who understands the risk of losing some or all of the capital invested
- Seeking to increase the value of their investment over the recommended holding period.
- Qualifies as an equity Sub-Fund for German tax purposes.

Recommended holding period 5 years.

Timing of transactions Requests received and accepted by 14:00 CET on a Business Day will ordinarily be processed at the NAV of the following Valuation Day (D+1). Settlement occurs not later than D+3

Switching in/out Permitted (Group A).

Main Share Classes and Fees

| Class | Entry charge (Max) | Annual Distribution Fee | CDSC (Max) | Exit charge (Max) | Management Fee (Max) | Performance Fee (Max) | Administration Fee (Max) | Share Class | Management Fee (Max) |
|-------|-----------------------|-------------------------------|---------------|-------------------------|-------------------------|--------------------------|-----------------------------|----------------|-------------------------|
| A | 4.50% | None | None | None | 1.70% | 20.00% | 0.33% | A2 | 1.85% |
| В | None | 1.00%5 | $4.00\%^{1}$ | None | 1.85% | None | 0.33% | | |
| С | None | 1.00%5 | $1.00\%^{2}$ | None | 1.85% | None | 0.33% | | |
| Е | 4.00% | None | None | None | 1.25% | 20.00% | 0.33% | E2 | 1.50% |
| F | None | None | None | None | 2.45% | 20.00% | 0.33% | F2 | 2.70% |
| G | 3.00% | 0.50% | None | None | 1.50% | 20.00% | 0.33% | G2 | 1.75% |
| I | None | None | None | None | 0.80% | 20.00% | 0.20% | I2 | 0.90% |
| J | None | None | None | None | 0.80% | 20.00% | 0.14% | J2 | 0.90% |
| M | None | None | None | None | 0.80% | 20.00% | 0.20% | M2 | 0.85% |
| P | None | None | None | None | 0.85% | 20.00% | 0.33% | P2 | 1.05% |
| R | None | None | None | None | 0.80% | 20.00% | 0.33% | R2 | 0.95% |
| T | None | 1.00%5 | $2.00\%^{3}$ | None | 1.85% | None | 0.33% | | |
| U | None | $1.00\%^{5}$ | $3.00\%^{4}$ | None | 1.85% | None | 0.33% | | |

Share Classes A2, E2, F2, G2, I2, J2, M2, P2 and R2 Share Classes carry no performance fee and all charges other than management and performance fees remain as shown for the corresponding A, E, F, G, I, J, M, P and R Share Class.

Performance fee

Performance fee benchmark 100% MSCI Emerging Markets Ex China Index.

Performance fee measurement period: ESMA Performance Fee Mechanism.

The very first performance observation period will start from the launch of the Sub-Fund and ends, upon completion of a full 12-months period, on the earliest between 30 June or 31 December (the Anniversary Date as further indicated in the relevant KID).

¹Decreases yearly, reaching zero 4 years after investment. ²Zero after 1 year of investment. ³Decreases yearly, reaching zero 2 years after investment. ⁴Decreases yearly, reaching zero 3 years after investment. ⁵Applies until automatic switching (see page 280)

Emerging Markets Equity ESG Improvers

Objective and Investment Policy

Objective

Seeks to increase the value of your investment over the recommended holding period.

Investments

The Sub-Fund is a financial product that promotes ESG characteristics pursuant to Article 8 of the Disclosure Regulation.

The Sub-Fund invests mainly in a broad range of equities and equity-linked instruments of companies from anywhere in emerging countries. Investments in Chinese equities can be made either through authorised markets in Hong Kong, via the Stock Connect or the QFI licence system. The Sub-Fund's total investment exposure to China A shares and B Shares (combined) will be less than 30% of net assets.

The Sub-Fund may also invest up to 10% of its assets in P-Notes for the purpose of efficient portfolio management

Whilst the investment manager aims to invest in ESG Rated securities not all investments of the Sub-Fund will have an ESG rating and in any event such investments will not be more than 10% of the Sub-Fund.

There are no currency constraints on these investments.

While complying with the above policies, the Sub-Fund may also invest in other equities of companies in developed countries, money market instruments, bonds, deposits and up to 10% of its assets in other UCITS and UCIs.

Benchmark

The Sub-Fund is actively managed by reference to and seeks to outperform (after applicable fees) the MSCI Emerging Markets Index (the "Benchmark") over the recommended holding period. The Subfund is mainly exposed to the issuers of the Benchmark, however, the management of the Sub-Fund is discretionary, and will invest in issuers not included in the Benchmark. The Sub-fund monitors risk exposure in relation to the Benchmark and the extent of deviation from the Benchmark is expected to be significant. The Benchmark is a broad market index, which does not assess or include its constituents according to environment characteristics and therefore is not aligned with the environmental characteristics promoted by the Sub-Fund.

Derivatives

The Sub-Fund makes use of derivatives to reduce various risks, for efficient portfolio management and as a way to gain exposure (long or short)to various assets, markets or other investment opportunities (including derivatives which focus on equities).

Base currency USD

Management Process

The investment manager aims to deliver alpha by investing in companies that have embraced, or will embrace, a positive ESG trajectory within their business. The investment manager seeks to identify what are the ESG factors that are material to their business and understand the financial impact of those factors and how they may evolve over time. The investment manager identifies investment opportunities that are aligned with the aim of generating alpha by focusing on inclusion of companies that will be strong ESG improvers in the future, while also investing in companies that are currently ESG winners in their sectors.

Further, the Sub-Fund seeks to achieve an ESG score of its portfolio greater than that of the Benchmark. When analysing ESG score against the Benchmark, the Sub-Fund is compared with the ESG score of its Benchmark after 20% of the lowest ESG rated securities have been excluded from the Benchmark.

For more information, see the "Sustainable Investing-Taxonomy Regulation" section and the sub-fund's ESG/sustainability annex.

Investment Manager Amundi (UK) Limited

Main Risks

See "Risk Descriptions" for more information.

- Counterparty
- · Country risk China
- Currency
- Default
- Derivatives
- Emerging markets
- Equity
- Hedging

- Investment fund
- Liquidity
- Management
- Market
- Operational
- Sustainable Investment
- Use of techniques and instruments

See "Investing in the Sub-Funds" for more information.

Recommended for retail investors

- With a basic knowledge of investing in funds and no or limited experience of investing in the Sub-Fund or similar funds.
- Who understand the risk of losing some or all of the capital invested.
- Seeking to increase the value of their investment over the recommended holding period.
- · Qualifies as an equity Sub-Fund for German tax purposes.

Recommended holding period 5 years.

Timing of transactions Requests received and accepted by 14:00 CET on a Business Day will ordinarily be processed at the NAV for that Valuation Day (D). Settlement occurs not later than D+3

Switching in/out Permitted (Group A).

Main Share Classes and Fees

| Class | Entry charge (Max) | Annual Distribution Fee | CDSC (Max) | Exit charge (Max) | Manage ment Fee(Max) | Performa nce Fee (Max) | Administr ation Fee (Max) | Share Class | Management Fee (Max) |
|-------|--------------------|----------------------------|---------------|-------------------------|----------------------------|------------------------------|---------------------------------|-------------|-------------------------|
| A | 4,50% | None | None | None | 1.50% | 20% | 0.33% | A2 | 1.70% |
| В | None | 1,00% ⁵ | $4,00\%^{1}$ | None | 1.50% | None | 0.33% | | |
| С | None | 1,00% ⁵ | $1,00\%^2$ | None | 1.70% | None | 0.33% | | |
| Е | 4,00% | None | None | None | 1.30% | 20% | 0.33% | E2 | 1.50% |
| F | None | None | None | None | 2.40% | 20% | 0.33% | F2 | 2.60% |
| G | 3,00% | 0.40% | None | None | 1.40% | 20% | 0.33% | G2 | 1.60% |
| I | None | None | None | None | 0.70% | 20% | 0.20% | I2 | 0.80% |
| J | None | None | None | None | 0.70% | 20% | 0.14% | J2 | 0.80% |
| M | None | None | None | None | 0.75% | 20% | 0.20% | M2 | 0.80% |
| P | None | None | None | None | 0.85% | 20% | 0.33% | P2 | 0.95% |
| R | None | None | None | None | 0.75% | 20% | 0.33% | R2 | 0.90% |
| T | None | 1,00%5 | 2,00%3 | None | 1.70% | None | 0.33% | | |
| U | None | 1,00% ⁵ | 3,00%4 | None | 1.70% | None | 0.33% | | |

Share Classes A2, E2, F2, G2, I2, J2, M2, P2 and R2 Share Classes carry no performance fee and all charges other than management and performance fees remain as shown for the corresponding A, E, F, G, I, J, M, P and R Share Class.

Performance fee

Performance fee benchmark MSCI Emerging Markets Index.

Performance fee mechanism: ESMA compliant Performance Fee Mechanism. The Anniversary Date is 30 June. Exceptionally, the very first performance observation period started on 10 March 2022 and may not end before 30 June 2023.

¹Decreases yearly, reaching zero 4 years after investment. ²Zero after 1 year of investment. ³Decreases yearly, reaching zero 2 years after investment. ⁴Decreases yearly, reaching zero 3 years after investment. ⁵Applies until automatic switching (see page 280)

Emerging World Equity

Objective and Investment Policy

Objective

To achieve long-term capital growth.

Investments

The Sub-Fund is a financial product that promotes ESG characteristics pursuant to Article 8 of the Disclosure Regulation.

The Sub-Fund invests mainly in emerging markets equities.

Specifically, the Sub-Fund invests at least 67% of assets in equities and equity-linked instruments of companies that are headquartered, or do substantial business, in emerging countries in Africa, America, Asia and Europe. Investments in Chinese equities can be made either through authorised markets in Hong Kong or through the Stock Connect. The Sub-Fund may also invest in P-Notes for the purpose of efficient portfolio management. The Sub-Fund's total investment exposure to China A shares and B Shares (combined) will be less than 30% of net assets. The Sub-Fund may invest in China via the QFI licence system.

There are no currency constraints on these investments.

While complying with the above policies, the Sub-Fund may also invest in other equities, equity-linked instruments, convertible bonds, bonds, money market instruments and deposits, and may invest up to 10% of net assets in UCITS/UCIs

Benchmark

The Sub-Fund is actively managed by reference to and seeks to outperform (after applicable fees) the MSCI Emerging Markets NR Close Index (the "Benchmark") over the recommended holding period. The Sub-Fund is mainly exposed to the issuers of the Benchmark, however, the management of the Sub-Fund is discretionary, and will invest in issuers not included in the Benchmark. The Sub-Fund monitors risk exposure in relation to the Benchmark however the extent of deviation from the Benchmark is expected to be material. The Benchmark is a broad market index, which does not assess or include its constituents according to environment characteristics and therefore is not aligned with the environmental characteristics promoted by the Sub-Fund.

Derivatives

The Sub-Fund may use derivatives for hedging and efficient portfolio management.

Base currency USD.

Management Process

The investment team manages the Sub-Fund's portfolio by combining top-down and bottom-up strategies: geographical allocation, sector allocation within each country and equity selection based on growth potential and valuation.

Further, the Sub-Fund seeks to achieve an ESG score of its portfolio greater than that of the Benchmark.

For more information, see the "Sustainable Investing–Taxonomy Regulation" section and the sub-fund's ESG/sustainability annex.

Investment Manager Amundi Asset Management.

Techniques and instruments

Please refer to the section More about Derivatives and Techniques for information regarding the maximum and expected proportions of the Sub-Fund's assets that may be subject to securities financing transactions and total return swaps.

Main Risks

See "Risk Descriptions" for more information.

- Counterparty
- · Country risk China
- Currency
- Default
- Derivatives
- Emerging markets
- Equity
- Hedging

- Investment fund
- Liquidity
- Management
- Market
- Operational
- Sustainable Investment
- Use of techniques and instruments

See "Investing in the Sub-Funds" for more information.

Recommended for retail investors

- With a basic knowledge of investing in funds and no or limited experience of investing in the Sub-Fund or similar funds.
- Who understand the risk of losing some or all of the capital invested.
- Seeking to increase the value of their investment over the recommended holding period.
- Qualifies as an equity Sub-Fund for German tax purposes.

Recommended holding period 5 years.

Timing of transactions Requests received and accepted by 14:00 CET on a Business Day will ordinarily be processed at the NAV for that Valuation Day (D). Settlement occurs not later than D+3

Switching in/out Permitted (Group A).

Main Share Classes and Fees

| Class | Entry charge (Max) | Annual Distributio n Fee | CDSC (Max) | Exit charge (Max) | Management Fee (Max) | Performance Fee (Max) | Administration Fee (Max) | Share Class | Management Fee (Max) |
|-------|-----------------------|--------------------------------|---------------|-------------------|-------------------------|--------------------------|-----------------------------|----------------|-------------------------|
| A | 4.50% | None | None | None | 1.70% | 20.00% | 0.33% | A2 | 1.85% |
| В | None | 1.00%5 | $4.00\%^{1}$ | None | 1.85% | None | 0.33% | | |
| С | None | $1.00\%^{5}$ | $1.00\%^{2}$ | None | 1.85% | None | 0.33% | | |
| Е | 4.00% | None | None | None | 1.25% | 20.00% | 0.33% | E2 | 1.50% |
| F | None | None | None | None | 2.45% | 20.00% | 0.33% | F2 | 2.70% |
| G | 3.00% | 0.50% | None | None | 1.50% | 20.00% | 0.33% | G2 | 1.75% |
| I | None | None | None | None | 0.80% | 20.00% | 0.20% | I2 | 0.90% |
| J | None | None | None | None | 0.80% | 20.00% | 0.14% | J2 | 0.90% |
| M | None | None | None | None | 0.80% | 20.00% | 0.20% | M2 | 0.85% |
| P | None | None | None | None | 0.85% | 20.00% | 0.33% | P2 | 1.05% |
| R | None | None | None | None | 0.80% | 20.00% | 0.33% | R2 | 0.95% |
| T | None | $1.00\%^{5}$ | $2.00\%^{3}$ | None | 1.85% | None | 0.33% | | |
| U | None | 1.00%5 | $3.00\%^{4}$ | None | 1.85% | None | 0.33% | | |

Share Classes A2, E2, F2, G2, I2, J2, M2, P2 and R2 Share Classes carry no performance fee and all charges other than management and performance fees remain as shown for the corresponding A, E, F, G, I, J, M, P and R Share Class.

1Decreases yearly, reaching zero 4 years after investment. 2Zero after 1 year of investment. 3Decreases yearly, reaching zero 2 years after investment.

4Decreases yearly, reaching zero 3 years after investment.

Applies until automatic switching (see page 280)

Performance fee

Performance fee benchmark MSCI Emerging Markets NR Close Index.

Performance fee mechanism: ESMA compliant Performance Fee Mechanism. The Anniversary Date is 31 December. Exceptionally, the very first performance observation period started on 1 December 2021 and may not end before 31 December 2022.

For a complete list of share classes available, go to $\underline{\text{www.amundi.lu/amundi-funds.}}$

Latin America Equity

Objective and Investment Policy

Objective

To achieve long-term capital growth.

Investments

The Sub-Fund is a financial product that promotes ESG characteristics pursuant to Article 8 of the Disclosure Regulation.

The Sub-Fund invests mainly in Latin America equities.

Specifically, the equity exposure of the Sub-Fund usually ranges between 90% and 100% of its total assets.

In all circumstances, the Sub-Fund has to invest at least 67% of assets in equities and equity-linked instruments of companies that are headquartered, or do substantial business, in Latin America. The Sub-Fund may invest in P-Notes for the purpose of efficient portfolio management. There are no currency constraints on these investments. While complying with the above policies, the Sub-Fund may also invest in other equities, equity-linked instruments, convertible bonds, bonds, money market instruments and deposits, and may invest up to 10% of net assets in UCITS/UCIs.

Renchmark

The Sub-Fund is actively managed by reference to and seeks to outperform (after applicable fees) the MSCI EM Latin America Index (the "Benchmark") over the recommended holding period. The Sub-Fund is mainly exposed to the issuers of the Benchmark, however, the management of the Sub-Fund is discretionary, and will be exposed to issuers not included in the Benchmark. The Sub-Fund monitors risk exposure in relation to the Benchmark however the extent of deviation from the Benchmark is expected to be material. The Benchmark is a broad market index, which does not assess or include its constituents according to environment characteristics and therefore is not aligned with the environmental characteristics promoted by the Sub-Fund.

Derivatives

The Sub-Fund may use derivatives for hedging and efficient portfolio management.

Base currency USD.

Management Process

The investment team actively manages the Sub-Fund's portfolio by combining top-down and bottom-up strategies: geographical allocation, sector allocation within each country and equity selection based on growth potential and valuation. Economic, political and valuations analysis are carried-out by the Investment Manager in order to decide country and sector allocation. Analysis and valuation models had elaborated to assess upside potential and risks of each investment case in order to choose the stocks which are selected in the portfolio. Further, the Sub-Fund seeks to achieve an ESG score of its portfolio greater than that of the Benchmark

For the construction of the portfolio, sizable deviations versus the benchmark – which serves as reference – are usually taken. Amplitude of deviations vary depending on the degree of conviction of the investment manager, insofar where it may invest in equites or countries not represented in the benchmark. This may result for instance in an over/underweight of a country or a sector by more than 10% or an equity by up to 5% of the net assets.Investors should note however that, although the objective of the Sub-Fund is to outperform its given reference benchmark in adopting an active management process, at certain points in time, the Sub-Fund may only achieve a return and/or expose to a portfolio close and very similar to the relevant benchmark due to a variety of circumstances that may among other include:

- in terms of stock, sector and country selection, positive contributions to the performance of the Sub-Fund by some positioning may face other deviations versus the benchmark that generate underperformance, having the effect of cancelling each other,
- the correlation between countries (which are mostly commodity exporters) and stocks, all well as lack of depth for some markets and

- sectors, may sometimes limit opportunities in terms of stock-picking in the region,
- the chosen degree of risk exposure may vary depending on market or
 political circumstances/environment, the region being particularly
 exposed to election risks. For instance, faced with an event where both
 a large market upside and a large market downside are equally
 possible, the investment Manager may decide to limit the degree of
 risk taken around this particular event and get closer to the benchmark,
- liquidity requirement may force to hold some of the large stocks that are well represented in the benchmark.

For more information, see the "Sustainable Investing-Taxonomy Regulation" section and the sub-fund's ESG/sustainability annex

Investment Manager Amundi Asset Management,

Techniques and instruments

Please refer to the section More about Derivatives and Techniques for information regarding the maximum and expected proportions of the Sub-Fund's assets that may be subject to securities financing transactions and total return swaps.

Main Risks

See "Risk Descriptions" for more information.

- Concentration
- Counterparty
- ...
- Credit
- CurrencyDefault
- Derivatives
- Emerging markets
- Equity
- Hedging

- Interest rate
- Investment fund
- Liquidity
- ManagementOperational
- Benchmark and Sub-Fund performance
- Marke
- Sustainable Investment
- · Use of techniques and instruments

See "Investing in the Sub-Funds" for more information.

Recommended for retail investors

- With a basic knowledge of investing in funds and no or limited experience of investing in the Sub-Fund or similar funds.
- Who understand the risk of losing some or all of the capital invested.
- Seeking to increase the value of their investment over the recommended holding period.
- · Qualifies as an equity Sub-Fund for German tax purposes.

Recommended holding period 5 years.

Timing of transactions Requests received and accepted by 14:00 CET on a Business Day will ordinarily be processed at the NAV for that Valuation Day (D). Settlement occurs not later than D+3

Switching in/out Permitted (Group A).

Main Share Classes and Fees

| Class | Entry charge (Max) | Annual Distribution Fee | CDSC (Max) | Exit charge (Max) | Management Fee (Max) | Performance Fee (Max) | Administration Fee (Max) | Share Class | Management Fee (Max) |
|-------|-----------------------|-------------------------------|---------------|-------------------|-------------------------|--------------------------|-----------------------------|----------------|-------------------------|
| A | 4.50% | None | None | None | 1.70% | 20.00% | 0.33% | A2 | 1.85% |
| В | None | 1.00%5 | $4.00\%^{1}$ | None | 1.85% | None | 0.33% | | |
| С | None | 1.00%5 | $1.00\%^{2}$ | None | 1.85% | None | 0.33% | | |
| Е | 4.00% | None | None | None | 1.25% | 20.00% | 0.33% | E2 | 1.50% |
| F | None | None | None | None | 2.45% | 20.00% | 0.33% | F2 | 2.70% |
| G | 3.00% | 0.50% | None | None | 1.50% | 20.00% | 0.33% | G2 | 1.75% |
| I | None | None | None | None | 0.80% | 20.00% | 0.20% | I2 | 0.90% |
| J | None | None | None | None | 0.80% | 20.00% | 0.14% | J2 | 0.90% |
| M | None | None | None | None | 0.80% | 20.00% | 0.20% | M2 | 0.85% |
| P | None | None | None | None | 0.85% | 20.00% | 0.33% | P2 | 1.05% |
| R | None | None | None | None | 0.80% | 20.00% | 0.33% | R2 | 0.95% |
| T | None | 1.00%5 | $2.00\%^{3}$ | None | 1.85% | None | 0.33% | | |
| U | None | $1.00\%^{5}$ | $3.00\%^{4}$ | None | 1.85% | None | 0.33% | | |

Share Classes A2, E2, F2, G2, I2, J2, M2, P2 and R2 Share Classes carry no performance fee and all charges other than management and performance fees remain as shown for the corresponding A, E, F, G, I, J, M, P and R Share Class

Performance fee

Performance fee benchmark MSCI EM Latin America Index.

Performance fee measurement period: ESMA compliant Performance Fee Mechanism. The Anniversary Date is 31 December. Exceptionally, the very first performance observation period started on 1 December 2021 and may not end before 31 December 2022.

¹Decreases yearly, reaching zero 4 years after investment. ²Zero after 1 year of investment. ³Decreases yearly, reaching zero 2 years after investment. ⁴Decreases yearly, reaching zero 3 years after investment. ⁵Applies until automatic switching (see page 280)

Equity MENA

Objective and Investment Policy

Objective

To achieve long-term capital growth.

Investments

The Sub-Fund invests mainly in equities of companies in the Middle East and North Africa (MENA).

Specifically, the Sub-Fund invests at least 67% of assets in equities and equity-linked instruments of companies that are headquartered, or do substantial business, in MENA countries. The Sub-Fund may invest in P-Notes for the purpose of efficient portfolio management. There are no currency constraints on these investments.

While complying with the above policies, the Sub-Fund may also invest in other equities, equity-linked instruments, convertible bonds, bonds, money market instruments and deposits, and may invest up to 10% of net assets in UCITS/UCIs.

Benchmark

The Sub-Fund is actively managed by reference to and seeks to outperform (after applicable fees) the S&P Pan Arab Large Mid Cap Index (the "Benchmark") over the recommended holding period. The Sub-Fund is mainly exposed to the issuers of the Benchmark, however, the management of the Sub-Fund is discretionary, and will be exposed to issuers not included in the Benchmark. The Sub-Fund monitors risk exposure in relation to the Benchmark however the extent of deviation from the Benchmark is expected to be material.

Derivatives

The Sub-Fund may use derivatives for hedging and efficient portfolio management.

Base currency USD.

Management Process

The Sub-Fund integrates Sustainability Factors in its investment process and takes into account principal adverse impacts of investment decisions on Sustainability Factors as outlined in more detail in section "Sustainable Investing" of the Prospectus. The investment team actively manages the Sub-Fund's portfolio by combining top-down and bottom-up strategies: geographical allocation, sector allocation within each country and equity selection based on growth potential and valuation.

Given the Sub-Funds' investment focus, the investment manager of the Sub-Fund does not integrate a consideration of environmentally sustainable economic activities (as prescribed in the Taxonomy Regulation) into the investment process for the Sub-Fund. Therefore, for the purpose of the Taxonomy Regulation, it should be noted that the investments underlying the Sub-Fund do not take into account the EU criteria for environmentally sustainable economic activities.

Investment Manager Amundi Asset Management.

Techniques and instruments

Please refer to the section More about Derivatives and Techniques for information regarding the maximum and expected proportions of the Sub-Fund's assets that may be subject to securities financing transactions and total return swaps.

MENA

Main Risks

See "Risk Descriptions" for more information.

- Counterparty
- Hedging
- Concentration
- Interest rate
- Country risk countries
- Investment fund

Credit

- Liquidity
- Currency
- Management

Default

- Market
- Doiddit ...
- Operational
- Derivatives
- Operational
- Emerging markets
- Sustainable Investment

Equity

 Use of techniques and instruments

Risk management method Commitment.

Planning Your Investment

See "Investing in the Sub-Funds" for more information.

Recommended for retail investors

- With a basic knowledge of investing in funds and no or limited experience of investing in the Sub-Fund or similar funds.
- Who understand the risk of losing some or all of the capital invested.
- Seeking to increase the value of their investment over the recommended holding period.
- Qualifies as an equity Sub-Fund for German tax purposes.

Recommended holding period 5 years.

Timing of transactions Requests received and accepted by 14:00 CET on a Business Day will ordinarily be processed at the NAV of the following Valuation Day (D+1). Settlement occurs not later than D+3

Orders for Equity MENA are not accepted for processing on Thursdays.

Switching in/out permitted (Group A).

Main Share Classes and Fees

| Class | Entry charge (Max) | Annual Distribution Fee | CDSC (Max) | Exit charge (Max) | Management Fee (Max) | Performance Fee (Max) | Administration Fee (Max) | Share Class | Management Fee (Max) |
|-------|-----------------------|-------------------------------|---------------|-------------------|-------------------------|--------------------------|-----------------------------|----------------|-------------------------|
| A | 4.50% | None | None | None | 1.70% | 20.00% | 0.33% | A2 | 1.85% |
| В | None | 1.00%5 | $4.00\%^{1}$ | None | 1.85% | None | 0.33% | | |
| С | None | 1.00%5 | $1.00\%^{2}$ | None | 1.85% | None | 0.33% | | |
| Е | 4.00% | None | None | None | 1.25% | 20.00% | 0.33% | E2 | 1.50% |
| F | None | None | None | None | 2.45% | 20.00% | 0.33% | F2 | 2.70% |
| G | 3.00% | 0.50% | None | None | 1.50% | 20.00% | 0.33% | G2 | 1.75% |
| I | None | None | None | None | 0.80% | 20.00% | 0.20% | I2 | 0.90% |
| J | None | None | None | None | 0.80% | 20.00% | 0.14% | J2 | 0.90% |
| M | None | None | None | None | 0.80% | 20.00% | 0.20% | M2 | 0.85% |
| P | None | None | None | None | 0.85% | 20.00% | 0.33% | P2 | 1.05% |
| R | None | None | None | None | 0.80% | 20.00% | 0.33% | R2 | 0.95% |
| T | None | $1.00\%^{5}$ | $2.00\%^{3}$ | None | 1.85% | None | 0.33% | | |
| U | None | 1.00%5 | $3.00\%^{4}$ | None | 1.85% | None | 0.33% | | |

Share Classes A2, E2, F2, G2, I2, J2, M2, P2 and R2 Share Classes carry no performance fee and all charges other than management and performance fees remain as shown for the corresponding A, E, F, G, I, J, M, P and R Share Class

Performance fee

Performance fee benchmark $\,$ S&P Pan Arab Large Mid Cap Index.

Performance fee mechanism: ESMA compliant Performance Fee Mechanism. The Anniversary Date is 30 June. The very first performance observation period will start on 1 July 2022 and may not end before 30 June 2023. For a complete list of share classes available, go to www.amundi.lu/amundi-funds.

¹Decreases yearly, reaching zero 4 years after investment. ²Zero after 1 year of investment. ³Decreases yearly, reaching zero 2 years after investment.

⁴Decreases yearly, reaching zero 3 years after investment. ⁵Applies until automatic switching (see page 280)

Net Zero Ambition Emerging Markets Equity

Objective and Investment Policy

Objective

Seeks to increase the value of your investment over the recommended holding period, while aiming to contribute to reducing the carbon intensity of the portfolio.

Investments

The Sub-Fund is a financial product that promotes ESG characteristics pursuant to Article 8 of the Disclosure Regulation.

The Sub-Fund invests at least 85% of its assets in a broad range of equities and equity-linked instruments of companies from anywhere in emerging markets. While it may invest in any area of the economy, at any given time its holdings may be focused on a relatively small number of companies with the portfolio constructed in such a way to have a carbon intensity which is aligned with the MSCI Emerging Markets Climate Paris Aligned Index.

Investments in Chinese equities can be made either through authorised markets in Hong Kong, through the Stock Connect or via the QFI license system. The Sub-Fund's total investment exposure to China A shares and B Shares (combined) will be less than 30% of net assets. Whilst the investment manager aims to invest in ESG Rated securities not all investments of the Sub-Fund will have an ESG rating and in any event such investments will not be more than 10% of the Sub-Fund's net assets

The Sub-Fund may also invest up to 10% of its assets in P-Notes for the purpose of efficient portfolio management.

There are no currency constraints on these investments.

While complying with the above policies, the Sub-Fund may also invest in other equities and equity-linked instruments, convertible bonds, bonds, money market instruments and deposits (for treasury purposes and in case of unfavourable market conditions) and up to 10% of its net assets in other UCITS and UCIs.

Benchmark

The Sub-Fund is actively managed by reference to and seeks to outperform (after applicable fees) the MSCI Emerging Markets Climate Paris Aligned Index⁵ (the "Benchmark") over the recommended holding period. The Sub-Fund is mainly exposed to the issuers of the Benchmark, however, the management of the Sub-Fund is discretionary, and will be exposed to issuers not included in the Benchmark. The Sub-Fund monitors risk exposure in relation to the Benchmark, however the extent of deviation from the Benchmark is expected to be material. The MSCI Emerging Markets Climate Paris Aligned Index is a broad market index, which assesses and includes its constituents according to environment characteristics and therefore is aligned with the environmental characteristics (i.e. reduced carbon intensity) promoted by the Sub-Fund.

Derivatives

The Sub-Fund makes use of derivatives to reduce various risks, for efficient portfolio management and as a way to gain exposure (long or short) to various assets, markets or other investment opportunities (including derivatives which focus on equities).

Base currency USD.

Management Process

The investment manager uses fundamental analysis of individual issuers, to identify equities with superior long-term prospects, as well as their ESG, in particular carbon intensity characteristics. The sustainable investment objective is attained by aligning the carbon intensity reduction objectives of the Sub-Fund with the MSCI Emerging Markets Climate Paris Aligned Index. The portfolio carbon intensity is calculated as an asset weighted portfolio average and compared to the asset weighted carbon footprint intensity of the MSCI Emerging Markets Climate Paris Aligned Index. As a result, equities with relatively low carbon intensity have a higher probability of being selected in the portfolio compared, to stocks with relatively high carbon intensity. In addition, the Sub-Fund excludes companies on the basis of controversial behaviour and (or) controversial products in accordance with the Responsible Investment Policy

Further, the Sub-Fund seeks to achieve an ESG score of its portfolio greater than:

- that of the Benchmark and as from 15 March 2024
- that of the Investment Universe (as represented by the MSCI Emerging Markets Index)

When analysing ESG score against the Investment Universe (as represented by the MSCI Emerging Markets Index), the Sub-Fund is compared with the ESG score of its Investment Universe after 20% of the lowest ESG rated securities have been excluded from the Investment Universe.

For more information, see the "Sustainable Investing–Taxonomy Regulation" section and the sub-fund's ESG/sustainability annex

Investment Manager Amundi Asset Management

Techniques and instruments

Please refer to the section More about Derivatives and Techniques for information regarding the maximum and expected proportions of the Sub-Fund's assets that may be subject to securities financing transactions and total return swaps.

⁵ The carbon intensity of the portfolio and benchmark are calculated using data provided by one or more external data providers

Main Risks

See "Risk Descriptions" for more information.

- Benchmark and Sub-Fund Equity performance risk
- Concentration
- Counterparty
- Country risk China
- Country risk MENA countries
- Currency
- Default
- Derivatives Emerging Markets

- Hedging
- Investment fund
- Liquidity
- Management
- Market
- Operational
- Small and mid-cap stock
- Sustainable Investment Risk
- Use of techniques and

instruments

Risk management method Commitment

Planning Your Investment

See "Investing in the Sub-Funds" for more information.

Recommended for retail investors

- With a basic knowledge of investing in funds and no or limited experience of investing in the Sub-Fund or similar funds.
- Who understands the risk of losing some or all of the capital
- Seeking to increase the value of their investment and provide income over the recommended holding period.

Recommended holding period 5 years.

Timing of transactions Requests received and accepted by 14:00 CET on a Business Day will ordinarily be processed at the NAV of the following Valuation Day (D+1). Settlement occurs not later than

Switching in/out Permitted (Group A).

Main Share Classes and Fees

| Class | Entry charge (Max) | Annual Distribution Fee | CDSC (Max) | Exit charge (Max) | Management Fee (Max) | Performance Fee (Max) | Administration Fee (Max) | Share Class | Management Fee (Max) |
|-------|-----------------------|-------------------------------|---------------|-------------------------|-------------------------|--------------------------|-----------------------------|----------------|-------------------------|
| A | 4.50% | None | None | None | 1.50% | 20.00% | 0.33% | A2 | 1.70% |
| В | None | 1.00%5 | $4.00\%^{1}$ | None | 1.50% | None | 0.33% | | |
| С | None | 1.00%5 | $1.00\%^{2}$ | None | 1.70% | None | 0.33% | | |
| Е | 4.00% | None | None | None | 1.30% | 20.00% | 0.33% | E2 | 1.50% |
| F | None | None | None | None | 2.40% | 20.00% | 0.33% | F2 | 2.60% |
| G | 3.00% | 0.40% | None | None | 1.40% | 20.00% | 0.33% | G2 | 1.60% |
| I | None | None | None | None | 0.70% | 20.00% | 0.20% | I2 | 0.80% |
| J | None | None | None | None | 0.70% | 20.00% | 0.14% | J2 | 0.80% |
| M | None | None | None | None | 0.75% | 20.00% | 0.20% | M2 | 0.80% |
| P | None | None | None | None | 0.85% | 20.00% | 0.33% | P2 | 0.95% |
| R | None | None | None | None | 0.75% | 20.00% | 0.33% | R2 | 0.90% |
| T | None | 1.00%5 | $2.00\%^{3}$ | None | 1.70% | None | 0.33% | | |
| U | None | $1.00\%^{5}$ | $3.00\%^{4}$ | None | 1.70% | None | 0.33% | | |

Share Classes A2, E2, F2, G2, I2, J2, M2, P2 and R2 Share Classes carry no performance fee and all charges other than management and performance fees remain as shown for the corresponding A, E, F, G, I, J, M, P and R Share Class.

Decreases yearly, reaching zero 4 years after investment. ²Zero after 1 year of investment. ³Decreases yearly, reaching zero 2 years after investment. ⁴Decreases yearly, reaching zero 3 years after investment. ⁵Applies until automatic switching (see page 280)

Performance fee

Performance fee benchmark MSCI Emerging Markets Climate Paris AlignedIndex.

Performance fee measurement period: ESMA Performance Fee Mechanism.

The Anniversary Date is June 30. The very first performance observation period will start on 21 January 2023 and may not end before 30 June 2024.

New Silk Road

Objective and Investment Policy

Objective

Seeks to increase the value of your investment over the recommended holding period.

Investments

The Sub-Fund is a financial product that promotes ESG characteristics pursuant to Article 8 of the Disclosure Regulation.

The Sub-Fund invests mainly in a broad range of equities of companies that are based in or do most of their business in emerging countries and directly or indirectly benefit from the Belt and Road Initiative ("BRI") of the People's Republic of China. The BRI aims to improve land and sea infrastructure and pathways for connectivity and economic cooperation in countries of Asia, Europe, Middle East and Africa.

The Sub-Fund may invest up to 10% of its assets in other UCITS and UCIs. $\label{eq:continuous}$

The Sub-Fund may invest and have direct access to China A shares via Stock Connect. The Sub-Funds' may invest up to 30% of its assets in China A and B shares (combined). The Sub-Fund may also invest in P-Notes for the purpose of efficient portfolio management.

The Sub-Fund may invest in China via the QFI license system.

Benchmark

The Sub-Fund is actively managed and uses the 80% MSCI Emerging Markets Index; 20% MSCI Frontier Markets Index (the "Benchmark") a posteriori as an indicator for assessing the Sub-Fund's performance and, as regards the performance fee, as a Benchmark used by relevant share classes, for calculating the performance fees. There are no constraints relative to any such Benchmark restraining portfolio construction. The Benchmark is a broad market index, which does not assess or include its constituents according to environment characteristics and therefore is not aligned with the environmental characteristics promoted by the Sub-Fund.

Derivatives

The Sub-Fund makes use of derivatives to reduce various risks, for efficient portfolio management and as a way to gain exposure (long or short) to various assets, markets or other investment opportunities (including derivatives which focus on equities).

Base currency USD

Management Process

The investment uses a combination of overall market data and fundamental analysis of individual issuers to identify equities with superior long-term prospects.

Further, the Sub-Fund seeks to achieve an ESG score of its portfolio greater than that of the Benchmark.

For more information, see the "Sustainable Investing–Taxonomy Regulation" section and the sub-fund's ESG/sustainability annex.

Investment Manager Amundi (UK) Limited.

Techniques and instruments

Please refer to the section More about Derivatives and Techniques for information regarding the maximum and expected proportions of the Sub-Fund's assets that may be subject to securities financing transactions and total return swaps.

Main Risks

See "Risk Descriptions" for more information. The Sub-Fund may involve above-average volatility and risk of loss.

- Concentration
- Counterparty
- Country Risk China
- Currency
- Default
- Derivatives
- Emerging Markets
- Equity

- Hedging
- Investment Fund
- Liquidity
- Management
- Market
- Operational
- Sustainable Investment
- Use of techniques and instruments

See "Investing in the Sub-Funds" for more information.

Recommended for retail investors

- With a basic knowledge of investing in funds and no or limited experience of investing in the Sub-Fund or similar funds.
- Who understand the risk of losing some or all of the capital invested.
- Seeking to increase the value of their investment over the recommended holding period.
- · Qualifies as an equity Sub-Fund for German tax purposes.

Recommended holding period 5 years.

Timing of transactions Requests received and accepted by 14:00 CET on a Business Day will ordinarily be processed at the NAV of the following Valuation Day (D+1). Settlement occurs not later than D+4

Switching in/out Permitted (Group A).

Main Share Classes and Fees

| Class | Entry charge (Max) | Annual Distribution Fee | CDSC (Max) | Exit charge (Max) | Management Fee (Max) | Performance Fee (Max) | Administration Fee (Max) | Share Class | Management Fee (Max) |
|-------|--------------------|-------------------------------|---------------|-------------------|-------------------------|--------------------------|-----------------------------|----------------|-------------------------|
| A | 4.50% | None | None | None | 1.45% | 20.00% | 0.33% | A2 | 1.70% |
| В | None | 1.00%5 | $4.00\%^{1}$ | None | 1.70% | None | 0.33% | | |
| С | None | 1.00%5 | $1.00\%^{2}$ | None | 1.70% | None | 0.33% | • | |
| Е | 4.00% | None | None | None | 1.25% | 20.00% | 0.33% | E2 | 1.50% |
| F | None | None | None | None | 2.40% | 20.00% | 0.33% | F2 | 2.65% |
| G | 3.00% | 0.40% | None | None | 1.25% | 20.00% | 0.33% | G2 | 1.50% |
| I | None | None | None | None | 0.70% | 20.00% | 0.20% | I2 | 0.80% |
| J | None | None | None | None | 0.70% | 20.00% | 0.14% | J2 | 0.80% |
| M | None | None | None | None | 0.80% | 20.00% | 0.20% | M2 | 0.85% |
| P | None | None | None | None | 0.80% | 20.00% | 0.33% | P2 | 0.95% |
| R | None | None | None | None | 0.70% | 20.00% | 0.33% | R2 | 0.85% |
| T | None | 1.00% ⁵ | 2.00%3 | None | 1.70% | None | 0.33% | | |
| U | None | 1.00%5 | $3.00\%^4$ | None | 1.70% | None | 0.33% | | |

Share Classes A2, E2, F2, G2, I2, J2, M2, P2 and R2 Share Classes carry no performance fee and all charges other than management and performance fees remain as shown for the corresponding A, E, F, G, I, J, M, P and R Share Class. ¹Decreases yearly, reaching zero 4 years after investment. ²Zero after 1 year of investment. ³Decreases yearly, reaching zero 2 years after investment. ⁴Decreases yearly, reaching zero 3 years after investment. ⁵Applies until automatic switching (see page 280)

Performance fee

Performance fee benchmark 80% MSCI Emerging Markets Index; 20% MSCI Frontier Markets Index.

Performance fee mechanism: ESMA compliant Performance Fee Mechanism. The Anniversary Date is 30 June. Exceptionally, the very first performance observation period will start on 1 February 2022 and may not end before 30 June 2023.

Russian Equity

Objective and Investment Policy

Objective

Seeks to increase the value of your investment over the recommended holding period.

Investments

The Sub-Fund is a financial product that promotes ESG characteristics pursuant to Article 8 of the Disclosure Regulation.

The Sub-Fund invests mainly in equities of companies that are based in or do most of their business in Russia.

The Sub-Fund may invest up to 10% of its assets in other UCls and UCITS.

Benchmark

The Sub-Fund is actively managed by reference to and seeks to outperform (after applicable fees) the MSCI Russia 10/40 Index (the "Benchmark") over the recommended holding period. The Sub-Fund is predominantly exposed to the issuers of the benchmark, however, the management of the Sub-Fund is discretionary, and will invest in issuers not included in the benchmark. The Sub-Fund monitors risk exposure in relation to the benchmark and the extent of deviation from the Benchmark is expected to be limited. The narrow investment universe of the benchmark constrains the weightings of positions in the portfolio and market circumstances may limit the extent to which the performance of the portfolio deviates from that of the reference benchmark. The Benchmark is a broad market index, which does not assess or include its constituents according to environment characteristics and therefor is not aligned with the environmental characteristics promoted by the Sub-Fund.

Derivatives

The Sub-Fund makes use of derivatives to reduce various risks, for efficient portfolio management and as a way to gain exposure (long or short) to various assets, markets or other investment opportunities (including derivatives which focus on equities).

Base currency EUR.

Management Process

The investment manager uses a combination of overall market data and fundamental analysis of individual issuers to identify equities with superior long-term prospects.

Further, the Sub-Fund seeks to achieve an ESG score of its portfolio greater than that of the Benchmark.

For more information, see the "Sustainable Investing–Taxonomy Regulation" section and the sub-fund's ESG/sustainability annex.

Investment Manager Amundi (UK) Limited

Techniques and instruments

Please refer to the section More about Derivatives and Techniques for information regarding the maximum and expected proportions of the Sub-Fund's assets that may be subject to securities financing transactions and total return swaps.

Main Risks

See "Risk Descriptions" for more information.

- Concentration
- Counterparty
- Country risk Russia
- Currency
- Default
- Derivatives
- Emerging markets
- Equity
- Hedging

- Investment fund
- Liquidity
- Management
- Market
- Operational
- Sustainable Investment
- Use of techniques and instruments

See "Investing in the Sub-Funds" for more information.

Recommended for retail investors

- With a basic knowledge of investing in funds and no or limited experience of investing in the Sub-Fund or similar funds.
- Who understand the risk of losing some or all of the capital invested.
- Seeking to increase the value of their investment over the recommended holding period.
- Qualifies as an equity Sub-Fund for German tax purposes.

Recommended holding period 5 years.

Timing of transactions Requests received and accepted by 14:00 CET on a Business Day will ordinarily be processed at the NAV for that Valuation Day (D). Settlement occurs not later than D+3

Switching in/out Permitted (Group A)

Main Share Classes and Fees

| Class | Entry charge (Max) | Annual Distribution Fee | CDSC (Max) | Exit charge (Max) | Management Fee (Max) | Performance Fee (Max) | Administration Fee (Max) | Share Class | Management Fee (Max) |
|-------|--------------------|-------------------------------|---------------|----------------------|-------------------------|--------------------------|-----------------------------|----------------|-------------------------|
| A | 4.50% | None | None | None | 1.80% | 20.00% | 0.33% | A2 | 1.95% |
| В | None | 1.00%5 | $4.00\%^{1}$ | None | 1.50% | 20.00% | 0.33% | | |
| С | None | 1.00%5 | $1.00\%^{2}$ | None | 1.50% | 20.00% | 0.33% | | |
| Е | 4.00% | None | None | None | 1.25% | 20.00% | 0.33% | E2 | 1.50% |
| F | None | None | None | None | 2.45% | 20.00% | 0.33% | F2 | 2.70% |
| G | 3.00% | 0.50% | None | None | 1.50% | 20.00% | 0.33% | G2 | 1.75% |
| I | None | None | None | None | 0.80% | 20.00% | 0.20% | I2 | 0.90% |
| J | None | None | None | None | 0.80% | 20.00% | 0.14% | J2 | 0.90% |
| M | None | None | None | None | 0.80% | 20.00% | 0.20% | M2 | 0.85% |
| P | None | None | None | None | 0.85% | 20.00% | 0.33% | P2 | 1.05% |
| R | None | None | None | None | 0.80% | 20.00% | 0.33% | R2 | 0.95% |
| T | None | 1.00%5 | $2.00\%^{3}$ | None | 1.50% | 20.00% | 0.33% | | |
| U | None | 1.00%5 | $3.00\%^{4}$ | None | 1.50% | 20.00% | 0.33% | | |

Share Classes A2, E2, F2, G2, I2, J2, M2, P2 and R2 Share Classes carry no performance fee and all charges other than management and performance fees remain as shown for the corresponding A, E, F, G, I, J, M, P and R Share Class.

Performance fee

Performance fee benchmark MSCI Russia 10/40 Index.

Performance fee mechanism: ESMA compliant Performance Fee Mechanism. The Anniversary Date is 30 June. Exceptionally, the very first performance observation period will start on 1 February 2022 and may not end before 30 June 2023.

¹Decreases yearly, reaching zero 4 years after investment. ²Zero after 1 year of investment. ³Decreases yearly, reaching zero 2 years after investment.

⁴Decreases yearly, reaching zero 3 years after investment. ⁵Applies until automatic switching (see page 280)

SBI FM India Equity

Objective and Investment Policy

Objective

To achieve long-term capital growth.

Investments

The Sub-Fund is a financial product that promotes ESG characteristics pursuant to Article 8 of the Disclosure Regulation.

The Sub-Fund invests mainly in Indian equities.

Specifically, the Sub-Fund invests at least 67% of assets in equities and equity-linked instruments of companies that are headquartered, or do substantial business, in India.

While complying with the above policies, the Sub-Fund may also invest in other equities, equity-linked instruments, convertible bonds, bonds, money market instruments and deposits, and may invest up to 10% of net assets in UCITS/UCIs.

Benchmark

The Sub-Fund is actively managed by reference to and seeks to outperform (after applicable fees) the MSCI India 10/40 Index (the "Benchmark") over the recommended holding period. The Sub-Fund is mainly exposed to the issuers of the Benchmark, however, the management of the Sub-Fund is discretionary, and will be exposed to issuers not included in the Benchmark. The Sub-Fund monitors risk exposure in relation to the Benchmark however the extent of deviation from the Benchmark is expected to be significant. The Benchmark is a broad market index, which does not assess or include its constituents according to environment characteristics and therefore is not aligned with the environmental characteristics promoted by the Sub-Fund.

Derivatives

The Sub-Fund may use derivatives for hedging.

Base currency USD.

Management Process

The investment team manages the Sub-Fund's portfolio by using a stock-picking model (bottom-up) that aims to select the most attractive equities based on growth potential and valuation.

Further, the Sub-Fund seeks to achieve an ESG score of its portfolio greater than that of its Benchmark.

For more information, see the "Sustainable Investing-Taxonomy Regulation" section and the sub-fund's ESG/sustainability annex

Investment Manager Amundi Hong Kong Ltd.

Investment Advisor SBI-Funds Management Ltd.

Techniques and instruments

Please refer to the section More about Derivatives and Techniques for information regarding the maximum and expected proportions of the Sub-Fund's assets that may be subject to securities financing transactions and total return swaps.

Main Risks

See "Risk Descriptions" for more information.

- Concentration
- Counterparty
- Currency
- Default
- Derivatives
- Emerging markets
- EquityHedging

- Investment fund
- Liquidity
- Management
- Market
- Operational
- Sustainable Investment
- Use of techniques and instruments

Risk management method Commitment.

Planning Your Investment

See "Investing in the Sub-Funds" for more information.

Recommended for retail investors

- With a basic knowledge of investing in funds and no or limited experience of investing in the Sub-Fund or similar funds.
- Who understand the risk of losing some or all of the capital invested.
- Seeking to increase the value of their investment over the recommended holding period.
- Qualifies as an equity Sub-Fund for German tax purposes.

Recommended holding period 5 years.

Timing of transactions Requests received and accepted by 14:00 CET on a Business Day will ordinarily be processed at the NAV of the following Valuation Day (D+1). Settlement occurs not later than D+3

Switching in/out Permitted (Group A).

Main Share Classes and Fees

| Class | Entry charge (Max) | Annual Distribution Fee | CDSC (Max) | Exit charge (Max) | Management Fee (Max) | Performance Fee (Max) | Administration Fee (Max) | Share Class | Management Fee (Max) |
|-------|-----------------------|-------------------------------|---------------|-------------------------|-------------------------|--------------------------|-----------------------------|----------------|-------------------------|
| A | 4.50% | None | None | None | 1.70% | 20.00% | 0.33% | A2 | 1.85% |
| В | None | 1.00%5 | $4.00\%^{1}$ | None | 1.85% | None | 0.33% | | |
| С | None | 1.00%5 | $1.00\%^{2}$ | None | 1.85% | None | 0.33% | | |
| E | 4.00% | None | None | None | 1.25% | 20.00% | 0.33% | E2 | 1.50% |
| F | None | None | None | None | 2.45% | 20.00% | 0.33% | F2 | 2.70% |
| G | 3.00% | 0.50% | None | None | 1.50% | 20.00% | 0.33% | G2 | 1.75% |
| I | None | None | None | None | 0.80% | 20.00% | 0.20% | I2 | 0.90% |
| J | None | None | None | None | 0.80% | 20.00% | 0.14% | J2 | 0.90% |
| M | None | None | None | None | 0.80% | 20.00% | 0.20% | M2 | 0.85% |
| P | None | None | None | None | 0.85% | 20.00% | 0.33% | P2 | 1.05% |
| R | None | None | None | None | 0.80% | 20.00% | 0.33% | R2 | 0.95% |
| T | None | $1.00\%^{5}$ | $2.00\%^{3}$ | None | 1.85% | None | 0.33% | | |
| U | None | 1.00%5 | $3.00\%^{4}$ | None | 1.85% | None | 0.33% | | |

Share Classes A2, E2, F2, G2, I2, J2, M2, P2 and R2 Share Classes carry no performance fee and all charges other than management and performance fees remain as shown for the corresponding A, E, F, G, I, J, M, P and R Share Class.

Performance fee

Performance fee benchmark MSCI India 10/40 Index.

Performance fee mechanism: ESMA compliant Performance Fee Mechanism. The Anniversary Date is 31 December. Exceptionally, the very first performance observation period started on 1 December 2021 and may not end before 31 December 2022.

¹Decreases yearly, reaching zero 4 years after investment. ²Zero after 1 year of investment. ³Decreases yearly, reaching zero 2 years after investment.

⁴Decreases yearly, reaching zero 3 years after investment. ⁵Applies until automatic switching (see page 280)

Euroland Equity Dynamic Multi Factors

Objective and Investment Policy

Objective

To achieve long-term capital growth.

Investments

The Sub-Fund is a financial product that promotes ESG characteristics pursuant to Article 8 of the Disclosure Regulation.

The Sub-Fund invests mainly in Eurozone equities.

Specifically, the Sub-Fund invests at least 75% of its net assets in equities that are issued by companies that are headquartered, or do substantial business, in the Eurozone. The Sub-Fund may invest up to 20 % in Small and Mid-capitalization equities.

There are no currency constraints on these investments.

While complying with the above policies, the Sub-Fund may also invest in other equities, equity-linked instruments and deposits, and may invest up to 10% of net assets in UCITS/UCIs.

The Sub-Fund is actively managed by reference to and seeks to outperform (after applicable fees) the MSCI EMU (dividend reinvested) Index (the "Benchmark") over the recommended holding period, with lower volatility. The Sub-Fund is predominantly exposed to the issuers of the Benchmark, however, the management of the Sub-Fund is discretionary, and will be exposed to issuers not included in the Benchmark. The Sub-Fund monitors risk exposure in relation to the Benchmark and the extent of deviation from the Benchmark is expected to be limited. The Benchmark is a broad market index, which does not assess or include its constituents according to environment characteristics and therefore is not aligned with the environmental characteristics promoted by the Sub-Fund.

Derivatives

The Sub-Fund makes use of derivatives to reduce various risks and for efficient portfolio management.

Base currency EUR.

Management Process

The investment team actively manages the Sub-Fund's portfolio by using a factor based approach (bottom-up) that aims to select the most attractive equities based on factors such as Momentum, Value, Size, Low Volatility and Quality.

Further, the Sub-Fund seeks to achieve an ESG score of its portfolio greater than that of the Benchmark.

For more information, see the "Sustainable Investing-Taxonomy Regulation" section and the sub-fund's ESG/sustainability annex

Investment Manager Amundi Asset Management.

Techniques and instruments

Please refer to the section More about Derivatives and Techniques for information regarding the maximum and expected proportions of the Sub-Fund's assets that may be subject to securities financing transactions and total return swaps.

Main Risks

See "Risk Descriptions" for more information. The Sub-Fund may involve above-average volatility and risk of loss.

- Benchmark and Sub-Fund performance
- Counterparty
- Credit
- Currency
- Default Derivatives
- Equity
- Hedging
- Interest rate

- Investment fund
- Liquidity
- Management
- Market
- Operational
- Small and Midcap stock
- Sustainable Investment
- Use of techniques and instruments

Risk management method Commitment.

Planning Your Investment

See "Investing in the Sub-Funds" for more information.

Recommended for retail investors

- With a basic knowledge of investing in funds and no or limited experience of investing in the Sub-Fund or similar funds.
- Who understand the risk of losing some or all of the capital
- Seeking to increase the value of their investment over the recommended holding period.
- Compliant with the French Plan d'Epargne en Actions (PEA).
- Qualifies as an equity Sub-Fund for German tax purposes.

Recommended holding period 5 years.

Timing of transactions Requests received and accepted by 14:00 CET on a Business Day will ordinarily be processed at the NAV for that Valuation Day (D). Settlement occurs not later than D+3

Switching in/out Permitted (Group A).

Main Share Classes and Fees

| Class | Entry charge (Max) | Annual Distribution Fee | CDSC (Max) | Exit charge (Max) | Management Fee (Max) | Performance Fee (Max) | Administration Fee (Max) | Share Class | Management Fee (Max) |
|-------|-----------------------|-------------------------------|---------------|-------------------------|-------------------------|--------------------------|-----------------------------|----------------|-------------------------|
| A | 4.50% | None | None | None | 0.70% | 20.00% | 0.23% | A2 | 0.85% |
| В | None | $1.00\%^{5}$ | $4.00\%^{1}$ | None | 0.85% | None | 0.23% | | |
| С | None | 1.00%5 | $1.00\%^{2}$ | None | 0.85% | None | 0.23% | | |
| I | None | None | None | None | 0.25% | 20.00% | 0.15% | I2 | 0.35% |
| J | None | None | None | None | 0.25% | 20.00% | 0.10% | J2 | 0.35% |
| M | None | None | None | None | 0,25% | 20.00% | 0,15% | M2 | 0,35% |
| P | None | None | None | None | 0.55% | 20.00% | 0.23% | P2 | 0.65% |
| R | None | None | None | None | 0.45% | 20.00% | 0.23% | R2 | 0.55% |
| T | None | 1.00%5 | $2.00\%^{3}$ | None | 0.85% | None | 0.23% | | |
| U | None | 1.00%5 | $3.00\%^{4}$ | None | 0.85% | None | 0.23% | | |

Share Classes A2, I2, J2, P2 and R2 Share Classes carry no performance fee and all charges other than management and performance fees remain as shown for the corresponding A, E, F, G, I, J, P and R Share Class.

Performance fee

Performance fee benchmark MSCI EMU (dividend reinvested) Index.

Performance fee mechanism: ESMA compliant Performance Fee Mechanism. The Anniversary Date is 30 June. Exceptionally, the very first performance observation period will start on 1 February 2022 and may not end before 30 June 2023.

¹Decreases yearly, reaching zero 4 years after investment. ²Zero after 1 year of investment. ³Decreases yearly, reaching zero 2 years after investment.

⁴Decreases yearly, reaching zero 3 years after investment. ⁵Applies until automatic switching (see page 280)

Euroland Equity Risk Parity

Objective and Investment Policy

Objective

To achieve long-term capital growth.

Investments

The Sub-Fund is a financial product that promotes ESG characteristics pursuant to Article 8 of the Disclosure Regulation. The Sub-Fund invests mainly in Eurozone equities.

Specifically, the Sub-Fund invests at least 75% of net assets in equities that are denominated in euro and are issued by companies in the MSCI EMU index that are headquartered, or do substantial business, in the Eurozone.

While complying with the above policies, the Sub-Fund may also invest in other equities, equity-linked instruments and deposits, and may invest up to 10% of net assets in UCITS/UCIs.

Benchmark

The Sub-Fund is actively managed and seeks to outperform (after applicable fees) the MSCI EMU (net dividends reinvested) Index (the "Benchmark") over the recommended holding period, with lower volatility. The Benchmark defines the investment universes and is used a posteriori as an indicator for assessing the Sub-Fund's performance and for the relevant share classes calculating the performance fees. The Sub-Fund is managed systematically, without any constraints relative to the Benchmark restraining portfolio construction. The Benchmark is a broad market index, which does not assess or include its constituents according to environment characteristics and therefore is not aligned with the environmental characteristics promoted by the Sub-Fund.

Derivatives

The Sub-Fund makes use of derivatives to reduce various risks and for efficient portfolio management.

Base currency EUR.

Management Process

The investment team allocates the equities of the benchmark according to their volatility (top-down), in order to construct a portfolio that is designed to have lower overall risk characteristics than the benchmark. Further, the Sub-Fund seeks to achieve an ESG score of its portfolio greater than that of the Benchmark.

For more information, see the "Sustainable Investing–Taxonomy Regulation" section and the sub-fund's ESG/sustainability annex

Investment Manager Amundi Asset Management.

Techniques and instruments

Please refer to the section More about Derivatives and Techniques for information regarding the maximum and expected proportions of the Sub-Fund's assets that may be subject to securities financing transactions and total return swaps.

Main Risks

See "Risk Descriptions" for more information.

Counterparty

Credit

Currency

DefaultDerivatives

Equity

HedgingInterest rate

Investment fund

Liquidity

Management

Market

Operational

Sustainable Investment

 Use of techniques and instruments

See "Investing in the Sub-Funds" for more information.

Recommended for retail investors

- With a basic knowledge of investing in funds and no or limited experience of investing in the Sub-Fund or similar funds.
- Who understand the risk of losing some or all of the capital invested.
- Seeking to increase the value of their investment over the recommended holding period.
- Compliant with the French Plan d'Epargne en Actions (PEA).
- Qualifies as an equity Sub-Fund for German tax purposes.

Recommended holding period 5 years.

Timing of transactions Requests received and accepted by 14:00 CET on a Business Day will ordinarily be processed at the NAV for that Valuation Day (D). Settlement occurs not later than D+3

Switching in/out Permitted (Group A)

Main Share Classes and Fees

| Class | Entry charge (Max) | Annual Distribution Fee | CDSC (Max) | Exit charge (Max) | Management Fee (Max) | Performance Fee (Max) | Administration Fee (Max) | Share Class | Management Fee (Max) |
|-------|-----------------------|-------------------------------|---------------|-------------------------|-------------------------|--------------------------|-----------------------------|----------------|-------------------------|
| A | 4.50% | None | None | None | 0.50% | 20.00% | 0.23% | A2 | 0.65% |
| В | None | 1.00%5 | $4.00\%^{1}$ | None | 0.65% | None | 0.23% | | |
| C | None | $1.00\%^{5}$ | $1.00\%^{2}$ | None | 0.65% | None | 0.23% | | |
| I | None | None | None | None | 0.25% | 20.00% | 0.15% | I2 | 0.35% |
| J | None | None | None | None | 0.25% | 20.00% | 0.10% | J2 | 0.35% |
| M | None | None | None | None | 0,25% | 20.00% | 0,15% | M2 | 0,35% |
| P | None | None | None | None | 0.45% | 20.00% | 0.23% | P2 | 0.55% |
| R | None | None | None | None | 0.35% | 20.00% | 0.23% | R2 | 0.45% |
| T | None | $1.00\%^{5}$ | $2.00\%^{3}$ | None | 0.65% | None | 0.23% | | |
| U | None | 1.00%5 | 3.00%4 | None | 0.65% | None | 0.23% | | |

Share Classes A2, I2, J2, M2, P2 and R2 Share Classes carry no performance fee and all charges other than management and performance fees remain as shown for the corresponding A, I, J, M, P and R Share Class.

Performance fee

Performance fee benchmark MSCI EMU (net dividends reinvested) Index.

Performance fee mechanism: ESMA compliant Performance Fee Mechanism. The Anniversary Date is 31 December. Exceptionally, the very first performance observation period started on 1 December 2021 and may not end before 31 December 2022.

¹Decreases yearly, reaching zero 4 years after investment. ²Zero after 1 year of investment. ³Decreases yearly, reaching zero 2 years after investment.

⁴Decreases yearly, reaching zero 3 years after investment. ⁵Applies until automatic switching (see page 280)

European Equity Conservative

Objective and Investment Policy

Objective

To achieve long-term capital growth.

Investments

The Sub-Fund is a financial product that promotes ESG characteristics pursuant to Article 8 of the Disclosure Regulation. The Sub-Fund invests mainly in European equities.

Specifically, the Sub-Fund invests at least 67% of assets in equities of companies that are in the MSCI Europe index, and at least 75% of net assets in companies that are headquartered, or do substantial business, in Europe. There are no currency constraints on these investments.

While complying with the above policies, the Sub-Fund may also invest in other equities, equity-linked instruments, convertible bonds, bonds, money market instruments and deposits, and may invest up to 10% of net assets in UCITS/UCIs.

Benchmark

The Sub-Fund is actively managed and seeks to outperform (after applicable fees) the MSCI Europe (dividends reinvested) index (the "Benchmark") over the recommended holding period, with lower volatility. The Sub-Fund uses the Benchmark a posteriori as an indicator for assessing the Sub-Fund's performance and, as regards the performance fee, as a benchmark used by relevant share classes, for calculating the performance fees. There are no constraints relative to any such Benchmark restraining portfolio construction.

Derivatives

The Sub-Fund makes use of derivatives to reduce various risks and for efficient portfolio management.

Base currency EUR.

Management Process

The investment team screens equities for good liquidity and strong fundamentals (bottom-up), then uses a quantitative process to construct a portfolio that is designed to have lower overall risk characteristics than the benchmark.

Further, the Sub-Fund seeks to achieve an ESG score of its portfolio greater than that of the Benchmark.

For more information, see the "Sustainable Investing–Taxonomy Regulation" section and the sub-fund's ESG/sustainability annex

Investment Manager Amundi Asset Management.

Techniques and instruments

Please refer to the section More about Derivatives and Techniques for information regarding the maximum and expected proportions of the Sub-Fund's assets that may be subject to securities financing transactions and total return swaps.

Main Risks

See "Risk Descriptions" for more information.

- Counterparty
- Credit
- Currency
- Default
- Derivatives
- Equity
- HedgingInterest rate

- Investment fund
- Liquidity
- Management
- Market
- Operational
- Sustainable Investment
- Use of techniques and instruments

See "Investing in the Sub-Funds" for more information.

Recommended for retail investors

- With a basic knowledge of investing in funds and no or limited experience of investing in the Sub-Fund or similar funds.
- Who understand the risk of losing some or all of the capital invested.
- Seeking to increase the value of their investment over the recommended holding period.
- Qualifies as an equity Sub-Fund for German tax purposes.

Recommended holding period 5 years.

Timing of transactions Requests received and accepted by 14:00 CET on a Business Day will ordinarily be processed at the NAV for that Valuation Day (D). Settlement occurs not later than D+3

Switching in/out Permitted (Group A).

Main Share Classes and Fees

| Class | Entry charge (Max) | Annual Distribution Fee | CDSC (Max) | Exit charge (Max) | Management Fee (Max) | Performance Fee (Max) | Administration Fee (Max) | Share Class | Management Fee (Max) |
|-------|-----------------------|-------------------------------|---------------|-------------------------|-------------------------|--------------------------|-----------------------------|----------------|-------------------------|
| A | 4.50% | None | None | None | 1.50% | 20.00% | 0.23% | A2 | 1.65% |
| В | None | $1.00\%^{5}$ | $4.00\%^{1}$ | None | 1.65% | None | 0.23% | | |
| С | None | 1.00%5 | $1.00\%^{2}$ | None | 1.65% | None | 0.23% | | |
| E | 4.00% | None | None | None | 1.25% | 20.00% | 0.23% | E2 | 1.50% |
| F | None | None | None | None | 2.15% | 20.00% | 0.23% | F2 | 2.40% |
| G | 3.00% | 0.40% | None | None | 1.35% | 20.00% | 0.23% | G2 | 1.60% |
| I | None | None | None | None | 0.50% | 20.00% | 0.15% | I2 | 0.60% |
| J | None | None | None | None | 0.50% | 20.00% | 0.10% | J2 | 0.60% |
| M | None | None | None | None | 0.65% | 20.00% | 0.15% | M2 | 0.70% |
| P | None | None | None | None | 0.70% | 20.00% | 0.23% | P2 | 0.90% |
| R | None | None | None | None | 0.60% | 20.00% | 0.23% | R2 | 0.80% |
| T | None | 1.00%5 | $2.00\%^{3}$ | None | 1.65% | None | 0.23% | | |
| U | None | 1.00%5 | 3.00%4 | None | 1.65% | None | 0.23% | | |

Share Classes A2, E2, F2, G2, I2, J2, M2, P2 and R2 Share Classes carry no performance fee and all charges other than management and performance fees remain as shown for the corresponding A, E, F, G, I, J, M, P and R Share Class.

Performance fee

Performance fee benchmark MSCI Europe (dividends reinvested) Index.

Performance fee mechanism: ESMA compliant Performance Fee Mechanism. The Anniversary Date is 31 December. Exceptionally, the very first performance observation period started on 1 December 2021 and may not end before 31 December 2022.

¹Decreases yearly, reaching zero 4 years after investment. ²Zero after 1 year of investment. ³Decreases yearly, reaching zero 2 years after investment.

⁴Decreases yearly, reaching zero 3 years after investment. ⁵Applies until automatic switching (see page 280)

European Equity Dynamic Multi Factors

Objective and Investment Policy

Objective

To achieve long-term capital growth.

Investments

The Sub-Fund is a financial product that promotes ESG characteristics pursuant to Article 8 of the Disclosure Regulation.

The Sub-Fund invests mainly in European equities.

Specifically, the Sub-Fund invests at least 75% of its net assets in equities that are issued by companies that are headquartered, or do substantial business, in the Europe. The Sub-Fund may invest up to 20% in Small and Mid-capitalization equities.

There are no currency constraints on these investments.

While complying with the above policies, the Sub-Fund may also invest in other equities, equity-linked instruments and deposits, and may invest up to 10% of net assets in UCITS/ICIs.

Benchmark

The Sub-Fund is actively managed by reference to and seeks to outperform (after applicable fees) the MSCI Europe (dividend reinvested) Index (the "Benchmark") over the recommended holding period, with lower volatility. The Sub-Fund is predominantly exposed to the issuers of the Benchmark, however, the management of the Sub-Fund is discretionary, and will be exposed to issuers not included in the Benchmark. The Sub-Fund monitors risk exposure in relation to the Benchmark and the extent of deviation from the Benchmark is expected to be limited. The Benchmark is a broad market index, which does not assess or include its constituents according to environmental characteristics and therefore is not aligned with the environmental characteristics promoted by the Sub-Fund.

Derivatives

The Sub-Fund makes use of derivatives to reduce various risks and for efficient portfolio management.

Base currency EUR.

Management Process

The investment team actively manages the Sub-Fund's portfolio by using a factor based approach (bottom-up), that aims to select the most attractive equities based on factors such as Momentum, Value, Size, Low Volatility and Quality.

Further, the Sub-Fund seeks to achieve an ESG score of its portfolio greater than that of the Benchmark.

For more information, see the "Sustainable Investing-Taxonomy Regulation" section and the sub-fund's ESG/sustainability annex

Investment Manager Amundi Asset Management.

Techniques and instruments

Please refer to the section More about Derivatives and Techniques for information regarding the maximum and expected proportions of the Sub-Fund's assets that may be subject to securities financing transactions and total return swaps.

Main Risks

See "Risk Descriptions" for more information. The Sub-Fund may involve above-average volatility and risk of loss.

- performance
- Counterparty
- Credit
- Currency
- Default
- Derivatives
- Equity
- Hedging
- Benchmark and Sub-Fund Interest rate
 - Investment fund
 - Liquidity
 - Management
 - Market
 - Small and Midcap stock
 - Operational
 - Sustainable Investment
 - Use of techniques and instruments

See "Investing in the Sub-Funds" for more information.

Recommended for retail investors

- With a basic knowledge of investing in funds and no or limited experience of investing in the Sub-Fund or similar funds.
- Who understand the risk of losing some or all of the capital invested.
- Seeking to increase the value of their investment over the recommended holding period.
- Qualifies as an equity Sub-Fund for German tax purposes.

Recommended holding period 5 years.

Timing of transactions Requests received and accepted by 14:00 CET on a Business Day will ordinarily be processed at the NAV for that Valuation Day (D). Settlement occurs not later than D+3

Switching in/out Permitted (Group A).

Main Share Classes and Fees

| Class | Entry charge (Max) | Annual Distribution Fee (| CDSC (Max) | Exit charge (Max) | Management Fee (Max) | Performance Fee (Max) | Administration Fee (Max) | Share Class | Management Fee (Max) |
|-------|-----------------------|---------------------------------|---------------|-------------------------|-------------------------|--------------------------|-----------------------------|----------------|-------------------------|
| A | 4.50% | None | None | None | 0.70% | 20.00% | 0.23% | A2 | 0.85% |
| В | None | $1.00\%^{5}$ | $4.00\%^{1}$ | None | 0.85% | None | 0.23% | | |
| C | None | $1.00\%^{5}$ | $1.00\%^{2}$ | None | 0.85% | None | 0.23% | | |
| I | None | None | None | None | 0.25% | 20.00% | 0.15% | I2 | 0.35% |
| J | None | None | None | None | 0.25% | 20.00% | 0.10% | J2 | 0.35% |
| M | None | None | None | None | 0,25% | 20.00% | 0,15% | M2 | 0,35% |
| P | None | None | None | None | 0.55% | 20.00% | 0.23% | P2 | 0.65% |
| R | None | None | None | None | 0.45% | 20.00% | 0.23% | R2 | 0.55% |
| T | None | 1.00%5 | $2.00\%^{3}$ | None | 0.85% | None | 0.23% | | |
| U | None | 1.00%5 | 3.00%4 | None | 0.85% | None | 0.23% | | |

Share Classes A2, I2, J2, P2 and R2 Share Classes carry no performance fee and all charges other than management and performance fees remain as shown for the corresponding A, I, J, P and R Share Class.

Performance fee

Performance fee benchmark MSCI Europe (dividend reinvested) Index.

Performance fee mechanism: ESMA compliant Performance Fee Mechanism. The Anniversary Date is 30 June. Exceptionally, the very first performance observation period will start on 1 February 2022 and may not end before 30 June 2023.

¹Decreases yearly, reaching zero 4 years after investment. ²Zero after 1 year of investment. ³Decreases yearly, reaching zero 2 years after investment.

⁴Decreases yearly, reaching zero 3 years after investment. ⁵Applies until automatic switching (see page 280)

European Equity Risk Parity

Objective and Investment Policy

Objective

To achieve long-term capital growth.

Investments

The Sub-Fund is a financial product that promotes ESG characteristics pursuant to Article 8 of the Disclosure Regulation.

The Sub-Fund invests mainly in European equities. Specifically, the Sub-Fund invests at least 75% of net assets in equities that are issued by companies in the MSCI EUROPE index that are headquartered, or do substantial business, in Europe.

There are no currency constraints on these investments.

While complying with the above policies, the Sub-Fund may also invest in other equities, equity-linked instruments and deposits, and may invest up to 10% of net assets in UCITS/UCIs.

Benchmark

The Sub-Fund is actively managed and seeks to outperform (after applicable fees) the MSCI Europe (net dividends reinvested) Index (the "Benchmark") over the recommended holding period, with lower volatility. The Benchmark defines the investment universes and is used a posteriori as an indicator for assessing the Sub-Fund's performance and for the relevant share classes calculating the performance fees. The Sub-Fund is managed systematically, without any constraints relative to the Benchmark restraining portfolio construction. The Benchmark is a broad market index, which does not assess or include its constituents according to environment characteristics and therefore is not aligned with the environmental characteristics promoted by the Sub-Fund.

Derivatives

The Sub-Fund makes use of derivatives to reduce various risks and for efficient portfolio management.

Base currency EUR.

Management Process

The investment team allocates the equities of the benchmark according to their volatility (top-down), in order to construct a portfolio that is designed to have lower overall risk characteristics than the benchmark.

Further, the Sub-Fund seeks to achieve an ESG score of its portfolio greater than that of the Benchmark.

For more information, see the "Sustainable Investing–Taxonomy Regulation" section and the sub-fund's ESG/sustainability annex

Investment Manager Amundi Asset Management.

Techniques and instruments

Please refer to the section More about Derivatives and Techniques for information regarding the maximum and expected proportions of the Sub-Fund's assets that may be subject to securities financing transactions and total return swaps.

Main Risks

See "Risk Descriptions" for more information.

- Counterparty
- Credit
- Currency
- Default
- Derivatives
- Equity
- Hedging
- Interest rate

- Investment fund
- Liquidity
- Management
- Market
- Operational
- Sustainable Investment
- Use of techniques and instruments

See "Investing in the Sub-Funds" for more information.

Recommended for retail investors

- With a basic knowledge of investing in funds and no or limited experience of investing in the Sub-Fund or similar funds
- Who understand the risk of losing some or all of the capital invested
- Who understand the risk of losing some or all of the capital invested.
- Seeking to increase the value of their investment over the recommended holding period.
- · Qualifies as an equity Sub-Fund for German tax purposes

Recommended holding period 5 years.

Timing of transactions Requests received and accepted by 14:00 CET on a Business Day will ordinarily be processed at the NAV for that Valuation Day (D). Settlement occurs not later than D+3

Switching in/out Permitted (Group A).

Main Share Classes and Fees

| Class | Entry charge (Max) | Annual Distribution Fee | CDSC (Max) | Exit charge (Max) | Management Fee (Max) | Performance Fee (Max) | Administration Fee (Max) | Share Class | Management Fee (Max) |
|-------|-----------------------|-------------------------------|---------------|-------------------------|-------------------------|--------------------------|-----------------------------|----------------|-------------------------|
| A | 4.50% | None | None | None | 0.50% | 20.00% | 0.23% | A2 | 0.65% |
| В | None | 1.00%5 | $4.00\%^{1}$ | None | 0.65% | None | 0.23% | | |
| C | None | $1.00\%^{5}$ | $1.00\%^{2}$ | None | 0.65% | None | 0.23% | | |
| I | None | None | None | None | 0.25% | 20.00% | 0.15% | I2 | 0.35% |
| J | None | None | None | None | 0.25% | 20.00% | 0.10% | J2 | 0.35% |
| M | None | None | None | None | 0,25% | 20.00% | 0,15% | M2 | 0,35% |
| P | None | None | None | None | 0.45% | 20.00% | 0.23% | P2 | 0.55% |
| R | None | None | None | None | 0.35% | 20.00% | 0.23% | R2 | 0.45% |
| T | None | 1.00%5 | $2.00\%^{3}$ | None | 0.65% | None | 0.23% | | |
| U | None | $1.00\%^{5}$ | $3.00\%^{4}$ | None | 0.65% | None | 0.23% | | |

Share Classes A2, I2, J2, M2, P2 and R2 Share Classes carry no performance fee and all charges other than management and performance fees remain as shown for the corresponding A, I, J, M, P and R Share Class.

Performance fee

Performance fee benchmark MSCI Europe (net dividends reinvested) Index.

Performance fee mechanism: ESMA compliant Performance Fee Mechanism. The Anniversary Date is 30 June. Exceptionally, the very first performance observation period will start on 1 February 2022 and may not end before 30 June 2023.

¹Decreases yearly, reaching zero 4 years after investment. ²Zero after 1 year of investment. ³Decreases yearly, reaching zero 2 years after investment.

⁴Decreases yearly, reaching zero 3 years after investment. ⁵Applies until automatic switching (see page 280)

Global Equity Conservative

Objective and Investment Policy

Objective

To achieve long-term capital growth.

Investments

The Sub-Fund is a financial product that promotes ESG characteristics pursuant to Article 8 of the Disclosure Regulation.

The Sub-Fund invests mainly in equities of companies around the world. Specifically, the Sub-Fund invests at least 67% of assets in equities of companies that are in the MSCI World index. There are no currency constraints on these investments.

While complying with the above policies, the Sub-Fund may also invest in other equities, equity-linked instruments, convertible bonds, bonds, money market instruments and deposits, and may invest up to 10% of net assets in UCITS/UCIs.

Benchmark

The Sub-Fund is actively managed by reference to and seeks to outperform (after applicable fees) the MSCI World (dividends reinvested) index (the "Benchmark") over the recommended holding period, with lower volatility. The Sub-Fund uses the Benchmark a posteriori as an indicator for assessing the Sub-Fund's performance and, as regards the performance fee, as a benchmark used by relevant share classes, for calculating the performance fees. There are no constraints relative to any such Benchmark restraining portfolio construction.

Derivatives

The Sub-Fund makes use of derivatives to reduce various risks and for efficient portfolio management.

Base currency USD.

Management Process

The investment team screens equities for good liquidity and strong fundamentals (bottom-up), then uses a quantitative process to construct a portfolio that is designed to have lower overall risk characteristics than the benchmark.

Further, the Sub-Fund seeks to achieve an ESG score of its portfolio greater than that of the Benchmark.

For more information, see the "Sustainable Investing–Taxonomy Regulation" section and the sub-fund's ESG/sustainability annex

Investment Manager Amundi Asset Management.

Techniques and instruments

Please refer to the section More about Derivatives and Techniques for information regarding the maximum and expected proportions of the Sub-Fund's assets that may be subject to securities financing transactions and total return swaps.

Main Risks

See "Risk Descriptions" for more information.

- Counterparty
- Credit
- Currency
- Default
- Derivatives
- Equity
- HedgingInterest rate

- Investment fund
- Liquidity
- Management
- Market
- Operational
- Sustainable Investment
- Use of techniques and instruments

See "Investing in the Sub-Funds" for more information.

Recommended for retail investors

- With a basic knowledge of investing in funds and no or limited experience of investing in the Sub-Fund or similar funds.
- Who understand the risk of losing some or all of the capital invested.
- Seeking to increase the value of their investment over the recommended holding period.
- Qualifies as an equity Sub-Fund for German tax purposes.

Recommended holding period 5 years.

Timing of transactions Requests received and accepted by 14:00 CET on a Business Day will ordinarily be processed at the NAV for that Valuation Day (D). Settlement occurs not later than D+3

Switching in/out Permitted (Group A).

Main Share Classes and Fees

| Class | Entry charge (Max) | Annual Distribution Fee | CDSC (Max) | Exit charge (Max) | Management Fee (Max) | Performance Fee (Max) | Administration Fee (Max) | Share Class | Management Fee (Max) |
|-------|-----------------------|-------------------------------|---------------|-------------------------|-------------------------|--------------------------|-----------------------------|----------------|-------------------------|
| A | 4.50% | None | None | None | 1.30% | 20.00% | 0.23% | A2 | 1.65% |
| В | None | $1.00\%^{5}$ | $4.00\%^{1}$ | None | 1.65% | None | 0.23% | | |
| C | None | $1.00\%^{5}$ | $1.00\%^{2}$ | None | 1.65% | None | 0.23% | | |
| E | 4.00% | None | None | None | 1.25% | 20.00% | 0.23% | E2 | 1.50% |
| F | None | None | None | None | 2.15% | 20.00% | 0.23% | F2 | 2.40% |
| G | 3.00% | 0.40% | None | None | 1.35% | 20.00% | 0.23% | G2 | 1.60% |
| I | None | None | None | None | 0.50% | 20.00% | 0.15% | I2 | 0.6% |
| J | None | None | None | None | 0.50% | 20.00% | 0.10% | J2 | 0.6% |
| M | None | None | None | None | 0.65% | 20.00% | 0.15% | M2 | 0.70% |
| P | None | None | None | None | 0.70% | 20.00% | 0.23% | P2 | 0.90% |
| R | None | None | None | None | 0.60% | 20.00% | 0.23% | R2 | 0.80% |
| T | None | $1.00\%^{5}$ | $2.00\%^{3}$ | None | 1.65% | None | 0.23% | | |
| U | None | 1.00%5 | $3.00\%^{4}$ | None | 1.65% | None | 0.23% | | |

Share Classes A2, E2, F2, G2, I2, J2, M2, P2 and R2 Share Classes carry no performance fee and all charges other than management and performance fees remain as shown for the corresponding A, E, F, G, I, J, M, P and R Share Class.

Performance fee

Performance fee benchmark MSCI World (dividends reinvested) Index.

Performance fee mechanism: ESMA compliant Performance Fee Mechanism. The Anniversary Date is 30 June. The very first performance observation period will start on 1 July 2022 and may not end before 30 June 2023. For a complete list of share classes available, go to www.amundi.lu/amundi-funds.

Decreases yearly, reaching zero 4 years after investment. ²Zero after 1 year of investment. ³Decreases yearly, reaching zero 2 years after investment.

⁴Decreases yearly, reaching zero 3 years after investment. ⁵Applies until automatic switching (see page 280)

Global Equity Dynamic Multi Factors

Objective and Investment Policy

Objective

To achieve long-term capital growth.

Investments

The Sub-Fund is a financial product that promotes ESG characteristics pursuant to Article 8 of the Disclosure Regulation.

The Sub-Fund invests mainly in equities of companies around the world. Specifically, the Sub-Fund invests at least 90% of its net assets in equities that are issued by companies that are headquartered, or do substantial business, in developed countries.

There are no currency constraints on these investments.

While complying with the above policies, the Sub-Fund may also invest in other equities, equity-linked instruments and deposits, and may invest up to 10% of net assets in UCITS/ICIs.

The Sub-Fund is actively managed by reference to and seeks to outperform (after applicable fees) the MSCI World (dividend reinvested) Index (the "Benchmark") over the recommended holding period, with lower volatility. The Sub-Fund is mainly exposed to the issuers of the Benchmark, however, the management of the Sub-Fund is discretionary, and will be exposed to issuers not included in the Benchmark. The Sub-Fund monitors risk exposure in relation to the Benchmark however the extent of deviation from the Benchmark is expected to be material. The Benchmark is a broad market index, which does not assess or include its constituents according to environment characteristics and therefore is not aligned with the environmental characteristics promoted by the Sub-Fund.

The Sub-Fund makes use of derivatives to reduce various risks and for efficient portfolio management.

Base currency USD.

Management Process

The investment team actively manages the Sub-Fund's portfolio by using a factor based approach (bottom-up), that aims to select the most attractive equities based on factors such as Momentum, Value, Size, Low Volatility and Quality.

Further, the Sub-Fund seeks to achieve an ESG score of its portfolio greater than that of the Benchmark.

For more information, see the "Sustainable Investing-Taxonomy Regulation" section and the sub-fund's ESG/sustainability annex.

Investment Manager Amundi Asset Management.

Techniques and instruments

Please refer to the section More about Derivatives and Techniques for information regarding the maximum and expected proportions of the Sub-Fund's assets that may be subject to securities financing transactions and total return swaps.

Main Risks

See "Risk Descriptions" for more information. The Sub-Fund may involve above-average volatility and risk of loss.

- Benchmark and Sub-Fund Interest rate performance
- Counterparty
- Credit
- Currency
- Default
- Derivatives
- Equity
- Hedging

- Investment fund
- Liquidity
- Management
- Market
- Operational
- Sustainable Investment
- Use of techniques and instruments

See "Investing in the Sub-Funds" for more information.

Recommended for retail investors

- With a basic knowledge of investing in funds and no or limited experience of investing in the Sub-Fund or similar funds.
- Who understand the risk of losing some or all of the capital invested.
- Seeking to increase the value of their investment over the recommended holding period.
- Qualifies as an equity Sub-Fund for German tax purposes.

Recommended holding period 5 years.

Timing of transactions Requests received and accepted by 14:00 CET on a Business Day will ordinarily be processed at the NAV for that Valuation Day (D). Settlement occurs not later than D+3

Switching in/out Permitted (Group B).

Main Share Classes and Fees

| Class | Entry charge (Max) | Annual Distribution Fee | CDSC (Max) | Exit charge (Max) | Management Fee (Max) | Performance Fee (Max) | Administration Fee (Max) | Share Class | Management Fee (Max) |
|-------|-----------------------|-------------------------------|---------------|-------------------------|-------------------------|--------------------------|-----------------------------|----------------|-------------------------|
| A | 4.50% | None | None | None | 0.70% | 20.00% | 0.23% | A2 | 0.85% |
| В | None | $1.00\%^{5}$ | $4.00\%^{1}$ | None | 0.85% | None | 0.23% | | |
| С | None | 1.00%5 | $1.00\%^{2}$ | None | 0.85% | None | 0.23% | | |
| I | None | None | None | None | 0.25% | 20.00% | 0.15% | I2 | 0.35% |
| J | None | None | None | None | 0.25% | 20.00% | 0.10% | J2 | 0.35% |
| M | None | None | None | None | 0.25% | 20.00% | 0.15% | M2 | 0.35% |
| P | None | None | None | None | 0.55% | 20.00% | 0.23% | P2 | 0.65% |
| R | None | None | None | None | 0.45% | 20.00% | 0.23% | R2 | 0.55% |
| T | None | 1.00%5 | $2.00\%^{3}$ | None | 0.85% | None | 0.23% | | |
| U | None | 1.00%5 | $3.00\%^{4}$ | None | 0.85% | None | 0.23% | | |

Share Classes A2, I2, J2, , P2 and R2 Share Classes carry no performance fee and all charges other than management and performance fees remain as shown for the corresponding A, I, J, P and R Share Class.

Performance fee

Performance fee benchmark: MSCI World (dividend reinvested) Index.

Performance fee mechanism: ESMA compliant Performance Fee Mechanism. The Anniversary Date is 30 June. Exceptionally, the very first performance observation period will start on 1 February 2022 and may not end before 30 June 2023.

¹Decreases yearly, reaching zero 4 years after investment. ²Zero after 1 year of investment. ³Decreases yearly, reaching zero 2 years after investment.

⁴Decreases yearly, reaching zero 3 years after investment. ⁵Applies until automatic switching (see page 280)

European Convertible Bond

Objective and Investment Policy

Objective

To achieve medium- to long-term capital growth.

Investments

The Sub-Fund is a financial product that promotes ESG characteristics pursuant to Article 8 of the Disclosure Regulation.

The Sub-Fund invests mainly in convertible bonds issued by European companies. Investments may include mortgage-backed securities (MBS) and asset-backed securities (ABS).

Specifically, the Sub-Fund invests at least 67% of assets in convertible bonds that are either issued by Europe-based companies (those that are headquartered or do substantial business in Europe), or are exchangeable for equities of these companies. These investments may include synthetic convertible bonds. The Sub-Fund may invest up to 10% of assets in convertible bonds listed in non-OECD countries. There are no rating constraints on these investments.

While complying with the above policies, the Sub-Fund may also invest in other types of bonds, in equities, money market instruments and deposits, and may invest up to 20% of net assets in ABSs and MBSs.

The Sub-Fund's exposure to contingent convertible bonds is limited to 10% of net assets.

Benchmark

The Sub-Fund is actively managed by reference to and seeks to outperform (after applicable fees) the Refinitiv Convertible Europe Focus Hedged EUR Index (the "Benchmark") over the recommended holding period. The Sub-Fund is mainly exposed to the issuers of the Benchmark, however, the management of the Sub-Fund is discretionary, and will be exposed to issuers not included in the Benchmark. The Sub-Fund monitors risk exposure in relation to the Benchmark however the extent of deviation from the Benchmark is expected to be material. The Benchmark is a broad market index, which does not assess or include its constituents according to environment characteristics and therefore is not aligned with the environmental characteristics promoted by the Sub-Fund.

Derivatives

The Sub-Fund makes use of derivatives to reduce various risks and for efficient portfolio management. The Sub-Fund may use credit derivatives (up to 40% of assets).

Base currency EUR.

Management Process

The investment team chooses securities based on an intrinsic value analysis (bottom-up), then monitors the sensitivity of the portfolio to equity and credit markets according to their market expectations (top-down). The investment team actively manages market and risk exposure with the goal of optimising the asymmetric risk/return profile of the fund.

Further, the Sub-Fund seeks to achieve an ESG score of its portfolio greater than that of the Benchmark.

For more information, see the "Sustainable Investing–Taxonomy Regulation" section and the sub-fund's ESG/sustainability annex

Investment Manager Amundi Asset Management.

Techniques and instruments

Please refer to the section More about Derivatives and Techniques for information regarding the maximum and expected proportions of the Sub-Fund's assets that may be subject to securities financing transactions and total return swaps.

Main Risks

See "Risk Descriptions" for more information.

- Contingent convertible bonds (Cocos)
- Counterparty
- Credit
- Currency
- Default
- Derivatives
- EquityHedging
- High Yield
- Interest rate

- Investment fund
- Liquidity
- Management
- Market
- MBS/ABS
- Operational
- Prepayment and extension
- Sustainable Investment
- Use of techniques and instruments

Risk management method Commitment.

Planning Your Investment

See "Investing in the Sub-Funds" for more information.

Recommended for retail investors

- With a basic knowledge of investing in funds and no or limited experience of investing in the Sub-Fund or similar funds.
- Who understand the risk of losing some or all of the capital invested.
- Seeking to increase the value of their investment over the recommended holding period.

Recommended holding period 4 years.

Timing of transactions Requests received and accepted by 14:00 CET on a Business Day will ordinarily be processed at the NAV for that Valuation Day (D). Settlement occurs not later than D+3

Switching in/out Permitted (Group A).

Main Share Classes and Fees

| Class | Entry charge (Max) | Annual Distribution Fee | CDSC (Max) | Exit charge (Max) | Management Fee (Max) | Performance Fee (Max) | Administration Fee (Max) | Share Class | Management Fee (Max) |
|-------|-----------------------|-------------------------------|---------------|-------------------------|-------------------------|--------------------------|-----------------------------|----------------|-------------------------|
| A | 4.50% | None | None | None | 1.20% | 20.00% | 0.23% | A2 | 1.30% |
| В | None | 1.00%5 | $4.00\%^{1}$ | None | 1.30% | None | 0.23% | | |
| С | None | $1.00\%^{5}$ | $1.00\%^{2}$ | None | 1.30% | None | 0.23% | | |
| Е | 4.00% | None | None | None | 1.05% | 20.00% | 0.23% | E2 | 1.20% |
| F | None | None | None | None | 1.70% | 20.00% | 0.23% | F2 | 1.85% |
| G | 3.00% | 0.20% | None | None | 1.20% | 20.00% | 0.23% | G2 | 1.35% |
| I | None | None | None | None | 0.50% | 20.00% | 0.15% | I2 | 0.60% |
| J | None | None | None | None | 0.50% | 20.00% | 0.10% | J2 | 0.60% |
| M | None | None | None | None | 0.45% | 20.00% | 0.15% | M2 | 0.50% |
| P | None | None | None | None | 0.45% | 20.00% | 0.23% | P2 | 0.55% |
| R | None | None | None | None | 0.50% | 20.00% | 0.23% | R2 | 0.60% |
| T | None | 1.00%5 | $2.00\%^{3}$ | None | 1.30% | None | 0.23% | | |
| U | None | 1.00%5 | $3.00\%^{4}$ | None | 1.30% | None | 0.23% | | |

Share Classes A2, E2, F2, G2, I2, J2, M2, P2 and R2 Share Classes carry no performance fee and all charges other than management and performance fees remain as shown for the corresponding A, E, F, G, I, J, M, P and R Share Class.

Performance fee

Performance fee benchmark Refinitiv Convertible Europe Focus Hedged EUR Index.

Performance fee mechanism: ESMA compliant Performance Fee Mechanism. The Anniversary Date is 30 June. The very first performance observation period will start on 1 July 2022 and may not end before 30 June 2023. For a complete list of share classes available, go to www.amundi.lu/amundi-funds

¹Decreases yearly, reaching zero 4 years after investment. ²Zero after 1 year of investment. ³Decreases yearly, reaching zero 2 years after investment.

⁴Decreases yearly, reaching zero 3 years after investment. ⁵Applies until automatic switching (see page 280)

Montpensier Global Convertible Bond

Objective and Investment Policy

Objective

To achieve medium- to long-term capital growth.

Investments

The Sub-Fund is a financial product that promotes ESG characteristics pursuant to Article 8 of the Disclosure Regulation.

The Sub-Fund invests mainly in convertible bonds of companies around the world. The Sub-Fund seeks to eliminate the effects of most currency exchange differences for investments in non-euro denominated securities (currency hedging).

Specifically, the Sub-Fund invests at least 67% of assets in convertible bonds. There are no rating constraints on these investments.

While complying with the above policies, the Sub-Fund may also invest in other types of bonds, in money market instruments, in deposits, and in the following up to these percentages of net assets:

- equities and equity-linked instruments: 10%
- UCITS/UCIs: 10%

The Sub-Fund's exposure to contingent convertible bonds is limited to 10% of net assets.

Benchmark

The Sub-Fund is actively managed by reference to and seeks to outperform (after applicable fees) the Refinitiv Global Focus Hedged Convertible Bond Index EUR (the "Benchmark") over the recommended holding period. The Sub-Fund is mainly exposed to the issuers of the Benchmark, however, the management of the Sub-Fund is discretionary, and will be exposed to issuers not included in the Benchmark. The Sub-Fund monitors risk exposure in relation to the Benchmark however the extent of deviation from the Benchmark is expected to be material. The Benchmark is a broad market index, which does not assess or include its constituents according to environment characteristics and therefore is not aligned with the environmental characteristics promoted by the Sub-Fund.

Derivatives

The Sub-Fund may use derivatives for hedging and efficient portfolio management.

Base currency EUR.

Management Process

The Sub-Fund integrates Sustainability Factors in its investment process as outlined in more detail in section "Sustainable Investing" of the Prospectus. The investment team chooses securities based on an intrinsic value analysis (bottom-up), then monitors the sensitivity of the portfolio to equity and credit markets according to their market expectations (top-down). The investment team actively manages market and risk exposure with the goal of optimising the asymmetric risk/retum profile of the fund. Further, all the convertible bonds held in Sub-Fund portfolio are included in the investable ESG universe determined by Montpensier Finance, based on the implementation of its 4-step exclusion process, implemented at the underlying equity level:

- 1. Exclusions lists extended to most controversial business activities;
- Exclusion of 'CCC' MSCI rated companies, and also red flagged companies for their involvement in very severe ESG controversies;
- 3. An analysis of companies' governance practices through Montpensier Governance Flag (MGF) methodology, a method aimed at assessing the alignment of interests between management, shareholders and more generally all stakeholders:
- 4. An impact assessment on environment and society for core activities of companies through the Montpensier Industry Contributor (MIC) methodology, based on the 17 UN SDGs, using a Best in Class approach. This analysis allows us to determine the positioning of companies on environmental and social aspects, taking into account their sector of activity and the progress of companies.

All the convertible bonds held in Sub-Fund portfolio are analysed under Montpensier Finance proprietary methodology and therefore qualify for the following ratings:

- MGF: Watchlist or Pass
- MIC: Positive or Neutral".

In accordance with its objective and investment policy, the Sub-Fund promotes environmental characteristics within the meaning of article 6 of Taxonomy Regulation and may partially invest in economic activities that contribute to one or several environmental objective(s) prescribed in Article 9 of the Taxonomy Regulation.

While the Sub-Fund may already hold investments in economic activities that qualify as Sustainable Activities without being currently committed to a minimum proportion, the Management Company is making its best efforts to disclose such proportion of investments in Sustainable Activities as soon as reasonably practicable after the entry into force of the Regulatory Technical Standards with regards to the content and presentation of disclosures pursuant to Articles 8(4), 9(6) and 11(5) of SFDR, as amended by the Taxonomy Regulation.

Notwithstanding the above, the "do no significant harm" principle applies only to those investments underlying the sub-fund that take into account the EU criteria for environmentally sustainable economic activities. The investments underlying the remaining portion of this sub-fund do not take into account the EU criteria for environmentally sustainable economic activities.

More information on the Taxonomy Regulation and this Sub-Fund is available in the section 'Sustainable Investing –Taxonomy Regulation' in the prospectus.

Investment Manager Montpensier Finance.

Techniques and instruments

Please refer to the section More about Derivatives and Techniques for information regarding the maximum and expected proportions of the Sub-Fund's assets that may be subject to securities financing transactions and total return swaps

Main Risks

See "Risk Descriptions" for more information.

- Contingent convertible bonds
 Interest rate (Cocos)
- Counterparty
- Credit
- Currency
- Default
- Derivatives Equity
- Hedging High Yield

- Investment fund
- Liquidity
- Management
- Market
- Operational
- Prepayment and extension
- Sustainable Investment
- · Use of techniques and
- instruments

Risk management method Commitment.

Planning Your Investment

See "Investing in the Sub-Funds" for more information.

Recommended for retail investors

- With a basic knowledge of investing in funds and no or limited experience of investing in the Sub-Fund or similar funds.
- Who understand the risk of losing some or all of the capital
- Seeking to increase the value of their investment over the recommended holding period.

Recommended holding period 5 years.

Timing of transactions Requests received and accepted by 14:00 CET on a Business Day will ordinarily be processed at the NAV for that Valuation Day (D). Settlement occurs not later than D+3

Switching in/out Permitted (Group B).

Main Share Classes and Fees

| Class | Entry charge (Max) | Annual Distribution Fee | CDSC (Max) | Exit charge (Max) | Management Fee (Max) | Performance Fee (Max) | Administration Fee (Max) | Share Class | Management Fee (Max) |
|-------|-----------------------|-------------------------------|---------------|-------------------------|-------------------------|--------------------------|-----------------------------|----------------|-------------------------|
| A | 4.50% | None | None | None | 1.20% | 20.00% | 0.20% | A2 | 1.30% |
| В | None | $1.00\%^{5}$ | $4.00\%^{1}$ | None | 1.30% | None | 0.20% | | |
| C | None | 1.00%5 | $1.00\%^{2}$ | None | 1.30% | None | 0.20% | | |
| Е | 4.00% | None | None | None | 1.05% | 20.00% | 0.20% | E2 | 1.20% |
| F | None | None | None | None | 1.70% | 20.00% | 0.20% | F2 | 1.85% |
| G | 3.00% | 0.20% | None | None | 1.20% | 20.00% | 0.20% | G2 | 1.35% |
| I | None | None | None | None | 0.65% | 20.00% | 0.10% | I2 | 0.75% |
| J | None | None | None | None | 0.65% | 20.00% | 0.06% | J2 | 0.75% |
| M | None | None | None | None | 0.55% | 20.00% | 0.10% | M2 | 0.60% |
| P | None | None | None | None | 0.45% | 20.00% | 0.20% | P2 | 0.55% |
| R | None | None | None | None | 0.65% | 20.00% | 0.20% | R2 | 0.75% |
| T | None | $1.00\%^{5}$ | $2.00\%^{3}$ | None | 1.30% | None | 0.20% | | |
| U | None | 1.00%5 | 3.00%4 | None | 1.30% | None | 0.20% | | |

Share Classes A2, E2, F2, G2, I2, J2, M2, P2 and R2 Share Classes carry no performance fee and all charges other than management and performance fees remain as shown for the corresponding A, E, F, G, I, J, M, P and R Share Class.

Performance fee benchmark Refinitiv Global Focus Hedged Convertible Bond Index EUR

Performance fee mechanism: ESMA compliant Performance Fee Mechanism. The Anniversary Date is 31 December. Exceptionally, the very first performance observation period started on 1 December 2021 and may not end before 31 December 2022.

Decreases yearly, reaching zero 4 years after investment. ²Zero after 1 year of investment ³Decreases yearly, reaching zero 2 years after investment.

⁴Decreases yearly, reaching zero 3 years after investment. ⁵Applies until automatic switching (see page 280)

Euro Aggregate Bond

Objective and Investment Policy

Objective

To achieve a combination of income and capital growth (total return).

Investments

The Sub-Fund is a financial product that promotes ESG characteristics pursuant to Article 8 of the Disclosure Regulation.

The Sub-Fund invests mainly in debt instruments (bonds and money market instruments) that are denominated in euro. Investments may include mortgage-backed securities (MBS).

Specifically, the Sub-Fund invests at least 67% of assets in euro-denominated instruments. These are:

- debt instruments issued by Eurozone governments or state agencies, or by supranational entities such as the World Bank
- investment-grade corporate debt instruments
- MBS (up to 20% of its net assets)

The Sub-Fund invests at least 50% of net assets in bonds denominated in euro

While complying with the above policies, the Sub-Fund may also invest in other types of debt instruments, in deposits, and in the following up to these percentages of net assets:

- convertible bonds: 25%
- equities and equity-linked instruments: 10%
- UCITS/UCIs: 10%

The Sub-Fund's exposure to contingent convertible bonds is limited to 10% of net assets.

Benchmark

The Sub-Fund is actively managed by reference to and seeks to outperform (after applicable fees) the Bloomberg Euro Aggregate (E) Index (the "Benchmark") over the recommended holding period. The Sub-Fund is mainly exposed to the issuers of the Benchmark, however, the management of the Sub-Fund is discretionary, and will be exposed to issuers not included in the Benchmark. The Sub-Fund monitors risk exposure in relation to the Benchmark however the extent of deviation from the Benchmark is expected to be significant.

Derivatives

The Sub-Fund makes use of derivatives to reduce various risks and for efficient portfolio management. The Sub-Fund may use credit derivatives (up to 40% of net assets).

Base currency EUR

Management Process

The investment team analyses interest rates and economic trends (top-down) to identify the bond market segment that appear likely to offer the best risk-adjusted returns. The investment team then uses both technical and fundamental analysis, including credit analysis, to select issuers and securities (bottom-up) and to construct a diversified portfolio.

Further, the Sub-Fund seeks to achieve an ESG score of its portfolio greater than that of the investment universe.

For more information, see the "Sustainable Investing–Taxonomy Regulation" section and the sub-fund's ESG/sustainability annex.

Investment Manager Amundi Asset Management.

Techniques and instruments

Please refer to the section More about Derivatives and Techniques for information regarding the maximum and expected proportions of the Sub-Fund's assets that may be subject to securities financing transactions and total return swaps.

Main Risks

See "Risk Descriptions" for more information. The Sub-Fund may involve above-average volatility and risk of loss.

- Contingent convertible bonds (Cocos)
- Counterparty
- Credit
- Currency
- Default
- Derivatives
- Hedging
- High YieldInterest rate

- Investment fund
- Liquidity
- Management
- Market
- MBS/ABS
- Operational
- Prepayment and extension
- Sustainable Investment
- Use of techniques and instruments

See "Investing in the Sub-Funds" for more information.

Recommended for retail investors

- With a basic knowledge of investing in funds and no or limited experience of investing in the Sub-Fund or similar funds.
- Who understand the risk of losing some or all of the capital invested.
- Seeking to increase the value of their investment and provide income over the recommended holding period.

Recommended holding period 3 years.

Timing of transactions Requests received and accepted by 14:00 CET on a Business Day will ordinarily be processed at the NAV for that Valuation Day (D). Settlement occurs not later than D+3

Switching in/out Permitted (Group A)

Main Share Classes and Fees

| Class | Entry charge (Max) | Annual Distribution Fee | CDSC (Max) | Exit charge (Max) | Management Fee (Max) | Performance Fee (Max) | Administration Fee (Max) | Share Class | Management Fee (Max) |
|-------|--------------------|-------------------------------|---------------|-------------------------|-------------------------|--------------------------|-----------------------------|----------------|-------------------------|
| A | 4.50% | None | None | None | 0.80% | 20.00% | 0.23% | A2 | 0.90% |
| В | None | 1.00%5 | $4.00\%^{1}$ | None | 0.90% | None | 0.23% | | |
| С | None | 1.00%5 | $1.00\%^{2}$ | None | 0.90% | None | 0.23% | | |
| Е | 4.00% | None | None | None | 0.55% | 20.00% | 0.23% | E2 | 0.70% |
| F | None | None | None | None | 1.20% | 20.00% | 0.23% | F2 | 1.35% |
| G | 3.00% | 0.20% | None | None | 0.70% | 20.00% | 0.23% | G2 | 0.85% |
| I | None | None | None | None | 0.35% | 20.00% | 0.15% | I2 | 0.40% |
| J | None | None | None | None | 0.35% | 20.00% | 0.10% | J2 | 0.40% |
| M | None | None | None | None | 0.40% | 20.00% | 0.15% | M2 | 0.45% |
| P | None | None | None | None | 0.45% | 20.00% | 0.23% | P2 | 0.55% |
| R | None | None | None | None | 0.35% | 20.00% | 0.23% | R2 | 0.45% |
| T | None | 1.00%5 | $2.00\%^{3}$ | None | 0.90% | None | 0.23% | | |
| U | None | $1.00\%^{5}$ | $3.00\%^{4}$ | None | 0.90% | None | 0.23% | | |

Share Classes A2, E2, F2, G2, I2, J2, M2, P2 and R2 Share Classes carry no performance fee and all charges other than management and performance fees remain as shown for the corresponding A, E, F, G, I, J, M, P and R Share Class.

Performance fee

Performance fee benchmark Bloomberg Euro Aggregate (E) Index.

Performance fee mechanism: ESMA compliant Performance Fee Mechanism. The Anniversary Date is 30 June. The very first performance observation period will start on 1 July 2022 and may not end before 30 June 2023.

¹Decreases yearly, reaching zero 4 years after investment. ²Zero after 1 year of investment. ³Decreases yearly, reaching zero 2 years after investment. ³Pecreases yearly, reaching zero 3 years after investment. ⁵Applies until automatic switching (see page 280)

Euro Corporate ESG Bond

(named "Euro Corporate Bond" until 14 March 2024)

Objective and Investment Policy

Objective

To achieve a combination of income and capital growth (total return). Investments.

The sub-fund is managed in consideration to a number of ESG themes in such areas as community involvement and human rights, carbon footprint reduction and other such themes. The sub-fund aims to outperform its benchmark at least in two of those themes.

Investments

The Sub-Fund is a financial product that promotes ESG characteristics pursuant to Article 8 of the Disclosure Regulation.

As from 15 March 2024, the Sub-Fund invests at least 67% of net assets in investment-grade corporate and government bonds.

Specifically, the Sub-Fund invests at least 90% of net assets in eurodenominated corporate and government bonds of issuers in OECD countries, with a minimum of 50% of net assets issued by corporate entities

The Sub-Fund may also invest in bonds in currencies other than the euro, provided that these are principally hedged back to euro.

While complying with the above policies, the Sub-Fund may also invest in other types of bonds, in money market instruments, in deposits, and in the following up to these percentages of net assets:

- convertible bonds: 25%
- equities and equity-linked instruments: 10%
- UCITS/UCIs: 10%

The Sub-Fund's exposure to contingent convertible bonds is limited to 10% of net assets.

Benchmark

The Sub-Fund is actively managed by reference to and seeks to outperform (after applicable fees) the Bloomberg Euro-Agg Corporates (E) Index (the "Benchmark") over the recommended holding period. The Sub-Fund is mainly exposed to the issuers of the Benchmark, however, the management of the Sub-Fund is discretionary, and will be exposed to issuers not included in the Benchmark. The Sub-Fund monitors risk exposure in relation to the Benchmark however the extent of deviation from the Benchmark is expected to be significant. The Benchmark is a broad market index, which does not assess or include its constituents according to environment characteristics and therefore is not aligned with the environmental characteristics promoted by the Sub-Fund.

Derivatives

The Sub-Fund may use derivatives for hedging and efficient portfolio management.

The Sub-Fund may use credit derivatives (up to 40% of net assets).

Base currency EUR.

Management Process

The investment team analyses interest rate and economic trends (top-down) to identify geographic areas and sectors that appear likely to offer the best risk-adjusted returns. The investment team then uses both technical and fundamental analysis, including credit analysis, to select sectors and securities (bottom-up) and to construct a highly diversified portfolio.

Further, the Sub-Fund seeks to achieve an ESG score of its portfolio greater than that of the Benchmark

For more information, see the "Sustainable Investing–Taxonomy Regulation" section and the sub-fund's ESG/sustainability annex

Investment Manager Amundi Asset Management.

Techniques and instruments

Please refer to the section More about Derivatives and Techniques for information regarding the maximum and expected proportions of the Sub-Fund's assets that may be subject to securities financing transactions and total return swaps.

Main Risks

See "Risk Descriptions" for more information. The Sub-Fund may involve above-average volatility and risk of loss.

- Contingent convertible bonds (Cocos)
- Counterparty
- Credit
- Currency
- Default
- Derivatives
- Hedging
- High Yield
- Interest rate

- Investment fund
- Liquidity
- Management
- Market
- Operational
- Prepayment and extension
- Sustainable Investment
- Use of techniques and instruments

Risk management method Commitment.

See "Investing in the Sub-Funds" for more information.

Recommended for retail investors

- With a basic knowledge of investing in funds and no or limited experience of investing in the Sub-Fund or similar funds.
- Who understand the risk of losing some or all of the capital invested.
- Seeking to increase the value of their investment and provide income over the recommended holding period.

Recommended holding period 3 years.

Timing of transactions Requests received and accepted by 14:00 CET on a Business Day will ordinarily be processed at the NAV for that Valuation Day (D). Settlement occurs not later than D+3

Switching in/out Permitted (Group A)

Main Share Classes and Fees

| Class | Entry charge (Max) | Annual Distribution Fee | CDSC (Max) | Exit charge (Max) | Management Fee (Max) | Performance Fee (Max) | Administration Fee (Max) | Share Class | Management Fee (Max) |
|-------|-----------------------|-------------------------------|---------------|-------------------------|-------------------------|--------------------------|-----------------------------|----------------|-------------------------|
| A | 4.50% | None | None | None | 0.80% | 20.00% | 0.23% | A2 | 0.90% |
| В | None | 1.00%5 | $4.00\%^{1}$ | None | 0.90% | None | 0.23% | | |
| С | None | 1.00%5 | $1.00\%^{2}$ | None | 0.90% | None | 0.23% | | |
| Е | 4.00% | None | None | None | 0.55% | 20.00% | 0.23% | E2 | 0.70% |
| F | None | None | None | None | 1.20% | 20.00% | 0.23% | F2 | 1.35% |
| G | 3.00% | 0.20% | None | None | 0.70% | 20.00% | 0.23% | G2 | 0.85% |
| I | None | None | None | None | 0.35% | 20.00% | 0.15% | I2 | 0.40% |
| J | None | None | None | None | 0.35% | 20.00% | 0.10% | J2 | 0.40% |
| M | None | None | None | None | 0.40% | 20.00% | 0.15% | M2 | 0.45% |
| P | None | None | None | None | 0.45% | 20.00% | 0.23% | P2 | 0.55% |
| R | None | None | None | None | 0.35% | 20.00% | 0.23% | R2 | 0.45% |
| T | None | $1.00\%^{5}$ | $2.00\%^{3}$ | None | 0.90% | None | 0.23% | | |
| U | None | 1.00%5 | 3.00%4 | None | 0.90% | None | 0.23% | | |

Share Classes A2, E2, F2, G2, I2, J2, M2, P2 and R2 Share Classes carry no performance fee and all charges other than management and performance fees remain as shown for the corresponding A, E, F, G, I, J, M, P and R Share Class.

Performance fee

Performance fee benchmark Bloomberg Euro-Agg Corporates (E) Index.

Performance fee mechanism: ESMA compliant Performance Fee Mechanism. The Anniversary Date is 31 December. Exceptionally, the very first performance observation period started on 1 December 2021 and may not end before 31 December 2022.

¹Decreases yearly, reaching zero 4 years after investment. ²Zero after 1 year of investment. ³Decreases yearly, reaching zero 2 years after investment. ⁴Decreases yearly, reaching zero 3 years after investment. ⁵Applies until automatic switching (see page 280)

Euro Corporate Short Term Impact Green Bond

(named "Euro Corporate Short Term Green Bond" until 14 March 2024)

Objective and Investment Policy

Objective

Seeks to increase the value of your investment and to provide income over the recommended holding period through investment in Sustainable Investments pursuant to Article 9 of the Disclosure Regulation.

Investments

The Sub-Fund invests at least 66% of its net assets in a diversified portfolio of Investment Grade "Green Bonds" issued by companies around the world, denominated in EUR or other OECD Currencies. Specifically, the Sub-Fund invests at least 50% of assets in bonds that are denominated in Euro. "Green Bonds" are defined as debt securities and instruments which fund eligible projects meeting the criteria and guidelines of the Green Bond Principles (as published by the ICMA).

The Sub-Fund may invest up to 30% in emerging markets bonds.

The Sub-Fund's average interest rate duration will be in the range of -2 and +3.

Whilst the investment manager aims to invest in ESG Rated securities not all investments of the SubFund will have an ESG rating and in any event such investments will not be more than 10% of the Sub-Fund.

While complying with the above policies, the Sub-Fund may also invest in bonds issued by companies, governments or institutions from any country that are denominated in any currency, in money market instruments and in deposits (for treasury purposes and in case of unfavourable market conditions), and in the following assets up to these percentages of net assets:

- convertible bonds: 5% - ABSs and MBSs: 10%

- equities and equity-linked instruments: 10%

- UCITS/UCIs 10%

Non-euro investments are aimed to be hedged against the euro.

The Sub-Fund's exposure to contingent convertible bonds is limited to 10% of net assets.

Benchmark

The Sub-Fund is actively managed and uses the Euro Short Term Rate Index + 1% (ESTER + 1%) (the "Benchmark") a posteriori as an indicator for assessing the Sub-Fund's performance and, as regards the performance fee, as a benchmark used by relevant share classes, for calculating the performance fees. There are no constraints relative to any such Benchmark restraining portfolio construction.

Derivatives

The Sub-Fund makes use of derivatives to reduce various risks, for efficient portfolio management and as a way to gain exposure (long or short) to various assets, markets or other investment opportunities (including derivatives which focus on credit). The Sub-Fund may use credit derivatives (up to 40% of net assets).

Base currency EUR.

Management Process

The Sub-Fund's sustainable investment is focused primarily on climate and environmental objectives by investing in Green Bonds, which fund eligible projects meeting the criteria and guidelines of the Green Bond Principles (as published by the ICMA).

The investment process identifies the best opportunities both in terms of financial prospects as well as their ESG, in particular environmental,

characteristics. The Sub-Fund integrates Sustainability Factors in its investment process as outlined in more detail in section "Sustainable Investing" of the Prospectus.

The selection of securities through the use of Amundi's ESG rating methodology and the evaluation of their contribution to environmental objectives aims to avoid adverse impacts of investment decisions on Sustainability Factors associated with the environmental nature of the Sub-Fund. In addition to using the Amundi ESG rating, the ESG investment research team assesses, to the extent available:

- (i) Any third party opinion or other certification, such as Climate Bond (CBI) certificates;
- (ii) Whether the issuer faces severe ESG controversies; and
- (iii) Whether the projects to be financed by the green bond contribute to wider efforts by the issuer to favour the energy and/or environmental transition

Further, the Sub-Fund seeks to achieve an ESG score of its portfolio greater than that of its investment universe.

While the Sub-Fund may already hold investments in economic activities that qualify as Sustainable Activities without being currently committed to a minimum proportion, the Management Company is making its best efforts to disclose such proportion of investments in Sustainable Activities as soon as reasonably practicable after the entry into force of the Regulatory Technical Standards with regards to the content and presentation of disclosures pursuant to Articles 8(4), 9(6) and 11(5) of SFDR, as amended by the Taxonomy Regulation.

Notwithstanding the above, the "do no significant harm" principle applies only to those investments underlying the sub-fund that take into account the EU criteria for environmentally sustainable economic activities. The investments underlying the remaining portion of this sub-fund do not take into account the EU criteria for environmentally sustainable economic activities.

More information on the Taxonomy Regulation and this Sub-Fund is available in the section 'Sustainable Investing –Taxonomy Regulation' in the prospectus.

Investment Manager Amundi Asset Management.

Techniques and instruments

Please refer to the section More about Derivatives and Techniques for information regarding the maximum and expected proportions of the Sub-Fund's assets that may be subject to securities financing transactions and total return swaps.

Main Risks

See "Risk Descriptions" for more information. The Sub-Fund may involve above-average volatility and risk of loss.

- Collateral management
- Contingent convertible bonds (Cocos)
- Counterparty
- Credit
- Default
- Derivatives
- Hedging
- High Yield
- Interest rate

- Emerging Markets
- Liquidity
- Management
- Market
- MBS/ABS
- Operational
- Prepayment and extension
- Sustainable Investment
- Use of techniques and instruments

Risk management method Commitment.

⁶ New percentage as from 15 March 2024

¹¹² Amundi Funds SICAV

See "Investing in the Sub-Funds" for more information.

Recommended for retail investors

- With a basic knowledge of investing in funds and no or limited experience of investing in the Sub-Fund or similar funds.
- Who understand the risk of losing some or all of the capital invested.
- Seeking to increase the value of their investment and provide income over the recommended holding period.

Recommended holding period 18 months.

Timing of transactions Requests received and accepted by 14:00 CET on a Business Day will ordinarily be processed at the NAV for that Valuation Day (D). Settlement occurs not later than D+3

Switching in/out Permitted (Group A).

Main Share Classes and Fees

| Class | Entry charge (Max) | Annual Distribution Fee | CDSC (Max) | Exit charge (Max) | Management Fee (Max) | Performance Fee (Max) | Administration Fee (Max) | Share Class | Management Fee (Max) |
|-------|-----------------------|-------------------------------|---------------|-------------------------|-------------------------|--------------------------|-----------------------------|----------------|-------------------------|
| A | 4.50% | None | None | None | 0.40% | 20.00% | 0.15% | A2 | 0.50% |
| В | None | $1.00\%^{5}$ | $4.00\%^{1}$ | None | 0.50% | None | 0.15% | | |
| С | None | 1.00%5 | $1.00\%^{2}$ | None | 0.50% | None | 0.15% | | |
| Е | 4.00% | None | None | None | 0.40% | 20.00% | 0.15% | E2 | 0.50% |
| F | None | None | None | None | 0.95% | 20.00% | 0.15% | F2 | 1.05% |
| G | 3.00% | 0.15% | None | None | 0.40% | 20.00% | 0.15% | G2 | 0.50% |
| I | None | None | None | None | 0.20% | 20.00% | 0.15% | I2 | 0.25% |
| J | None | None | None | None | 0.20% | 20.00% | 0.10% | J2 | 0.25% |
| M | None | None | None | None | 0.25% | 20.00% | 0.15% | M2 | 0.30% |
| P | None | None | None | None | 0.30% | 20.00% | 0.15% | P2 | 0.35% |
| R | None | None | None | None | 0.20% | 20.00% | 0.15% | R2 | 0.25% |
| T | None | 1.00%5 | $2.00\%^{3}$ | None | 0.50% | None | 0.15% | | |
| U | None | $1.00\%^{5}$ | 3.00%4 | None | 0.50% | None | 0.15% | | |

Share Classes A2, E2, F2, G2, I2, J2, M2, P2 and R2 Share Classes carry no performance fee and all charges other than management and performance fees remain as shown for the corresponding A, E, F, G, I, J, M, P and R Share Class.

Performance fee

Performance fee benchmark Euro Short Term Rate + 1% Index (ESTER + 1%).

Performance fee mechanism: ESMA compliant Performance Fee Mechanism. The Anniversary Date is 30 June. The very first performance observation period will start on 1 July 2022 and may not end before 30 June 2023.

¹Decreases yearly, reaching zero 4 years after investment. ²Zero after 1 year of investment. ³Decreases yearly, reaching zero 2 years after investment.

⁴Decreases yearly, reaching zero 3 years after investment. ⁵Applies until automatic switching (see page 280)

Euro Government Bond

Objective and Investment Policy

Objective

To achieve a combination of income and capital growth (total return).

Investments

The Sub-Fund invests mainly in bonds issued by governments in the Furozone

Specifically, the Sub-Fund invests at least 51% of assets in bonds that are denominated in euro and are issued or guaranteed by any member state of the Eurozone. There are no rating or currency constraints on these investments

While complying with the above policies, the Sub-Fund may also invest in other types of bonds, in money market instruments, in deposits, and in the following up to these percentages of net assets:

- convertible bonds: 25%
- equities and equity-linked instruments: 10%
- UCITS/UCIs: 10%

Non-euro investments are aimed to be hedged against the euro.

Benchmark

The Sub-Fund is actively managed by reference to and seeks to outperform (after applicable fees) the JP Morgan EMU Government Bond Investment Grade Index (the "Benchmark") over the recommended holding period. The Sub-Fund is mainly exposed to the issuers of the Benchmark, however, the management of the Sub-Fund is discretionary, and will be exposed to issuers not included in the Benchmark. The Sub-Fund monitors risk exposure in relation to the Benchmark however the extent of deviation from the Benchmark is expected to be significant.

Derivatives

The Sub-Fund makes use of derivatives to reduce various risks, for efficient portfolio management and as a way to gain exposure (long or short) to various assets, markets or other investment opportunities (including derivatives which focus on interest rates, volatility and inflation). The Sub-Fund may use governmental credit default swaps (up to 40% of net assets).

Base currency EUR

Management Process

The Sub-Fund integrates Sustainability Factors in its investment process and takes into account principal adverse impacts of investment decisions on Sustainability Factors as outlined in more detail in section "Sustainable Investing" of the Prospectus. The investment team analyses interest rates and economic trends (top-down) to identify the strategies that appear likely to offer the best risk-adjusted returns. The investment team then uses both technical and fundamental analysis, including credit analysis, to select issuers and securities (bottom-up) and to construct a high quality government bond portfolio.

Given the Sub-Funds' investment focus, the investment manager of the Sub-Fund does not integrate a consideration of environmentally sustainable economic activities (as prescribed in the Taxonomy Regulation) into the investment process for the Sub-Fund. Therefore, for the purpose of the Taxonomy Regulation, it should be noted that the investments underlying the Sub-Fund do not take into account the EU criteria for environmentally sustainable economic activities.

Investment Manager Amundi Asset Management.

Techniques and instruments

Please refer to the section More about Derivatives and Techniques for information regarding the maximum and expected proportions of the Sub-Fund's assets that may be subject to securities financing transactions and total return swaps.

Main Risks

See "Risk Descriptions" for more information. The Sub-Fund may involve above-average volatility and risk of loss.

- Counterparty
- Credit
- Default
- Derivatives
- Hedging
- Interest rate
- Investment fund
- Liquidity
- Management
- Market
- Operational
- Prepayment and extension
- Sustainable Investment
- Use of techniques and instruments

Risk management method Commitment.

Planning Your Investment

See "Investing in the Sub-Funds" for more information.

Recommended for retail investors

- With a basic knowledge of investing in funds and no or limited experience of investing in the Sub-Fund or similar funds.
- Who understand the risk of losing some or all of the capital invested
- Seeking to increase the value of their investment and provide income over the recommended holding period.

Recommended holding period 3 years.

Timing of transactions Requests received and accepted by 14:00 CET on a Business Day will ordinarily be processed at the NAV for that Valuation Day (D). Settlement occurs not later than D+3

Switching in/out Permitted (Group A).

Main Share Classes and Fees

| Class | Entry charge (Max) | Annual Distribution Fee | CDSC (Max) | Exit charge (Max) | Management Fee (Max) | Performance Fee (Max) | Administration Fee (Max) | Share Class | Management Fee (Max) |
|-------|-----------------------|-------------------------------|---------------|----------------------|-------------------------|--------------------------|-----------------------------|----------------|-------------------------|
| A | 4.50% | None | None | None | 0.70% | 20.00% | 0.23% | A2 | 0.80% |
| В | None | $1.00\%^{5}$ | $4.00\%^{1}$ | None | 0.90% | None | 0.23% | | |
| С | None | $1.00\%^{5}$ | $1.00\%^{2}$ | None | 0.90% | None | 0.23% | | |
| Е | 4.00% | None | None | None | 0.45% | 20.00% | 0.23% | E2 | 0.60% |
| F | None | None | None | None | 1.10% | 20.00% | 0.23% | F2 | 1.25% |
| G | 3.00% | 0.20% | None | None | 0.60% | 20.00% | 0.23% | G2 | 0.75% |
| I | None | None | None | None | 0.35% | 20.00% | 0.15% | I2 | 0.40% |
| J | None | None | None | None | 0.35% | 20.00% | 0.10% | J2 | 0.40% |
| M | None | None | None | None | 0.35% | 20.00% | 0.15% | M2 | 0.40% |
| P | None | None | None | None | 0.30% | 20.00% | 0.23% | P2 | 0.40% |
| R | None | None | None | None | 0.35% | 20.00% | 0.23% | R2 | 0.40% |
| T | None | 1.00%5 | $2.00\%^{3}$ | None | 0.90% | None | 0.23% | | |
| U | None | $1.00\%^{5}$ | $3.00\%^{4}$ | None | 0.90% | None | 0.23% | | |

Share Classes A2, E2, F2, G2, I2, J2, M2, P2 and R2 Share Classes carry no performance fee and all charges other than management and performance fees remain as shown for the corresponding A, E, F, G, I, J, M, P and R Share Class.

Performance fee

Performance fee benchmark JP Morgan EMU Government Bond Investment Grade Index.

Performance fee mechanism: ESMA compliant Performance Fee Mechanism. The Anniversary Date is 30 June. The very first performance observation period will start on 1 July 2022 and may not end before 30 June 2023.

¹Decreases yearly, reaching zero 4 years after investment. ²Zero after 1 year of investment. ³Decreases yearly, reaching zero 2 years after investment. ⁴Decreases yearly, reaching zero 3 years after investment. ⁵Applies until automatic switching (see page 280)

Euro Inflation Bond

Objective and Investment Policy

Objective

To achieve a combination of income and capital growth (total return).

Investments

The Sub-Fund invests mainly in inflation-linked bonds that are denominated in euro.

Specifically, the Sub-Fund invests at least 67% of assets in bonds indexed to European inflation and/or inflation in any member state of the Eurozone. These bonds are issued or guaranteed by any European Union member state or public entities, or issued by private issuers that are headquartered, or do substantial business, in a member state of the European Union. At least 67% of the assets of the Sub-Fund are invested in bonds that are issued in euro in the Eurozone.

While complying with the above policies, the Sub-Fund may also invest in other types of bonds, in money market instruments, in deposits, and in the following up to these percentages of net assets:

- convertible bonds: 25%

- equities and equity-linked instruments: 10%

- UCITS/UCIs: 10%

Benchmark

The Sub-Fund is actively managed by reference to and seeks to outperform (after applicable fees) the Bloomberg EGILB All Markets Index (the "Benchmark") over the recommended holding period. The Sub-Fund is mainly exposed to the issuers of the Benchmark, however, the management of the Sub-Fund is discretionary, and will be exposed to issuers not included in the Benchmark. The Sub-Fund monitors risk exposure in relation to the Benchmark however the extent of deviation from the Benchmark is expected to be significant.

Derivatives

The Sub-Fund makes use of derivatives to reduce various risks and for efficient portfolio management.

Base currency EUR.

Management Process

The Sub-Fund integrates Sustainability Factors in its investment process and takes into account principal adverse impacts of investment decisions on Sustainability Factors as outlined in more detail in section "Sustainable Invest" of the Prospectus. The investment team analyses interest rates and economic trends (top-down) to build its expectations for real interest rates and inflation rates. The investment team then uses both technical and fundamental analysis to select issuers and securities (bottom-up) and implement arbitrages between indexed and fixed-rate bonds

Given the Sub-Funds' investment focus, the investment manager of the Sub-Fund does not integrate a consideration of environmentally sustainable economic activities (as prescribed in the Taxonomy Regulation) into the investment process for the Sub-Fund. Therefore, for the purpose of the Taxonomy Regulation, it should be noted that the investments underlying the Sub-Fund do not take into account the EU criteria for environmentally sustainable economic activities.

Investment Manager Amundi Asset Management.

Techniques and instruments

Please refer to the section More about Derivatives and Techniques for information regarding the maximum and expected proportions of the Sub-Fund's assets that may be subject to securities financing transactions and total return swaps.

Main Risks

See "Risk Descriptions" for more information. The Sub-Fund may involve above-average volatility and risk of loss.

- Counterparty
- Credit
- Currency
- Derivatives
- Default
- HedgingInterest rate
- Investment fund

- Liquidity
- Management
- Market
- Operational
- Prepayment and extension
- Sustainable Investment
- Use of techniques and instruments

Risk management method Commitment.

Planning Your Investment

See "Investing in the Sub-Funds" for more information.

Recommended for retail investors

- With a basic knowledge of investing in funds and no or limited experience of investing in the Sub-Fund or similar funds.
- Who understand the risk of losing some or all of the capital invested
- Seeking to increase the value of their investment and provide income over the recommended holding period.

Recommended holding period 3 years.

Timing of transactions Requests received and accepted by 14:00 CET on a Business Day will ordinarily be processed at the NAV for that Valuation Day (D). Settlement occurs not later than D+3

Switching in/out Permitted (Group A).

Main Share Classes and Fees

| Class | Entry charge (Max) | Annual Distribution fee | CDSC (Max) | Exit charge (Max) | Management Fee (Max) | Performance Fee (Max) | Administration Fee (Max) | Share Class | Management Fee (Max) |
|-------|--------------------|----------------------------|---------------|-------------------|-------------------------|--------------------------|-----------------------------|----------------|-------------------------|
| A | 4.50% | None | None | None | 0.75% | 20.00% | 0.23% | A2 | 0.85% |
| В | None | 1.00%5 | $4.00\%^{1}$ | None | 0.85% | None | 0.23% | | |
| С | None | $1.00\%^{5}$ | $1.00\%^{2}$ | None | 0.85% | None | 0.23% | | |
| Е | 4.00% | None | None | None | 0.45% | 20.00% | 0.23% | E2 | 0.60% |
| F | None | None | None | None | 1.10% | 20.00% | 0.23% | F2 | 1.25% |
| G | 3.00% | 0.20% | None | None | 0.60% | 20.00% | 0.23% | G2 | 0.75% |
| I | None | None | None | None | 0.35% | 20.00% | 0.15% | I2 | 0.40% |
| J | None | None | None | None | 0.35% | 20.00% | 0.10% | J2 | 0.40% |
| M | None | None | None | None | 0.35% | 20.00% | 0.15% | M2 | 0.40% |
| P | None | None | None | None | 0.40% | 20.00% | 0.23% | P2 | 0.50% |
| R | None | None | None | None | 0.35% | 20.00% | 0.23% | R2 | 0.40% |
| T | None | 1.00%5 | $2.00\%^{3}$ | None | 0.85% | None | 0.23% | | |
| U | None | 1.00%5 | $3.00\%^{4}$ | None | 0.85% | None | 0.23% | | |

Share Classes A2, E2, F2, G2, I2, J2, M2, P2 and R2 Share Classes carry no performance fee and all charges other than management and performance fees remain as shown for the corresponding A, E, F, G, I, J, M, P and R Share Class.

Performance fee

Performance fee benchmark Bloomberg EGILB All Markets Index.

Performance fee mechanism: ESMA compliant Performance Fee Mechanism. The Anniversary Date is December 31. Exceptionally, the very first performance observation period started on 1 December 2021 and may not end before 31 December 2022.

¹Decreases yearly, reaching zero 4 years after investment. ²Zero after 1 year of investment. ³Decreases yearly, reaching zero 2 years after investment.

⁴Decreases yearly, reaching zero 3 years after investment. ⁵Applies until automatic switching (see page 280)

Strategic Bond

Objective and Investment Policy

Objective

Seeks to increase the value of your investment (through income and capital growth) over the recommended holding period, while achieving an ESG score greater than that of its investment universe.

Benchmark

Euro Short Term Rate (ESTER) Index. Used for performance comparison.

Portolio holdings

The sub-fund is actively managed. It mainly invests in corporate and government bonds, money market instruments and deposits. These investments may be anywhere in the world, including emerging markets. The bond investments may be below investment grade and denominated in any OECD currency, in particular EUR.

Specifically, the sub-fund invests at least 51% of net assets in the above asset classes. These investments may include perpetual bonds up to 50% of net assets.

For the remaining portion of net assets, the sub-fund may invest in the following up to the stated percentages of net assets:

- convertible bonds: 49%
- equities and equity-linked instruments: 49%
- Chinese bonds (via CIBM or Bond Connect): 20%
- asset- and mortgage-backed securities (ABSs/MBSs): 10%
- commodity-linked instruments: 10%
- contingent convertible bonds: 10%
- UCITS/UCIs: 10%

The sub-fund may invest in emerging markets up to 80% of net assets and in below investment grade bonds up to 90%, including bonds rated below CCC by S&P (or judged equivalent) up to 20%. Distressed securities and subordinated bonds may represent up to 10% and 30% of net assets, respectively.

The sub-fund may or may not hedge currency risk at the portfolio level, at the discretion of the investment manager.

Derivatives and techniques

The sub-fund uses derivatives to reduce various risks (hedging), manage the portfolio more efficiently, and gain exposure (long or short) to various assets, markets or other investment opportunities such as credit, equities, interest rates and foreign exchange. The Sub-Fund may use derivatives to gain exposure eligible loan indices up to a maximum of 10% of net assets.

The sub-fund intends to use total return swaps and securities financing transactions (see "More about Derivatives and Techniques" section).

Base currency EUR.

Management Process

Strategy

In actively managing the sub-fund, the investment manager uses analysis of markets and individual issuers to identify those bonds that appear to offer the best risk-adjusted returns (top-down and bottom-up approach).

The investment manager is not constrained by the benchmark for the construction of the portfolio and makes its own investment decisions.

Sustrainability approach

In seeking to outperform the investment universe for environmental, social or governance (ESG) characteristics, the investment manager integrates sustainability risks and opportunities in the investment process. This includes favouring issuers with comparatively higher ESG scores and limiting or prohibiting exposure to issuers with certain controversial behaviors or products.

The sub-fund promotes ESG characteristics pursuant to Article 8 of the Disclosure Regulation.

For more information, see the "Sustainable Investing-Taxonomy Regulation" section and the sub-fund's ESG/sustainability annex.

Investment Manager Amundi (UK) Limited.

Main Risks

See "Risk Descriptions" for more information.

- Commodity-related investments
- Concentration
- Contingent convertible bonds (Cocos)
- Counterparty
- Country risk -- China
- Credit
- Currency
- Default
- Derivatives
- Distressed Securities
- Emerging markets
- Hedging
- High yield

- Interest rate
- Investment fund
- Leverage
- Liquidity
- Management
- Market
- MBS/ABS
- Operational
- Prepayment and extension
- Sustainable Investment
- Use of techniques and instruments

Risk management method Absolute VaR.

Expected gross leverage 290%.

For further information on leverage please see the section Management And Monitoring Of Global Risk Exposure

See "Investing in the Sub-Funds" for more information.

Recommended for retail investors

- With a basic knowledge of investing in funds and no or limited experience of investing in the Sub-Fund or similar funds.
- Who understand the risk of losing some or all of the capital invested.
- Seeking to increase the value of their investment and provide income over the recommended holding period.

Recommended holding period 4 years.

Timing of transactions Requests received and accepted by 14:00 CET on a Business Day will ordinarily be processed at the NAV for that Valuation Day (D). Settlement occurs not later than D+3

Switching in/out Permitted (Group A).

Main Share Classes and Fees

| | Entry charge | Annual Distribution | CDSC | Exit charge | Management | Performance | Administration | Share | Management |
|-------|--------------|------------------------|--------------|-------------|------------|-------------|----------------|-------|------------|
| Class | (Max) | Fee | (Max) | (Max) | Fee (Max) | Fee (Max) | Fee (Max) | Class | Fee (Max) |
| A | 4.50% | None | None | None | 1.25% | 20.00% | 0.23% | A2 | 1.45% |
| В | None | 1.00%5 | $4.00\%^{1}$ | None | 1.00% | None | 0.23% | | |
| C | None | 1.00%5 | $1.00\%^{2}$ | None | 1.00% | None | 0.23% | | |
| Е | 4.00% | None | None | None | 1.05% | 20.00% | 0.23% | E2 | 1.20% |
| F | None | None | None | None | 1.70% | 20.00% | 0.23% | F2 | 1.85% |
| G | 3.00% | 0.20% | None | None | 1.20% | 20.00% | 0.23% | G2 | 1.35% |
| I | None | None | None | None | 0.55% | 20.00% | 0.15% | I2 | 0.65% |
| J | None | None | None | None | 0.55% | 20.00% | 0.10% | J2 | 0.65% |
| M | None | None | None | None | 0.55% | 20.00% | 0.15% | M2 | 0.60% |
| P | None | None | None | None | 0.45% | 20.00% | 0.23% | P2 | 0.55% |
| R | None | None | None | None | 0.55% | 20.00% | 0.23% | R2 | 0.65% |
| T | None | 1.00%5 | $2.00\%^{3}$ | None | 1.00% | None | 0.23% | | |
| U | None | 1.00%5 | 3.00%4 | None | 1.00% | None | 0.23% | | |

Share Classes A2, E2, F2, G2, I2, J2, M2, P2 and R2 Share Classes carry no performance fee and all charges other than management and performance fees remain as shown for the corresponding A, E, F, G, I, J, M, P and R Share Class.

Performance fee

Performance fee benchmark Euro Short Term Rate + 2.50%.

Performance fee mechanism: ESMA compliant Performance Fee Mechanism. The Anniversary Date is 30 June. Exceptionally, the very first performance observation period will start on 1 February 2022 and may not end before 30 June 2023.

¹Decreases yearly, reaching zero 4 years after investment. ²Zero after 1 year of investment. ³Decreases yearly, reaching zero 2 years after investment.

⁴Decreases yearly, reaching zero 3 years after investment. ⁵Applies until automatic switching (see page 280)

Euro High Yield Bond

Objective and Investment Policy

Objective

To achieve a combination of income and capital growth (total return). Investments

Investments

The Sub-Fund is a financial product that promotes ESG characteristics pursuant to Article 8 of the Disclosure Regulation.

The Sub-Fund invests mainly in below investment-grade bonds (high-yield bonds) that are denominated in euro.

Specifically, the Sub-Fund invests at least 67% of assets in below-investment-grade bonds that are denominated in euro.

While complying with the above policies, the Sub-Fund may also invest in other types of bonds, in money market instruments, in deposits, and in the following up to these percentages of net assets:

- convertible bonds: 25%
- equities and equity-linked instruments: 10%
- UCITS/UCIs: 10%

The Sub-Fund's exposure to contingent convertible bonds is limited to 10% of net assets.

Benchmark

The Sub-Fund is actively managed by reference to and seeks to outperform (after applicable fees) the ML European Curr H YLD BB-B Rated Constrained Hed Index (the "Benchmark") over the recommended holding period. The Sub-Fund is mainly exposed to the issuers of the Benchmark, however, the management of the Sub-Fund is discretionary, and will be exposed to issuers not included in the Benchmark. The Sub-Fund monitors risk exposure in relation to the Benchmark however the extent of deviation from the Benchmark is expected to be material. The Benchmark is a broad market index, which does not assess or include its constituents according to environment characteristics and therefore is not aligned with the environmental characteristics promoted by the Sub-Fund.

Derivatives

The Sub-Fund makes use of derivatives to reduce various risks, for efficient portfolio management and as a way to gain exposure (long or short) to various assets, markets or other investment opportunities (including derivatives which focus on credit and interest rates). The Sub-Fund may use credit derivatives (up to 40% of net assets).

Base currency EUR.

Management Process

The investment team analyses interest rate and economic trends (top-down) to identify geographic areas and sectors that appear likely to offer the best risk-adjusted returns. The investment team then uses both technical and fundamental analysis, including credit analysis, to select sectors and securities (bottom-up) and to construct a highly diversified portfolio.

Further, the Sub-Fund seeks to achieve an ESG score of its portfolio greater than that of the Benchmark.

For more information, see the "Sustainable Investing–Taxonomy Regulation" section and the sub-fund's ESG/sustainability annex.

Investment Manager Amundi Asset Management.

Techniques and instruments

Please refer to the section More about Derivatives and Techniques for information regarding the maximum and expected proportions of the Sub-Fund's assets that may be subject to securities financing transactions and total return swaps.

Main Risks

See "Risk Descriptions" for more information. The Sub-Fund may involve above-average volatility and risk of loss.

- Contingent convertible bonds (Cocos)
- Counterparty
- Credit
- Currency
- DefaultDerivatives
- · · · · ·
- Hedging
- High YieldInterest rate

- Investment fund
- Liquidity
- Management
- Market
- Operational
- Prepayment and extension
- Sustainable Investment
- Use of techniques and instruments

Risk management method Commitment.

See "Investing in the Sub-Funds" for more information.

Recommended for retail investors

- With a basic knowledge of investing in funds and no or limited experience of investing in the Sub-Fund or similar funds.
- Who understand the risk of losing some or all of the capital invested.
- Seeking to increase the value of their investment and provide income over the recommended holding period.

Recommended holding period 5 years.

Timing of transactions Requests received and accepted by 14:00 CET on a Business Day will ordinarily be processed at the NAV for that Valuation Day (D). Settlement occurs not later than D+3

Switching in/out Permitted (Group A).

Main Share Classes and Fees

| Class | Entry charge (Max) | Annual Distribut ion Fee | CDSC (Max) | Exit charge (Max) | Management Fee (Max) | Performance Fee (Max) | Administration Fee (Max) | Share Class | Management Fee (Max) |
|-------|--------------------------|--------------------------------|---------------|-------------------------|-------------------------|--------------------------|-----------------------------|----------------|-------------------------|
| A | 4.50% | None | None | None | 1.20% | 20.00% | 0.23% | A2 | 1.30% |
| В | None | $1.00\%^{5}$ | $4.00\%^{1}$ | None | 1.30% | None | 0.23% | | |
| С | None | 1.00%5 | $1.00\%^{2}$ | None | 1.30% | None | 0.23% | | |
| Е | 4.00% | None | None | None | 1.05% | 20.00% | 0.23% | E2 | 1.20% |
| F | None | None | None | None | 1.70% | 20.00% | 0.23% | F2 | 1.85% |
| G | 3.00% | 0.20% | None | None | 1.20% | 20.00% | 0.23% | G2 | 1.35% |
| I | None | None | None | None | 0.45% | 20.00% | 0.15% | I2 | 0.50% |
| J | None | None | None | None | 0.45% | 20.00% | 0.10% | J2 | 0.50% |
| M | None | None | None | None | 0.50% | 20.00% | 0.15% | M2 | 0.55% |
| P | None | None | None | None | 0.60% | 20.00% | 0.23% | P2 | 0.70% |
| R | None | None | None | None | 0.50% | 20.00% | 0.23% | R2 | 0.60% |
| T | None | $1.00\%^{5}$ | $2.00\%^{3}$ | None | 1.30% | None | 0.23% | | |
| U | None | $1.00\%^{5}$ | $3.00\%^{4}$ | None | 1.30% | None | 0.23% | | |

Share Classes A2, E2, F2, G2, I2, J2, M2, P2 and R2 Share Classes carry no performance fee and all charges other than management and performance fees remain as shown for the corresponding A, E, F, G, I, J, M, P and R Share Class.

Performance fee

Performance fee benchmark ML European Curr H YLD BB-B Rated Constrained Hed Index.

Performance fee mechanism: ESMA compliant Performance Fee Mechanism. The Anniversary Date is 31 December. Exceptionally, the very first performance observation period started on 1 December 2021 and may not end before 31 December 2022.

¹Decreases yearly, reaching zero 4 years after investment. ²Zero after 1 year of investment. ³Decreases yearly, reaching zero 2 years after investment.

⁴Decreases yearly, reaching zero 3 years after investment. ⁵Applies until automatic switching (see page 280)

Euro High Yield Short Term Bond

Objective and Investment Policy

Objective

To achieve a combination of income and capital growth (total return).

Investments

The Sub-Fund is a financial product that promotes ESG characteristics pursuant to Article 8 of the Disclosure Regulation.

The Sub-Fund invests mainly in below investment-grade bonds (high-yield bonds) that are denominated in euro and are maturing within 4 years.

Specifically, the Sub-Fund invests at least 67% of net assets in below investment-grade bonds that are denominated in euro and are maturing within 4 years.

While complying with the above policies, the Sub-Fund may also invest in other types of bonds, in money market instruments, in deposits, and in the following up to these percentages of net assets:

- convertible bonds: 25%
- equities and equity-linked instruments: 10%
- UCITS/UCIs: 10%

The Sub-Fund's exposure to contingent convertible bonds is limited to 10% of net assets.

Benchmark

The Sub-Fund is actively managed by reference to and seeks to outperform (after applicable fees) the Merill Lynch Euro High Yield 1-3, Non Fin, BB-B, Constrained Index (the "Benchmark") over the recommended holding period. The Sub-Fund is mainly exposed to the issuers of the Benchmark, however, the management of the Sub-Fund is discretionary, and will be exposed to issuers not included in the Benchmark. The Sub-Fund monitors risk exposure in relation to the Benchmark however the extent of deviation from the Benchmark is expected to be material. The Benchmark is a broad market index, which does not assess or include its constituents according to environment characteristics and therefore is not aligned with the environmental characteristics promoted by the Sub-Fund.

Derivatives

The Sub-Fund makes use of derivatives to reduce various risks, for efficient portfolio management and as a way to gain exposure (long or short) to various assets, markets or other investment opportunities (including derivatives which focus on credit and interest rates). The Sub-Fund may use derivatives on foreign exchange for hedging only). The Sub-Fund may use credit derivatives (up to 40% of net assets).

Base currency EUR.

Management Process

The investment team analyses interest rate and economic trends (top-down) to identify geographic areas and sectors that appear likely to offer the best risk-adjusted returns. The investment team then uses both technical and fundamental analysis, including credit analysis, to select sectors and securities (bottom-up) and to construct a highly diversified portfolio.

Further, the Sub-Fund seeks to achieve an ESG score of its portfolio greater than that of its Benchmark.

For more information, see the "Sustainable Investing–Taxonomy Regulation" section and the sub-fund's ESG/sustainability annex.

Investment Manager Amundi Asset Management.

Techniques and instruments

Please refer to the section More about Derivatives and Techniques for information regarding the maximum and expected proportions of the Sub-Fund's assets that may be subject to securities financing transactions and total return swaps.

Main Risks

See "Risk Descriptions" for more information. The Sub-Fund may involve above-average volatility and risk of loss.

- Contingent convertible bonds (Cocos)
- Counterparty
- Credit
- Currency
- Default
- Derivatives
- Hedaina
- High Yield
- Interest rate

- Investment fund
- Liquidity
- Management
- Market
- Operational
- Prepayment and extension
- Sustainable Investment
- Use of techniques and instruments

Risk management method Commitment.

See "Investing in the Sub-Funds" for more information.

Recommended for retail investors

- With a basic knowledge of investing in funds and no or limited experience of investing in the Sub-Fund or similar funds.
- Who understand the risk of losing some or all of the capital invested.
- Seeking to increase the value of their investment and provide income over the recommended holding period.

Recommended holding period 4 years.

Timing of transactions Requests received and accepted by 14:00 CET on a Business Day will ordinarily be processed at the NAV for that Valuation Day (D). Settlement occurs not later than D+3

Switching in/out Permitted (Group A).

Main Share Classes and Fees

| Class | Entry charge (Max) | Annual Distribution Fee | CDSC (Max) | Exit charge (Max) | Management Fee (Max) | Performance Fee (Max) | Administration Fee (Max) | Share Class | Management Fee (Max) |
|-------|-----------------------|-------------------------------|---------------|-------------------|-------------------------|--------------------------|-----------------------------|----------------|-------------------------|
| A | 4.50% | None | None | None | 1.10% | 20.00% | 0.23% | A2 | 1.20% |
| В | None | 1.00%5 | $4.00\%^{1}$ | None | 1.40% | None | 0.23% | | |
| C | None | 1.00%5 | $1.00\%^{2}$ | None | 1.40% | None | 0.23% | | |
| Е | 4.00% | None | None | None | 0.95% | 20.00% | 0.23% | E2 | 1.10% |
| F | None | None | None | None | 1.60% | 20.00% | 0.23% | F2 | 1.75% |
| G | 3.00% | 0.20% | None | None | 1.10% | 20.00% | 0.23% | G2 | 1.25% |
| I | None | None | None | None | 0.40% | 20.00% | 0.15% | I2 | 0.45% |
| J | None | None | None | None | 0.40% | 20.00% | 0.10% | J2 | 0.45% |
| M | None | None | None | None | 0.45% | 20.00% | 0.15% | M2 | 0.50% |
| P | None | None | None | None | 0.40% | 20.00% | 0.23% | P2 | 0.50% |
| R | None | None | None | None | 0.40% | 20.00% | 0.23% | R2 | 0.45% |
| T | None | 1.00%5 | $2.00\%^{3}$ | None | 1.40% | None | 0.23% | | |
| U | None | $1.00\%^{5}$ | $3.00\%^{4}$ | None | 1.40% | None | 0.23% | | |

Share Classes A2, E2, F2, G2, I2, J2, M2, P2 and R2 Share Classes carry no performance fee and all charges other than management and performance fees remain as shown for the corresponding A, E, F, G, I, J, M, P and R Share Class.

¹Decreases yearly, reaching zero 4 years after investment. ²Zero after 1 year of investment. ³Decreases yearly, reaching zero 2 years after investment. ⁴Decreases yearly, reaching zero 3 years after investment. ⁵Applies until automatic switching (see page 280)

Performance fee

Performance fee benchmark Merrill Lynch Euro High-Yield 1-3, Non Fin, BB-B, Constrained Index.

Performance fee mechanism: ESMA compliant Performance Fee Mechanism. The Anniversary Date is 30 June. The very first performance observation period will start on 1 July 2022 and may not end before 30 June 2023.

Global Subordinated Bond

Objective and Investment Policy

Objective

Seeks to increase the value of your investment (through income and capital growth), and outperform the benchmark, over the recommended holding period, while achieving an ESG score greater than that of the benchmark.

Benchmark

37.5% ICE BofA ML Global Hybrid Non-Financial Corporate Index, 30% ICE BofA ML Contingent Capital Index, 15% ICE BofA ML Perpetual Preferred Securities Index, 17.5% ICE BofA ML Global Hybrid Non-Financial High Yield Index. All indices are hedged to EUR.

Used for determining financial and ESG outperformance and for risk monitoring.

Portfolio holdings

The sub-fund is actively managed. It mainly invests in bonds, perpetual bonds and convertible bonds, issued by corporate issuers, anywhere in the world, including emerging markets. These investments are subordinated and may be below investment grade.

Specifically, the sub-fund invests in the above asset classes, with a proportion of subordinated securities of at least 51% of net assets. These investments may include contingent convertible bonds (CoCos) up to 50% of net assets.

For the remaining portion of net assets, the sub-fund may also invest in the following up to the stated percentages of net assets:

- government bonds: 49%

- preferred equities: 49%

- common equities and equity-linked instruments: 10%

- UCITS/UCIs: 10%

The sub-fund may invest in emerging markets and below investment grade bonds, each up to 100% of net assets. Securities issued by financial institutions may represent up to 75% of the net assets.

The sub-fund may or may not hedge currency risk at portfolio level, at the discretion of the investment manager.

Derivatives and techniques

The sub-fund uses derivatives to reduce various risks (hedging), manage the portfolio more efficiently, and gain exposure (long or short) to various assets, markets or other investment opportunities such as credit, interest rates and foreign exchange.

The sub-fund intends to use total return swaps and securities financing transactions (see "More about Derivatives and Techniques" section).

Base currency EUR.

Management Process

Strategy

In actively managing the sub-fund, the investment manager uses market, issuer and credit analysis to identify investments that appear to offer the best risk-adjusted returns (top-down and bottom-up approach). The investment manager pursues a flexible asset allocation strategy.

The Sub-Fund is mainly exposed to the issuers of the Benchmark, however, the management of the Sub-Fund is discretionary, and will invest in issuers not included in the Benchmark. The Sub-Fund monitors risk exposure in relation to the Benchmark however the extent of deviation from the Benchmark is expected to be material.

Sustainability approach

In seeking to outperform the benchmark for environmental, social or governance (ESG) characteristics, the investment manager integrates sustainability risks and opportunities in the investment process. This includes favouring issuers with comparatively higher ESG scores and limiting or prohibiting exposure to issuers with certain controversial behaviors or products.

The sub-fund promotes ESG characteristics pursuant to Article 8 of the Disclosure Regulation.

For more information, see the "Sustainable Investing-Taxonomy Regulation" section and the sub-fund's ESG/sustainability annex.

Investment Manager Amundi (UK) Limited

Sub-Investment Manager Partially delegated to Amundi Asset Management.

Main Risks

See "Risk Descriptions" for more information.

- Concentration
- Contingent convertible bonds (Coco)
- Counterparty
- Credit
- Currency
- Default
- DerivativesEmerging markets
- Equity
- Hedging

- High yield
- Interest rate
- Investment Fund
- Leverage
- Liquidity
- Management
- Market
- Operational
- Prepayment and extension
- Sustainable Investment
- Use of techniques and instruments

Risk management method Relative VaR.

Risk reference portfolio 50% ICE BofA ML Contingent Capital Index (hedged to EUR); 50% iBoxx € Non-Financials Subordinated Total Return Index

Expected gross leverage 275%.

For further information on leverage please see the section Management And Monitoring Of Global Risk Exposure

See "Investing in the Sub-Funds" for more information.

Recommended for retail investors

- With a basic knowledge of investing in funds and no or limited experience of investing in the Sub-Fund or similar funds.
- Who understand the risk of losing some or all of the capital invested.
- Seeking to increase the value of their investment and provide income over the recommended holding period.

Recommended holding period 3 years.

Timing of transactions Requests received and accepted by 14:00 CET on a Business Day will ordinarily be processed at the NAV for that Valuation Day (D). Settlement occurs not later than D+3

Switching in/out Permitted (Group A).

Main Share Classes and Fees

| Class | Entry charge (Max) | Annual Distribution Fee | CDSC (Max) | Exit charge (Max) | Management Fee (Max) | Performance Fee (Max) | Administration Fee (Max) | Share Class | Management Fee (Max) |
|-------|-----------------------|-------------------------------|---------------|----------------------|-------------------------|--------------------------|-----------------------------|----------------|-------------------------|
| A | 4.50% | None | None | None | 1.20% | 20.00% | 0.23% | A2 | 1.30% |
| В | None | 1.00%5 | $4.00\%^{1}$ | None | 1.20% | 20.00% | 0.23% | | |
| C | None | 1.00%5 | $1.00\%^{2}$ | None | 1.20% | 20.00% | 0.23% | | |
| Е | 4.00% | None | None | None | 1.05% | 20.00% | 0.23% | E2 | 1.20% |
| F | None | None | None | None | 1.70% | 20.00% | 0.23% | F2 | 1.85% |
| G | 3.00% | 0.20% | None | None | 1.20% | 20.00% | 0.23% | G2 | 1.35% |
| I | None | None | None | None | 0.45% | 20.00% | 0.15% | I2 | 0.55% |
| J | None | None | None | None | 0.45% | 20.00% | 0.10% | J2 | 0.55% |
| M | None | None | None | None | 0.55% | 20.00% | 0.15% | M2 | 0.60% |
| P | None | None | None | None | 0.45% | 20.00% | 0.23% | P2 | 0.55% |
| R | None | None | None | None | 0.45% | 20.00% | 0.23% | R2 | 0.55% |
| T | None | $1.00\%^{5}$ | $2.00\%^{3}$ | None | 1.20% | 20.00% | 0.23% | | |
| U | None | $1.00\%^{5}$ | $3.00\%^{4}$ | None | 1.20% | 20.00% | 0.23% | | |

Share Classes A2, E2, F2, G2, I2, J2, M2, P2 and R2 Share Classes carry no performance fee and all charges other than management and performance fees remain as shown for the corresponding A, E, F, G, I, J, M, P and R Share Class.

Performance fee

Performance fee benchmark 37.5% ICE BofA ML Global Hybrid Non-Financial Corporate Index (hedged to EUR); 30% ICE BofA ML Contingent Capital Index (hedged to EUR); 15% ICE BofA ML Perpetual Preferred Securities Index (hedged to EUR); 17.5% ICE BofA ML Global Hybrid Non-Financial High Yield Index (hedged to EUR)

Performance fee mechanism: ESMA compliant Performance Fee Mechanism. The Anniversary Date is 30 June. Exceptionally, the very first performance observation period will start on 1 February 2022 and may not end before 30 June 2023.

¹Decreases yearly, reaching zero 4 years after investment. ²Zero after 1 year of investment. ³Decreases yearly, reaching zero 2 years after investment.

⁴Decreases yearly, reaching zero 3 years after investment. ⁵Applies until automatic switching (see page 280)

Pioneer Global High Yield Bond

Objective and Investment Policy

Objective

Seeks to increase the value of your investment (through income and capital growth), and outperform the benchmark, over the recommended holding period, while achieving an ESG score greater than that of the benchmark.

Benchmark

Bloomberg Global High Yield Index. Used for determining financial and ESG outpeformance, and for risk monitoring.

Portfolio holdings

The sub-fund is actively managed. It extensively invests in corporate and government bonds, convertible bonds, and asset- and mortgage-backed securities, that are below investment grade. The sub-fund may invest anywhere in the world, including emerging markets.

Specifically, the sub-fund invests at least 80% of net assets in the above asset classes. These assets are from at least three countries and may include the following up to the stated percentages:

- perpetual bonds: 20%
- contingent convertible bonds (CoCos): 5%
- insurance-linked securities: 5%
- equities and equity-linked instruments: 5%

For the remaining portion of net assets, the sub-fund may invest in bonds and other types of securities that are not below investment grade, and up to 10% of net assets in UCITS/UCIs.

The sub-fund may invest in emerging markets up to 40% of net assets. Subordinated bonds may represent up to 100% of net assets.

The sub-fund may or may not hedge currency risk at the portfolio level, at the discretion of the investment manager.

Derivatives and techniques

The sub-fund uses derivatives to reduce various risks (hedging), manage the portfolio more efficiently, and gain exposure (long or short) to various assets, markets or other investment opportunities such as credit and foreign exchange.

The sub-fund intends to use total return swaps (see "More about Derivatives and Techniques" section).

Base currency EUR.

Management Process

Strategy

In actively managing the sub-fund, the investment manager uses a combination of market, issuer and credit analysis to identify issuers that appear more creditworthy than their ratings indicate.

The sub-fund is mainly exposed to the issuers of the benchmark, however, the management of the sub-fund is discretionary, and will invest in issuers not included in the benchmark. The sub-fund monitors risk exposure in relation to the benchmark however the extent of deviation from the benchmark is expected to be significant.

Sustainability approach

In seeking to outperform the benchmark for environmental, social or governance (ESG) characteristics, the investment manager integrates sustainability risks and opportunities in the investment process. This includes favouring issuers with comparatively higher ESG scores and limiting or prohibiting exposure to issuers with certain controversial behaviors or products.

The sub-fund promotes ESG characteristics pursuant to Article 8 of the Disclosure Regulation.

For more information, see the "Sustainable Investing–Taxonomy Regulation" section and the sub-fund's ESG/sustainability annex.

Investment Manager Amundi Asset Management US, Inc.

Main Risks

See "Risk Descriptions" for more information.

- Concentration
- Contingent convertible bonds (Cocos)
- Counterparty
- Credit
- Currency
- Default
- Derivatives
- Emerging markets
- Hedging
- High yield
- Interest Rate

- Investment fund
- Liquidity
- Management
- Market
- MBS/ABS
- Operational
- Prepayment and extension
- Sustainable Investment

Risk management method Commitment.

See "Investing in the Sub-Funds" for more information.

Recommended for retail investors

- With a basic knowledge of investing in funds and no or limited experience of investing in the Sub-Fund or similar funds.
- Who understand the risk of losing some or all of the capital invested.
- Seeking to increase the value of their investment and provide income over the recommended holding period.

Recommended holding period 4 years.

Timing of transactions Requests received and accepted by 14:00 CET on a Business Day will ordinarily be processed at the NAV for that Valuation Day (D). Settlement occurs not later than D+3

Switching in/out Permitted (Group A).

Main Share Classes and Fees

| | | Annual | | | | | | | |
|-------|--------------|--------------|--------------|-------------|------------|-------------|----------------|-------|------------|
| CI. | Entry charge | Distribution | CDSC | Exit charge | Management | Performance | Administration | Share | Management |
| Class | (Max) | Fee | (Max) | (Max) | Fee (Max) | Fee (Max) | Fee (Max) | Class | Fee (Max) |
| A | 4.50% | None | None | None | 1.35% | 20.00% | 0.23% | A2 | 1.45% |
| В | None | 1.00%5 | $4.00\%^{1}$ | None | 1.20% | None | 0.23% | | |
| C | None | $1.00\%^{5}$ | $1.00\%^{2}$ | None | 1.20% | None | 0.23% | | |
| Е | 4.00% | None | None | None | 1.05% | 20.00% | 0.23% | E2 | 1.20% |
| F | None | None | None | None | 1.70% | 20.00% | 0.23% | F2 | 1.85% |
| G | 3.00% | 0.20% | None | None | 1.20% | 20.00% | 0.23% | G2 | 1.35% |
| I | None | None | None | None | 0.45% | 20.00% | 0.15% | I2 | 0.50% |
| J | None | None | None | None | 0.45% | 20.00% | 0.10% | J2 | 0.50% |
| M | None | None | None | None | 0.50% | 20.00% | 0.15% | M2 | 0.55% |
| P | None | None | None | None | 0.60% | 20.00% | 0.23% | P2 | 0.70% |
| R | None | None | None | None | 0.50% | 20.00% | 0.23% | R2 | 0.60% |
| T | None | $1.00\%^{5}$ | $2.00\%^{3}$ | None | 1.20% | None | 0.23% | | |
| U | None | $1.00\%^{5}$ | $3.00\%^{4}$ | None | 1.20% | None | 0.23% | | |

Share Classes A2, E2, F2, G2, I2, J2, M2, P2 and R2 Share Classes carry no performance fee and all charges other than management and performance fees remain as shown for the corresponding A, E, F, G, I, J, M, P and R Share Class.

Performance fee

Performance fee benchmark Bloomberg Global High Yield Index.

Performance fee mechanism: ESMA compliant Performance Fee Mechanism. The Anniversary Date is 30 June. Exceptionally, the very first performance observation period will start on 1 February 2022 and may not end before 30 June 2023.

Decreases yearly, reaching zero 4 years after investment. ²Zero after 1 year of investment. ³Decreases yearly, reaching zero 2 years after investment.

⁴Decreases yearly, reaching zero 3 years after investment. ⁵Applies until automatic switching (see page 280)

Global High Yield ESG Improvers Bond

(named "Pioneer Global High Yield ESG Improvers Bond" until 14 March 2024)

Objective and Investment Policy

Objective

Seeks to achieve a combination of income and capital growth (total return) over the recommended holding period.

Investments

The Sub-Fund is a financial product that promotes ESG characteristics pursuant to Article 8 of the Disclosure Regulation.

The Sub-Fund invests mainly in below-investment-grade bonds (high-yield bonds) that are issued by companies around the world, including emerging markets, and that are denominated in US dollar, euro or any other currency of one of the G7 countries.

Specifically, the Sub-Fund invests at least 67% of assets in below-investment-grade corporate bonds that are denominated in euro or in the home currencies of Canada, Japan, the United Kingdom or the United States.

Whilst the investment manager aims to invest in ESG Rated securities not all investments of the Sub-Fund will have an ESG rating and in any event such investments will not be more than 10% of the Sub-Fund.

While complying with the above policies, the Sub-Fund may also invest in other types of bonds, in money market instruments, in deposits, and in the following up to these percentages of net assets:

- convertible bonds: 25%

- asset-backed securities (ABS): 10%

- equities and equity-linked instruments: 10%

- UCITS/UCIs: 10%

The Sub-Fund's exposure to contingent convertible bonds is limited to 10% of net assets.

Non-USD investments are aimed to be hedged against the USD.

Benchmark

The Sub-Fund is actively managed by reference to and seeks to outperform (after applicable fees) the ICE BofA ML Global High Yield USD Hedged Index (the "Benchmark") over the recommended holding period. The Sub-fund is mainly exposed to the issuers of the Benchmark, however, the management of the Sub-Fund is discretionary, and will invest in issuers not included in the Benchmark. The sub-fund monitors risk exposure in relation to the Benchmark however the extent of deviation from the Benchmark is expected to be material. The Benchmark is a broad market index, which does not assess or include its constituents according to environment characteristics and therefor is not aligned with the environmental characteristics promoted by the Sub-Fund.

Derivatives

The Sub-Fund makes use of derivatives to reduce various risks, for efficient portfolio management and as a way to gain exposure (long or short) to various assets, markets or other investment opportunities (including derivatives which focus on credit and interest rates). The sub-fund may use credit derivatives (up to 40% of net assets).

Base currency USD.

Management Process

The investment team analyses long-term macroeconomic trends (top-down) to identify the geographic areas that appear likely to offer the best risk-adjusted returns. The investment team then uses both technical and fundamental analysis, including extensive credit, ESG and liquidity risk analysis, to select sectors and securities (bottom-up) and to construct a highly diversified portfolio

The investment manager aims to deliver alpha by focusing the investment process on companies/sectors/countries that have embraced, or will embrace, a positive ESG trajectory within their business. The investment manager identifies investment opportunities that are aligned with the aim of generating alpha by focusing in particular on inclusion of companies/sectors/countries that will be strong ESG winners in the future, that have (or will have) a positive ESG profile improvement, while also investing in companies/sectors/countries that are currently ESG stewards.

Further, the Sub-Fund seeks to achieve an ESG score of its portfolio greater than that of the Benchmark

When analysing ESG score against the Benchmark, the Sub-Fund is compared with the ESG score of its Benchmark after 20% of the lowest ESG rated securities have been excluded from the Benchmark.

For more information, see the "Sustainable Investing-Taxonomy Regulation" section and the sub-fund's ESG/sustainability annex.

Investment Manager Amundi Asset Management US, Inc

Techniques and instruments Please refer to the section More about Derivatives and Techniques for information regarding the maximum and expected proportions of the Sub-Fund's assets that may be subject to securities financing transactions and total return swaps.

Main Risk

See "Risk Descriptions" for more information.

- Benchmark and Sub High Yield Fund performance risk
 - - Interest Rate
- Concentration Contingent convertible Legal bonds (Cocos)
 - Investment Fund
 - - Liquidity
 - Management
- Country Risk China Country Risk – MENA

Counterparty

countries

Market MBS/ABS

- Country Risk Russia
- Credit
- Currency
- Custody
- Default
- Derivatives
- Emerging Markets
- Hedging

- Operational
- Prepayment and extension
- Sustainable Investment
- Volatility
- Use of techniques and instruments

Risk management method Commitment.

Planning Your Investment

See "Investing in the Sub-Funds" for more information.

Recommended for retail investors

- With a basic knowledge of investing in funds and no or limited experience of investing in the Sub-Fund or similar funds.
- Who understand the risk of losing some or all of the capital
- Seeking to increase the value of their investment over the recommended holding period.

Recommended holding period 3 years.

Timing of transactions Requests received and accepted by 14:00 CET on a Business Day will ordinarily be processed at the NAV for that Valuation Day (D). Settlement occurs not later than D+3

Switching in/out Permitted (Group A)

Main Share Classes and Fees

| Class | Entry charge (Max) | Annual Distribution Fee | CDSC (Max) | Exit charge (Max) | Management Fee(Max) | Performance Fee (Max) | Administration Fee (Max) | Share Class | Management Fee (Max) |
|-------|--------------------------|-------------------------------|---------------|-------------------------|------------------------|--------------------------|-----------------------------|----------------|-------------------------|
| A | 4,50% | None | None | None | 1.10% | 20% | 0,23% | A2 | 1,20% |
| В | None | 1,00% ⁵ | $4,00\%^{1}$ | None | 1.20% | None | 0,23% | | |
| С | None | 1,00%5 | $1,00\%^2$ | None | 1.20% | None | 0,23% | | |
| Е | 4,00% | None | None | None | 1.05% | 20% | 0,23% | E2 | 1,20% |
| F | None | None | None | None | 1.70% | 20% | 0,23% | F2 | 1,85% |
| G | 3,00% | 0,20% | None | None | 1.20% | 20% | 0,23% | G2 | 1,35% |
| I | None | None | None | None | 0.45% | 20% | 0,15% | I2 | 0,50% |
| J | None | None | None | None | 0.45% | 20% | 0,10% | J2 | 0,50% |
| M | None | None | None | None | 0.50% | 20% | 0,15% | M2 | 0,55% |
| P | None | None | None | None | 0.60% | 20% | 0,23% | P2 | 0,70% |
| R | None | None | None | None | 0.50% | 20% | 0,23% | R2 | 0,60% |
| T | None | 1,00%5 | 2,00%3 | None | 1.20% | None | 0,23% | | |
| U | None | 1,00% ⁵ | 3,00%4 | None | 1.20% | None | 0,23% | | |

Share Classes A2, E2, F2, G2, I2, J2, M2, P2 and R2 Share Classes carry no performance fee and all charges other than management and performance fees remain as shown for the corresponding A, E, F, G, I, J, M, P and R Share Class.

1Decreases yearly, reaching zero 4 years after investment. 2Zero after 1 year of investment. 3Decreases yearly, reaching zero 2 years after investment. ⁴Decreases yearly, reaching zero 3 years after investment. ⁵Applies until automatic switching (see page 280)

Performance fee

Performance fee benchmark 100% ICE BofA ML Global High Yield USD Hedged Index.

Performance fee mechanism: ESMA compliant Performance Fee Mechanism. The Anniversary Date is December 31. The very first performance observation period will start on 1 January 2022 and may not end before 31 December 2022.

US High Yield Bond

(named "Pioneer US High Yield Bond" until 14 March 2024)

Objective and Investment Policy

Objective

Seeks to increase the value of your investment (through income and capital growth), and outperform the benchmark, over the recommended holding period, while achieving an ESG score greater than that of the benchmark.

Benchmark

ICE BofA ML US High Yield Index. Used for determining financial and ESG outperformance, and for risk monitoring.

Portfolio holdings

The sub-fund is actively managed. It extensively invests in below investment grade corporate bonds, convertible bondsand asset- and mortgage-backed securities (ABSs/ MBSs), from issuers in the United States of America.

Specifically, the sub-fund invests at least 70% of net assets in the above assets classes from issuers that are headquartered, or do most of their business, in the United States of America. These investments may include the following up to the stated percentages of net assets:

- perpetual bonds: 20%
- contingent convertible bonds (CoCos): 5%
- insurance-linked securities: 5%

For the remaining portion of net assets, the sub-fund may invest in the following up to the stated percentages of net assets:

- the above assets classes from Canadian and other issuers: 30% and 15%, respectively
- deposits: 30%
- money market instruments: 30%
- equities and equity-linked instruments: 10%
- UCITS/UCIs: 10%

The sub-fund may invest in emerging markets up to 15% of net assets. Subordinated bonds may represent up to 100% of net assets.

The sub-fund may or may not hedge currency risk at the portfolio level, at the discretion of the investment manager.

Derivatives and techniques

The sub-fund uses derivatives to reduce various risks (hedging), manage the portfolio more efficiently, and gain exposure (long or short) to various assets, markets or other investment opportunities.

The sub-fund intends to use total return swaps (see "More about Derivatives and Techniques" section).

Base currency EUR.

Management Process

Strategy

In actively managing the sub-fund, the investment manager uses market, issuer and credit analysis to identify issuers that appear more creditworthy than their ratings indicate.

The sub-fund is mainly exposed to the issuers of the benchmark, however, the management of the sub-fund is discretionary, and will invest in issuers not included in the benchmark. The sub-fund monitors risk exposure in relation to the benchmark however the extent of deviation from the benchmark is expected to be significant.

Sustainability approach

In seeking to outperform the benchmark for environmental, social or governance (ESG) characteristics, the investment manager integrates sustainability risks and opportunities in the investment process. This includes favouring issuers with comparatively higher ESG scores and limiting or prohibiting exposure to issuers with certain controversial behaviors or products.

The sub-fund promotes ESG characteristics pursuant to Article 8 of the Disclosure Regulation.

For more information, see the "Sustainable Investing-Taxonomy Regulation" section and the sub-fund's ESG/sustainability annex.

Investment Manager Amundi Asset Management US, Inc.

Main Risks

See "Risk Descriptions" for more information.

- Concentration
- Contingent convertible bonds (Cocos)
- Counterparty
- Credit
- Currency
- Default
- Derivatives
- Emerging markets
- Equity
- Hedging

- High yield
- Interest rate
- Investment fund
- Liquidity
- Management
- Market
- MBS/ABS
- Operational
- Prepayment and extension
- Sustainable Investment

Risk management method Commitment.

See "Investing in the Sub-Funds" for more information.

Recommended for retail investors

- · With a basic knowledge of investing in funds and no or limited experience of investing in the Sub-Fund or similar funds.
- Who understand the risk of losing some or all of the capital invested.
- · Seeking to increase the value of their investment and provide income over the recommended holding period.

Recommended holding period 4 years.

Timing of transactions Requests received and accepted by 14:00 CET on a Business Day will ordinarily be processed at the NAV for that Valuation Day (D). Settlement occurs not later than D+3

Switching in/out Permitted (Group A).

Main Share Classes and Fees

| Class | Entry charge (Max) | Annual Distribution Fee | CDSC (Max) | Exit charge (Max) | Management Fee (Max) | Performance Fee (Max) | Administration Fee (Max) | Share Class | Management Fee (Max) |
|-------|--------------------|-------------------------------|---------------|----------------------|-------------------------|--------------------------|-----------------------------|----------------|-------------------------|
| A | 4.50% | None | None | None | 1.35% | 20.00% | 0.23% | A2 | 1.45% |
| В | None | 1.00%5 | 4.00%1 | None | 1.20% | None | 0.23% | | |
| С | None | 1.00%5 | 1.00%2 | None | 1.20% | None | 0.23% | | |
| Е | 4.00% | None | None | None | 1.05% | 20.00% | 0.23% | E2 | 1.20% |
| F | None | None | None | None | 1.70% | 20.00% | 0.23% | F2 | 1.85% |
| G | 3.00% | 0.20% | None | None | 1.20% | 20.00% | 0.23% | G2 | 1.35% |
| I | None | None | None | None | 0.45% | 20.00% | 0.15% | I2 | 0.50% |
| J | None | None | None | None | 0.45% | 20.00% | 0.10% | J2 | 0.50% |
| M | None | None | None | None | 0.50% | 20.00% | 0.15% | M2 | 0.55% |
| P | None | None | None | None | 0.60% | 20.00% | 0.23% | P2 | 0.70% |
| R | None | None | None | None | 0.50% | 20.00% | 0.23% | R2 | 0.60% |
| T | None | 1.00%5 | $2.00\%^{3}$ | None | 1.20% | None | 0.23% | | |
| U | None | 1.00%5 | 3.00%4 | None | 1.20% | None | 0.23% | | |

^{*}Share Classes A2, E2, F2, G2, I2, J2, M2, P2 and R2 Share Classes carry no performance fee and all charges other than management and performance fees remain as shown for the corresponding A, E, F, G, I, J, M, P and R Share Class.

Performance fee

Performance fee benchmark ICE BofA ML U.S. High Yield Index.

Performance fee mechanism: ESMA compliant Performance Fee Mechanism. The Anniversary Date is 30 June. Exceptionally, the very first performance observation period will start on 1 February 2022 and may not end before 30 June 2023.

Decreases yearly, reaching zero 4 years after investment. ²Zero after 1 year of investment. ³Decreases yearly, reaching zero 2 years after investment.

⁴Decreases yearly, reaching zero 3 years after investment. ⁵Applies until automatic switching (see page 280)

European Subordinated Bond ESG

Objective and Investment Policy

Objective

To achieve a combination of income and capital growth (total return) over the recommended holding period.

Investments

The Sub-Fund is a financial product that promotes ESG characteristics pursuant to Article 8 of the Disclosure Regulation.

The Sub-Fund invests mainly in subordinated corporate bonds issued by European issuers.

Specifically, the Sub-Fund invests at least 51% of net assets in subordinated corporate bonds (including contingent convertible bonds), and at least 51% of net assets in securities and instruments, of issuers that are headquartered, or do substantial business, in developed countries.

While complying with the above policies, the Sub-Fund may also invest in other types of bonds, convertible bonds, money market instruments, in deposits, and in the following up to these percentages of net assets:

- equities and equity-linked instruments: 10%
- UCITS/UCIs: 10%

Whilst the investment manager aims to invest in ESG Rated securities not all investments of the Sub-Fund will have an ESG rating and in any event such investments will not be more than 10% of the Sub-Fund.

There are no rating or currency constraints on these investments. Noneuro investments are aimed to be hedged against the euro.

Benchmark

The Sub-Fund is actively managed and uses the Euro Short Term Rate Index (ESTER) (the "Benchmark") a posteriori as an indicator for assessing the Sub-Fund's performance and, as regards the performance fee, as a benchmark used by relevant share classes, for calculating the performance fees. There are no constraints relative to any such Benchmark restraining portfolio construction.

Derivatives

The Sub-Fund makes use of derivatives to reduce various risks, for efficient portfolio management and as a way to gain exposure (long or short) to various assets, markets or other investment opportunities (including derivatives which focus on credit, interest rates, foreign exchange, volatility and inflation). The Sub-Fund may use credit derivatives (up to 40% of net assets).

Base currency EUR.

Management Process

The investment team analyses interest rate and economic trends (top-down) to identify geographic areas and sectors that appear likely to offer the best risk-adjusted returns. The investment team then uses both technical and fundamental analysis, including credit analysis, to select issuers and securities (bottom-up) and to construct a diversified portfolio. Further, the Sub-Fund seeks to achieve an ESG score of its portfolio greater than that of its investment universe. When analysing ESG score against its investment universe, the Sub-Fund is compared with the ESG score of its investment universe after 20% of the lowest ESG rated securities have been excluded from the investment universe.

For more information, see the "Sustainable Investing-Taxonomy Regulation" section and the sub-fund's ESG/sustainability annex.

Investment Manager Amundi Asset Management.

Techniques and instruments

Please refer to the section More about Derivatives and Techniques for information regarding the maximum and expected proportions of the Sub-Fund's assets that may be subject to securities financing transactions and total return swaps.

Main Risks

See "Risk Descriptions" for more information. The Sub-Fund may involve above-average volatility and risk of loss.

- Concentration
- Contingent convertible bonds (Cocos)
- Counterparty
- Credit
- DefaultDerivatives
- Hedging
- High Yield
- Interest rate

- Investment fund
- Leverage
- LiquidityManagement
- Market
- Operational
- Prepayment and extension
- Sustainable Investment
- Use of techniques and instruments

Risk management method Commitment

See "Investing in the Sub-Funds" for more information.

Recommended for retail investors

- With a basic knowledge of investing in funds and no or limited experience of investing in the Sub-Fund or similar funds.
- Who understand the risk of losing some or all of the capital invested.
- Seeking to increase the value of their investment and provide income over the recommended holding period.

Recommended holding period 5 years.

Timing of transactions Requests received and accepted by 14:00 CET on a Business Day will ordinarily be processed at the NAV for that Valuation Day (D). Settlement occurs not later than D+3

Switching in/out Permitted (Group A).

Main Share Classes and Fees

| Class | Entry charge (Max) | Annual Distribution Fee | CDSC (Max) | Exit charge (Max) | Management Fee (Max) | Performance Fee (Max) | Administration Fee (Max) | Share Class | Management Fee (Max) |
|-------|-----------------------|-------------------------------|---------------|----------------------|-------------------------|--------------------------|-----------------------------|----------------|-------------------------|
| A | 4.50% | None | None | None | 1.10% | 20.00% | 0.23% | A2 | 1.20% |
| В | None | $1.00\%^{5}$ | $4.00\%^{1}$ | None | 1.10% | None | 0.23% | | |
| С | None | 1.00%5 | $1.00\%^{2}$ | None | 1.10% | None | 0.23% | | |
| Е | 4.00% | None | None | None | 1.05% | 20.00% | 0.23% | E2 | 1.20% |
| F | None | None | None | None | 1.70% | 20.00% | 0.23% | F2 | 1.85% |
| G | 3.00% | 0.20% | None | None | 1.20% | 20.00% | 0.23% | G2 | 1.35% |
| I | None | None | None | None | 0.45% | 20.00% | 0.15% | I2 | 0.55% |
| J | None | None | None | None | 0.45% | 20.00% | 0.10% | J2 | 0.55% |
| M | None | None | None | None | 0.55% | 20.00% | 0.15% | M2 | 0.60% |
| P | None | None | None | None | 0.55% | 20.00% | 0.23% | P2 | 0.65% |
| R | None | None | None | None | 0.45% | 20.00% | 0.23% | R2 | 0.55% |
| T | None | 1.00%5 | $2.00\%^{3}$ | None | 1.10% | None | 0.23% | | |
| U | None | 1.00%5 | $3.00\%^{4}$ | None | 1.10% | None | 0.23% | | |

Share Classes A2, E2, F2, G2, I2, J2, M2, P2 and R2 Share Classes carry no performance fee and all charges other than management and performance fees remain as shown for the corresponding A, E, F, G, I, J, M, P and R Share Class.

Decreases yearly, reaching zero 4 years after investment. Zero after 1 year of investment. Decreases yearly, reaching zero 2 years after investment. ⁴Decreases yearly, reaching zero 3 years after investment. ⁵Applies until automatic switching (see page 280)

Performance fee

Performance fee benchmark Euro Short Term Rate Index (ESTER) + 2.00%.

Performance fee mechanism: ESMA compliant Performance Fee Mechanism. The Anniversary Date is 31 December. Exceptionally, the very first performance observation period started on 1 December 2021 and may not end before 31 December 2022.

Global Aggregate Bond

Objective and Investment Policy

Objective

To achieve a combination of income and capital growth (total return).

Investments

The Sub-Fund is a financial product that promotes ESG characteristics pursuant to Article 8 of the Disclosure Regulation.

The Sub-Fund invests mainly in investment-grade debt instruments (bonds and money market instruments) of issuers around the world, including emerging markets. Investments may include mortgage-backed securities (MBS) and asset-backed securities (ABS).

Specifically, the Sub-Fund invests at least 67% of assets in debt instruments that are issued or guaranteed by OECD governments or issued by corporate entities, including investment-grade MBSs and ABSs. There are no currency constraints on these investments. The Sub-Fund may invest less than 25% of the net assets in Chinese bonds denominated in local currency and investments may be made indirectly or directly (i.e. via Direct CIBM access) in Chinese bonds. The mortgages underlying the MBSs may be commercial or residential, and the MBSs may or may not have any form of government credit backing.

The Sub-Fund's exposure to MBSs, ABSs and European CLOs is limited to 40% of net assets. This includes indirect exposure gained through to-be-announced securities (TBA), which is limited to 20% of net assets and European CLOs, which is limited to 10% of net assets.

The Sub-Fund invests at least 70% of assets in investment-grade securities

While complying with the above policies, the Sub-Fund may also invest in other types of debt instruments, in deposits, and in the following up to these percentages of net assets:

- convertible bonds: 25%
- equities and equity-linked instruments: 10%
- UCITS/UCIs: 10%

The Sub-Fund's exposure to contingent convertible bonds is limited to 10% of net assets.

Benchmark

The Sub-Fund is actively managed by reference to and seeks to outperform (after applicable fees) the Bloomberg Global Aggregate Hedged (USD) Index (the "Benchmark") over the recommended holding period. The Sub-Fund is mainly exposed to the issuers of the Benchmark, however, the management of the Sub-Fund is discretionary, and will be exposed to issuers not included in the Benchmark. The Sub-Fund monitors risk exposure in relation to the Benchmark however the extent of deviation from the Benchmark is expected to be significant.

Derivatives

The Sub-Fund makes use of derivatives to reduce various risks, for efficient portfolio management and as a way to gain exposure (long or short) to various assets, markets or other investment opportunities (including derivatives which focus on credit interest rates and foreign exchange). The Sub-Fund may use credit derivatives (up to 40% of net assets).

Base currency USD

Management Process

The investment team uses a wide range of strategic and tactical positions, including arbitrage among credit, interest rate and currency markets, in assembling a highly diversified portfolio.

Further, the Sub-Fund seeks to achieve an ESG score of its portfolio greater than that of its investment universe.

For more information, see the "Sustainable Investing–Taxonomy Regulation" section and the sub-fund's ESG/sustainability annex.

Investment Manager Amundi (UK) Limited.

Sub-Investment Manager Partially delegated to Amundi Asset Management US, Inc and Amundi Asset Management

Techniques and instruments

Please refer to the section More about Derivatives and Techniques for information regarding the maximum and expected proportions of the Sub-Fund's assets that may be subject to securities financing transactions and total return swaps.

Main Risks

See "Risk Descriptions" for more information. The Sub-Fund may involve above-average volatility and risk of loss.

- Contingent convertible bonds (Cocos)
- Counterparty
- · Country risk China
- Credit
- Currency
- Default
- Derivatives
- Emerging markets
- Hedging
- High Yield
- Interest rate

- Investment fund
- Leverage
- Liquidity
- Management
- Market
- MBS/ABS
- Operational
- Prepayment and extension
- Sustainable Investment
- Use of techniques and instruments

Risk management method Absolute VaR.

Expected gross leverage 700%.

For further information on leverage please see the section Management And Monitoring Of Global Risk Exposure

See "Investing in the Sub-Funds" for more information.

Recommended for retail investors

- With a basic knowledge of investing in funds and no or limited experience of investing in the Sub-Fund or similar funds.
- Who understand the risk of losing some or all of the capital invested.
- Seeking to increase the value of their investment and provide income over the recommended holding period.

Recommended holding period 3 years.

Timing of transactions Requests received and accepted by 14:00 CET on a Business Day will ordinarily be processed at the NAV for that Valuation Day (D). Settlement occurs not later than D+3

Switching in/out Permitted (Group A).

Main Share Classes and Fees

| Class | Entry charge (Max) | Annual Distribution Fee | CDSC (Max) | Exit charge (Max) | Management Fee (Max) | Performance Fee (Max) | Administration Fee (Max) | Share Class | Management Fee (Max) |
|-------|-----------------------|-------------------------------|---------------|-------------------|-------------------------|--------------------------|-----------------------------|----------------|-------------------------|
| A | 4.50% | None | None | None | 0.80% | 20.00% | 0.23% | A2 | 0.95% |
| В | None | 1.00%5 | $4.00\%^{1}$ | None | 0.95% | None | 0.23% | | |
| С | None | 1.00%5 | $1.00\%^{2}$ | None | 0.95% | None | 0.23% | | |
| Е | 4.00% | None | None | None | 0.65% | 20.00% | 0.23% | E2 | 0.80% |
| F | None | None | None | None | 1.30% | 20.00% | 0.23% | F2 | 1.45% |
| G | 3.00% | 0.20% | None | None | 0.80% | 20.00% | 0.23% | G2 | 0.95% |
| I | None | None | None | None | 0.40% | 20.00% | 0.15% | I2 | 0.45% |
| J | None | None | None | None | 0.40% | 20.00% | 0.10% | J2 | 0.45% |
| M | None | None | None | None | 0.40% | 20.00% | 0.15% | M2 | 0.45% |
| P | None | None | None | None | 0.45% | 20.00% | 0.23% | P2 | 0.55% |
| R | None | None | None | None | 0.40% | 20.00% | 0.23% | R2 | 0.45% |
| T | None | 1.00%5 | $2.00\%^{3}$ | None | 0.95% | None | 0.23% | | |
| U | None | 1.00%5 | 3.00%4 | None | 0.95% | None | 0.23% | | |

Share Classes A2, E2, F2, G2, I2, J2, M2, P2 and R2 Share Classes carry no performance fee and all charges other than management and performance fees remain as shown for the corresponding A, E, F, G, I, J, M, P and R Share Class.

¹Decreases yearly, reaching zero 4 years after investment. ²Zero after 1 year of investment. ³Decreases yearly, reaching zero 2 years after investment. ⁴Decreases yearly, reaching zero 3 years after investment. ⁵Applies until automatic switching (see page 280)

Performance fee

Performance fee benchmark Bloomberg Global Aggregate Hedged (USD) Index.

Performance fee measurement period: ESMA compliant Performance Fee Mechanism. The Anniversary Date is 31 December. Exceptionally, the very first performance observation period started on 1 December 2021 and may not end before 31 December 2022.

Global Bond

Objective and Investment Policy

Objective

To achieve a combination of income and capital growth (total return). Investments

Investments

The Sub-Fund invests mainly in investment-grade bonds of issuers in OECD countries. Investments may include mortgage-backed securities (MBS) and asset-backed securities (ABS).

Specifically, the Sub-Fund invests at least 67% of assets in investment-grade bonds that are either issued or guaranteed by OECD governments or supranational entities (at least 60% of assets), or issued by corporate entities. There are no currency constraints on these investments.

While complying with the above policies, the Sub-Fund may also invest in other types of bonds, in money market instruments, in deposits, and in the following up to these percentages of net assets:

- convertible bonds: 25%

- ABSs and MBSs: 20%

- equities and equity-linked instruments: 10%

- UCITS/UCIs: 10%

The Sub-Fund's exposure to contingent convertible bonds is limited to 10% of net assets.

Benchmark

The Sub-Fund is actively managed by reference to and seeks to outperform (after applicable fees) the J.P. Morgan Government Bond Global All Maturities Unhedged in USD Index (the "Benchmark") over the recommended holding period. The Sub-Fund is mainly exposed to the issuers of the Benchmark, however, the management of the Sub-Fund is discretionary, and will be exposed to issuers not included in the Benchmark. The Sub-Fund monitors risk exposure in relation to the Benchmark however the extent of deviation from the Benchmark is expected to be significant.

Derivatives

The Sub-Fund makes use of derivatives to reduce various risks, for efficient portfolio management and as a way to gain exposure (long or short) to various assets, markets or other investment opportunities (including derivatives which focus on credit, interest rates and foreign exchange). The Sub-Fund may use credit derivatives (up to 40% of net assets).

Base currency USD.

Management Process

The Sub-Fund integrates Sustainability Factors in its investment process and takes into account principal adverse impacts of investment decisions on Sustainability Factors as outlined in more detail in section "Sustainable Investing" of the Prospectus. The investment team analyses interest rate and economic trends (top-down) to identify the strategies that appear likely to offer the best risk-adjusted returns. The investment team uses a wide range of strategic and tactical positions, including arbitrage among credit, interest rate and currency markets, in assembling a highly diversified portfolio.

Given the Sub-Funds' investment focus, the investment manager of the Sub-Fund does not integrate a consideration of environmentally sustainable economic activities (as prescribed in the Taxonomy Regulation) into the investment process for the Sub-Fund. Therefore, for the purpose of the Taxonomy Regulation, it should be noted that the investments underlying the Sub-Fund do not take into account the EU criteria for environmentally sustainable economic activities.

Investment Manager Amundi (UK) Limited.

Techniques and instruments

Please refer to the section More about Derivatives and Techniques for information regarding the maximum and expected proportions of the Sub-Fund's assets that may be subject to securities financing transactions and total return swaps.

Main Risks

See "Risk Descriptions" for more information. The Sub-Fund may involve above-average volatility and risk of loss.

 Contingent convertible bonds (Cocos)

Counterparty

Credit

Currency

DerivativesDefault

Emerging markets

HedgingHigh Yield

Interest rate

Investment fund

Leverage

Liquidity

Management

Market

MBS/ABS

Operational

Prepayment and extension

Sustainable Investment

 Use of techniques and instruments

Risk management method Absolute VaR.

Expected gross leverage 900%.

For further information on leverage please see the section Management And Monitoring Of Global Risk Exposure

Planning Your Investment

See "Investing in the Sub-Funds" for more information.

Recommended for retail investors

- With a basic knowledge of investing in funds and no or limited experience of investing in the Sub-Fund or similar funds.
- Who understand the risk of losing some or all of the capital invested.
- Seeking to increase the value of their investment and provide income over the recommended holding period.

Recommended holding period 3 years.

Timing of transactions Requests received and accepted by 14:00 CET on a Business Day will ordinarily be processed at the NAV for that Valuation Day (D). Settlement occurs not later than D+3

Switching in/out Permitted (Group A).

Main Share Classes and Fees

| Class | Entry charge (Max) | Annual Distribution Fee | CDSC (Max) | Exit charge (Max) | Management Fee (Max) | Performance Fee (Max) | Administration Fee (Max) | Share Class | Management Fee (Max) |
|-------|-----------------------|-------------------------------|---------------|-------------------|-------------------------|--------------------------|-----------------------------|----------------|-------------------------|
| A | 4.50% | None | None | None | 0.80% | 20.00% | 0.23% | A2 | 0.90% |
| В | None | 1.00%5 | $4.00\%^{1}$ | None | 0.90% | None | 0.23% | | |
| С | None | $1.00\%^{5}$ | $1.00\%^{2}$ | None | 0.90% | None | 0.23% | | |
| Е | 4.00% | None | None | None | 0.45% | 20.00% | 0.23% | E2 | 0.60% |
| F | None | None | None | None | 1.10% | 20.00% | 0.23% | F2 | 1.25% |
| G | 3.00% | 0.20% | None | None | 0.60% | 20.00% | 0.23% | G2 | 0.75% |
| I | None | None | None | None | 0.35% | 20.00% | 0.15% | I2 | 0.40% |
| J | None | None | None | None | 0.35% | 20.00% | 0.10% | J2 | 0.40% |
| M | None | None | None | None | 0.35% | 20.00% | 0.15% | M2 | 0.40% |
| P | None | None | None | None | 0.40% | 20.00% | 0.23% | P2 | 0.50% |
| R | None | None | None | None | 0.35% | 20.00% | 0.23% | R2 | 0.40% |
| T | None | 1.00%5 | $2.00\%^{3}$ | None | 0.90% | None | 0.23% | | |
| U | None | $1.00\%^{5}$ | $3.00\%^{4}$ | None | 0.90% | None | 0.23% | | |

Share Classes A2, E2, F2, G2, I2, J2, M2, P2 and R2 Share Classes carry no performance fee and all charges other than management and performance fees remain as shown for the corresponding A, E, F, G, I, J, M, P and R Share Class.

Performance fee

Performance fee benchmark JP Morgan Government Bond Global All Maturities Index.

Performance fee measurement period: ESMA compliant Performance Fee Mechanism. The Anniversary Date is 31 December. Exceptionally, the very first performance observation period started on 1 December 2021 and may not end before 31 December 2022.

¹Decreases yearly, reaching zero 4 years after investment. ²Zero after 1 year of investment. ³Decreases yearly, reaching zero 2 years after investment. ⁴Decreases yearly, reaching zero 3 years after investment. ⁵Applies until automatic switching (see page 280)

Global Corporate Bond

Objective and Investment Policy

Objective

To achieve a combination of income and capital growth (total return).

Investments

The Sub-Fund is a financial product that promotes ESG characteristics pursuant to Article 8 of the Disclosure Regulation.

The Sub-Fund invests mainly in bonds of companies around the world. Investments may include mortgage-backed securities (MBS) and asset-backed securities (ABS).

Specifically, the Sub-Fund invests at least 67% of assets in bonds, and may invest up to 15% of assets in below-investment-grade securities. There are no currency constraints on these investments.

While complying with the above policies, the Sub-Fund may also invest in other types of bonds, in money market instruments, in deposits, and in the following up to these percentages of net assets:

- convertible bonds: 25%

- ABSs and MBSs: 20%

- equities and equity-linked instruments: 10%

- UCITS/UCIs: 10%

The Sub-Fund's exposure to contingent convertible bonds is limited to 10% of net assets.

Benchmark

The Sub-Fund is actively managed by reference to and seeks to outperform (after applicable fees) the ICE BofA ML Global Large Cap Corporate USD Hedged Index (the "Benchmark") over the recommended holding period. The Sub-Fund is mainly exposed to the issuers of the Benchmark, however, the management of the Sub-Fund is discretionary, and will be exposed to issuers not included in the Benchmark. The Sub-Fund monitors risk exposure in relation to the Benchmark however the extent of deviation from the Benchmark is expected to be significant. The Benchmark is a broad market index, which does not assess or include its constituents according to environment characteristics and therefore is not aligned with the environmental characteristics promoted by the Sub-Fund.

Derivatives

The Sub-Fund makes use of derivatives to reduce various risks, for efficient portfolio management and as a way to gain exposure (long or short) to various assets, markets or other investment opportunities (including derivatives which focus on credit, interest rates and foreign exchange). The Sub-Fund may use credit derivatives (up to 40% of net assets).

Base currency USD.

Management Process

The investment team analyses interest rate and economic trends (top-down) to identify the geographic areas that appear likely to offer the best risk-adjusted returns. The investment team then uses both technical and fundamental analysis, including credit analysis, to select sectors and securities (bottom-up) and to construct a highly diversified portfolio.

Further, the Sub-Fund seeks to achieve an ESG score of its portfolio greater than that of the Benchmark.

For more information, see the "Sustainable Investing-Taxonomy Regulation" section and the sub-fund's ESG/sustainability annex.

Investment Manager Amundi (UK) Limited.

Techniques and instruments

Please refer to the section More about Derivatives and Techniques for information regarding the maximum and expected proportions of the Sub-Fund's assets that may be subject to securities financing transactions and total return swaps.

Main Risks

See "Risk Descriptions" for more information. The Sub-Fund may involve above-average volatility and risk of loss.

 Contingent convertible bonds (Cocos)

Counterparty

Credit

Currency

DefaultDerivatives

Emerging markets

Hedging

High Yield

Interest rate

Investment fund

LeverageLiquidity

Management

Market

MBS/ABS

Operational

Prepayment and extension

Sustainable Investment

 Use of techniques and instruments

Risk management method Absolute VaR.

Expected gross leverage 500%.

For further information on leverage please see the section Management And Monitoring Of Global Risk Exposure

See "Investing in the Sub-Funds" for more information.

Recommended for retail investors

- With a basic knowledge of investing in funds and no or limited experience of investing in the Sub-Fund or similar funds.
- Who understand the risk of losing some or all of the capital invested.
- Seeking to increase the value of their investment and provide income over the recommended holding period.

Recommended holding period 3 years.

Timing of transactions Requests received and accepted by 14:00 CET on a Business Day will ordinarily be processed at the NAV for that Valuation Day (D). Settlement occurs not later than D+3

Switching in/out Permitted (Group A).

Main Share Classes and Fees

| Class | Entry charge (Max) | Annual Distribution Fee | CDSC (Max) | Exit charge (Max) | Management Fee (Max) | Performance Fee (Max) | Administration Fee (Max) | Share Class | Management Fee (Max) |
|-------|--------------------|-------------------------------|---------------|-------------------------|-------------------------|--------------------------|-----------------------------|----------------|-------------------------|
| A | 4.50% | None | None | None | 0.90% | 20.00% | 0.23% | A2 | 1.00% |
| В | None | $1.00\%^{5}$ | $4.00\%^{1}$ | None | 0.90% | None | 0.23% | | |
| С | None | 1.00%5 | $1.00\%^{2}$ | None | 0.90% | None | 0.23% | | |
| E | 4.00% | None | None | None | 0.65% | 20.00% | 0.23% | E2 | 0.80% |
| F | None | None | None | None | 1.30% | 20.00% | 0.23% | F2 | 1.45% |
| G | 3.00% | 0.20% | None | None | 0.80% | 20.00% | 0.23% | G2 | 0.95% |
| I | None | None | None | None | 0.40% | 20.00% | 0.15% | I2 | 0.45% |
| J | None | None | None | None | 0.40% | 20.00% | 0.10% | J2 | 0.45% |
| M | None | None | None | None | 0.40% | 20.00% | 0.15% | M2 | 0.45% |
| P | None | None | None | None | 0.55% | 20.00% | 0.23% | P2 | 0.65% |
| R | None | None | None | None | 0.45% | 20.00% | 0.23% | R2 | 0.55% |
| T | None | 1.00%5 | $2.00\%^{3}$ | None | 0.90% | None | 0.23% | | |
| U | None | $1.00\%^{5}$ | $3.00\%^{4}$ | None | 0.90% | None | 0.23% | | |

Share Classes A2, E2, F2, G2, I2, J2, M2, P2 and R2 Share Classes carry no performance fee and all charges other than management and performance fees remain as shown for the corresponding A, E, F, G, I, J, M, P and R Share Class.

Performance fee

 $Performance \ fee \ benchmark \ CE \ BofA \ ML \ Global \ Large \ Cap \ Corporate \ USD \ Hedged \ Index.$

Performance fee measurement period: ESMA compliant Performance Fee Mechanism. The Anniversary Date is 31 December. Exceptionally, the very first performance observation period started on 1 December 2021 and may not end before 31 December 2022.

¹Decreases yearly, reaching zero 4 years after investment. ²Zero after 1 year of investment. ³Decreases yearly, reaching zero 2 years after investment. ⁴Decreases yearly, reaching zero 3 years after investment. ⁵Applies until automatic switching (see page 280)

Global Corporate ESG Improvers Bond

Objective and Investment Policy

Objective

Seeks to achieve a combination of income and capital growth (total return) over the recommended holding period.

Investments

The Sub-Fund is a financial product that promotes ESG characteristics pursuant to Article 8 of the Disclosure Regulation.

The Sub-Fund invests mainly in bonds of companies around the world, including emerging markets. Specifically, the Sub-Fund invests at least 67% of assets in bonds, and may invest up to 15% of assets in below-investment-grade securities. There are no currency constraints on these investments.

Whilst the investment manager aims to invest in ESG Rated securities not all investments of the Sub-Fund will have an ESG rating and in any event such investments will not be more than 10% of the Sub-Fund.

While complying with the above policies, the Sub-Fund may also invest in other types of bonds, in money market instruments, in deposits, and in the following up to these percentages of net assets:

convertible bonds: 25%ABSs and MBSs: 20%

- equities and equity-linked instruments: 10%

- UCITS/UCIs: 10%

The Sub-Fund's exposure to contingent convertible bonds is limited to 10% of net assets.

Benchmark

The Sub-Fund is actively managed by reference to and seeks to outperform (after applicable fees) the ICE BofA ML Global Large Cap Corporate USD Hedged Index (the "Benchmark") over the recommended holding period. The Sub-fund is mainly exposed to the issuers of the Benchmark, however, the management of the Sub-Fund is discretionary, and will invest in issuers not included in the Benchmark. The Sub-Fund monitors risk exposure in relation to the Benchmark however the extent of deviation from the Benchmark is expected to be material. The Benchmark is a broad market index, which does not assess or include its constituents according to environment characteristics and therefore is not aligned with the environmental characteristics promoted by the Sub-Fund.

Derivatives

The Sub-Fund makes use of derivatives to reduce various risks, for efficient portfolio management and as a way to gain exposure (long or short) to various assets, markets or other investment opportunities (including derivatives which focus on credit, interest rates and foreign exchange). The sub-fund may use credit derivatives (up to 40% of net assets).

Base currency USD.

Management Process

The investment team analyses interest rate, economic and ESG trends (top-down) to identify the geographic areas and sectors that appear likely to offer the best risk-adjusted returns. The investment team then uses both technical and fundamental analysis, including credit and ESG analysis, to select securities (bottom-up) and to construct a highly diversified portfolio.

The investment manager aims to deliver alpha by focusing the investment process on companies/sectors/countries that have embraced, or will embrace, a positive ESG trajectory within their business. The investment manager identifies investment opportunities that are aligned with the aim of generating alpha by focusing in particular on inclusion of companies/sectors/countries that will be strong ESG winners in the future, that have (or will have) a positive ESG profile improvement, while also investing in companies/sectors/countries that are currently ESG stewards.

Further, the Sub-Fund seeks to achieve an ESG score of its portfolio greater than that of the Benchmark.

When analysing ESG score against the Benchmark, the Sub-Fund is compared with the ESG score of its Benchmark after 20% of the lowest ESG rated securities have been excluded from the Benchmark.

For more information, see the "Sustainable Investing-Taxonomy Regulation" section and the sub-fund's ESG/sustainability annex.

Investment Manager Amundi (UK) Limited.

Techniques and instruments Please refer to the section More about Derivatives and Techniques for information regarding the maximum and expected proportions of the Sub-Fund's assets that may be subject to securities financing transactions and total return swaps.

Main Risks

See "Risk Descriptions" for more information.

 Contingent convertible bonds (Cocos)

Counterparty

CreditCurrency

CurrencyDefault

DerivativesEmerging Markets

HedgingHigh Yield

Interest rate

Investment fund

Leverage

LiquidityManagement

Market

MBS/ABS

Operational

Prepayment and extension

Sustainable Investment

Use of techniques and instruments

Risk management method Absolute VaR. Expected gross leverage 500%.

See "Investing in the Sub-Funds" for more information.

Recommended for retail investors

- With a basic knowledge of investing in funds and no or limited experience of investing in the Sub-Fund or similar funds.
- Who understand the risk of losing some or all of the capital invested.
- Seeking to increase the value of their investment over the recommended holding period.

Recommended holding period 3 years.

Timing of transactions Requests received and accepted by 14:00 CET on a Business Day will ordinarily be processed at the NAV for that Valuation Day (D). Settlement occurs not later than D+3 **Switching in/out Permitted** (Group A).

Main Share Classes and Fees

| Class | Entry charge (Max) | Annual Distributi on Fee | CDSC (Max) | Exit charge (Max) | Management Fee (Max) | Performanc e Fee (Max) | Administrati on Fee (Max) | Share Class | Manageme nt Fee (Max) |
|-------|--------------------------|--------------------------------|---------------|-------------------------|-------------------------|---------------------------|---------------------------------|----------------|-----------------------------|
| A | 4,50% | None | None | None | 0.90% | 20% | 0,23% | A2 | 1,00% |
| В | None | 1,00%5 | 4,00%1 | None | 1.00% | None | 0,23% | | |
| С | None | 1,00%5 | 1,00%2 | None | 1.00% | None | 0,23% | | |
| Е | 4,00% | None | None | None | 0.65% | 20% | 0,23% | E2 | 0,80% |
| F | None | None | None | None | 1.30% | 20% | 0,23% | F2 | 1,45% |
| G | 3,00% | 0,20% | None | None | 0.80% | 20% | 0,23% | G2 | 0, 95% |
| I | None | None | None | None | 0.40% | 20% | 0,15% | I2 | 0,45% |
| J | None | None | None | None | 0.40% | 20% | 0,10% | J2 | 0,45% |
| M | None | None | None | None | 0.40% | 20% | 0,15% | M2 | 0,45% |
| P | None | None | None | None | 0.55% | 20% | 0,23% | P2 | 0,65% |
| R | None | None | None | None | 0.45% | 20% | 0,23% | R2 | 0,55% |
| T | None | 1,00%5 | 2,00%3 | None | 1.00% | None | 0,23% | | |
| U | None | 1,00%5 | 3,00%4 | None | 1.00% | None | 0,23% | | |

Share Classes A2, E2, F2, G2, I2, J2, M2, P2 and R2 Share Classes carry no performance fee and all charges other than management and performance fees remain as shown for the corresponding A, E, F, G, I, J, M, P and R Share Class.

Performance fee

Performance fee benchmark 100% ICE BofA ML Global Large Cap Corporate USD Hedged Index.

Performance fee mechanism: ESMA compliant Performance Fee Mechanism. The Anniversary Date is 31 December. Exceptionally, the very first performance observation period started on 1 December 2021 and may not end before 31 December 2022.

¹Decreases yearly, reaching zero 4 years after investment. ²Zero after 1 year of investment. ³Decreases yearly, reaching zero 2 years after investment. ⁴Decreases yearly, reaching zero 3 years after investment. ⁵Applies until automatic switching (see page 280)

Net Zero Ambition Global Corporate Bond

Objective and Investment Policy

Objective

Seeks to achieve a combination of income and capital growth (total return) over the recommended holding period, while aiming to contribute reducing the carbon intensity of its portfolio.

Investments

The Sub-Fund is a financial product that promotes ESG characteristics pursuant to Article 8 of the Disclosure Regulation.

The Sub-Fund invests mainly in bonds of companies around the world. Specifically, the sub-fund invests at least 67% of net assets in bonds, including up to 15% of net assets in emerging markets, and may invest up to 15% of net assets in below-investment-grade securities. There are no currency constraints on these investments. The Sub-Fund's portfolio is constructed in such a way to have a carbon intensity which is aligned with the Solactive Paris Aligned Global Corporate Index.

Whilst the investment manager aims to invest in ESG Rated securities not all investments of the Sub-Fund will have an ESG rating and in any event such investments will not be more than 10% of the Sub-Fund.

While complying with the above policies, the sub-fund may also invest in the following assets:

- other types of bonds,
- money market instruments, and deposits (for treasury purposes and in case of unfavorable market conditions),

and in the following, up to these percentages of net assets:

- convertible bonds: 25%ABSs and MBSs: 20%
- equities and equity-linked instruments: 10%
- perpetual bonds: 40%UCITS/UCIs: 10%

The sub-fund's exposure to contingent convertible bonds is limited to 10% of net assets.

Benchmark

The Sub-Fund is actively managed by reference to and seeks to outperform (after applicable fees) the Solactive Paris Aligned Global Corporate USD Hedged Index⁷ (the "Benchmark") over the recommended holding period. The Sub-fund is mainly exposed to the issuers of the Benchmark, however, the management of the Sub-Fund is discretionary, and will invest in issuers not included in the Benchmark. The Sub-Fund monitors risk exposure in relation to the Benchmark however the extent of deviation from the benchmark is expected to be material.

The Benchmark is comprised of broad market indices, which assesses and includes its constituents according to environment characteristics and therefore is aligned with the environmental characteristics (i.e. reduced carbon footprint) promoted by the Sub-Fund.

Derivatives

The Sub-Fund makes use of derivatives to reduce various risks, for efficient portfolio management and as a way to gain exposure (long or short) to various assets, markets or other investment opportunities (including derivatives which focus on credit, interest rates and foreign exchange). The sub-fund may use credit derivatives (up to 40% of net assets) to adjust the overall risk exposures to main credit markets and to hedge or expose to single issuers.

Base currency USD.

Management Process

The investment manager uses an active, fundamental low carbon approach to individual issuers to identify bonds with superior long-term prospects, as well as their ESG, in particular carbon intensity characteristics. The sustainable investment objective is attained by targeting the carbon intensity reduction objectives of the Sub-Fund with the Solactive Paris Aligned Global Corporate Index

The portfolio carbon intensity is calculated as an asset weighted portfolio average and compared to the asset weighted carbon footprint intensity of the Solactive Paris Aligned Global Corporate Index. As a result, bonds with relatively low carbon intensity have a higher probability of being selected in the portfolio compared to bonds with relatively high carbon intensity. In addition, the Sub-Fund excludes companies on the basis of controversial behavior and (or) controversial products in accordance with the Responsible Investment Policy.

Further, the Sub-Fund seeks to achieve an ESG score of its portfolio greater than that of the Benchmark.

When analysing ESG score against the Benchmark, the Sub-Fund is compared with the ESG score of its Benchmark after 20% of the lowest ESG rated securities have been excluded from the Benchmark.

For more information, see the "Sustainable Investing-Taxonomy Regulation" section and the sub-fund's ESG/sustainability annex

Investment Manager Amundi (UK) Limited.

Techniques and instruments Please refer to the section More about Derivatives and Techniques for information regarding the maximum and expected proportions of the Sub-Fund's assets that may be subject to securities financing transactions and total return swaps.

142 Amundi Funds SICAV

⁷ The carbon intensity of the portfolio and benchmark are calculated using data provided by one or more external data providers.

Main Risks

See "Risk Descriptions" for more information.

- Benchmark and Sub-Fund performance risk
- Collateral management
- Contingent convertible bonds (Cocos)
- Counterparty
- Credit
- Currency
- Default
- Derivatives
- Emerging Markets
- Equity
- Hedging
- High Yield
- Interest rate

- Investment fund
- Leverage
- Liquidity
- Management
- Market
- MBS/ABS
- Operational
- Perpetual bonds
- Prepayment and extension
- Sustainable Investment
- Use of techniques and instruments

Risk management method Absolute VaR. Expected gross leverage 500%.

The expected level of gross leverage, generated in the management of this Sub-Fund, is mainly the consequence of the of the use of derivatives for dynamic adjustments of foreign exchange exposures for hedging purpose and as a liquid way to manage overall portfolio exposure to credit risks via the use of credit default swaps

Planning Your Investment

See "Investing in the Sub-Funds" for more information.

Recommended for retail investors

- With a basic knowledge of investing in funds and no or limited experience of investing in the Sub-Fund or similar funds.
- Who understand the risk of losing some or all of the capital invested
- Seeking to increase the value of their investment and provide income over the recommended holding period.

Recommended holding period 3 years.

Timing of transactions Requests received and accepted by 14:00 CET on a Business Day will ordinarily be processed at the NAV for that Valuation Day (D). Settlement occurs not later than D+3

Switching in/out Permitted (Group A)

Main Share Classes and Fees

| Class | Entry charge (Max) | Annual Distribution Fee | CDSC (Max) | Exit charge (Max) | Management Fee (Max) | Performance Fee (Max) | Administration Fee (Max) | Share Class | Management Fee (Max) |
|-------|-----------------------|-------------------------------|---------------|-------------------------|-------------------------|--------------------------|-----------------------------|----------------|-------------------------|
| A | 4.50% | None | None | None | 0.90% | 20.00% | 0.23% | A2 | 1.00% |
| В | None | 1.00%5 | $4.00\%^{1}$ | None | 1.00% | None | 0.23% | | |
| С | None | 1.00%5 | $1.00\%^{2}$ | None | 1.00% | None | 0.23% | | |
| Е | 4.00% | None | None | None | 0.65% | 20.00% | 0.23% | E2 | 0.80% |
| F | None | None | None | None | 1.30% | 20.00% | 0.23% | F2 | 1.45% |
| G | 3.00% | 0.20% | None | None | 0.80% | 20.00% | 0.23% | G2 | 0.95% |
| I | None | None | None | None | 0.40% | 20.00% | 0.15% | I2 | 0.45% |
| J | None | None | None | None | 0.40% | 20.00% | 0.10% | J2 | 0.45% |
| M | None | None | None | None | 0.40% | 20.00% | 0.15% | M2 | 0.45% |
| P | None | None | None | None | 0.55% | 20.00% | 0.23% | P2 | 0.65% |
| R | None | None | None | None | 0.45% | 20.00% | 0.23% | R2 | 0.55% |
| T | None | 1.00%5 | $2.00\%^{3}$ | None | 1.00% | None | 0.23% | | |
| U | None | 1.00%5 | 3.00%4 | None | 1.00% | None | 0.23% | | |

Share Classes A2, E2, F2, G2, I2, J2, M2, P2 and R2 Share Classes carry no performance fee and all charges other than management and performance fees remain as shown for the corresponding A, E, F, G, I, J, M, P and R Share Class.

¹Decreases yearly, reaching zero 4 years after investment. ²Zero after 1 year of investment. ³Decreases yearly, reaching zero 2 years after investment. ⁴Decreases yearly, reaching zero 3 years after investment. ⁵Applies until automatic switching (see page 280)

Performance fee

Performance fee benchmark Solactive Paris Aligned Global Corporate USD Hedged Index.

Performance fee measurement period: ESMA Performance Fee Mechanism.

The Anniversary Date is December 31. The very first performance observation period will start on 31 December 2022 and may not end before 31 December 2023.

Global High Yield Bond

Objective and Investment Policy

Objective

To achieve a combination of income and capital growth (total return).

Investments

The Sub-Fund is a financial product that promotes ESG characteristics pursuant to Article 8 of the Disclosure Regulation.

The Sub-Fund invests mainly in below-investment-grade bonds (high-yield bonds) that are issued by companies around the world and that are denominated in US dollar, euro or any other currency of one of the G7 countries

Specifically, the Sub-Fund invests at least 67% of assets in below-investment-grade corporate bonds that are denominated in euro or in the home currencies of Canada, Japan, the United Kingdom or the United States.

While complying with the above policies, the Sub-Fund may also invest in other types of bonds, in money market instruments, in deposits, and in the following up to these percentages of net assets:

- convertible bonds: 25%
- asset-backed securities (ABS): 10%
- equities and equity-linked instruments: 10%
- UCITS/UCIs: 10%

The Sub-Fund's exposure to contingent convertible bonds is limited to 10% of net assets.

Non-USD investments are aimed to be hedged against the USD.

Benchmark

The Sub-Fund is actively managed by reference to and seeks to outperform (after applicable fees) the ICE BofA ML Global High Yield USD Hedged Index (the "Benchmark") over the recommended holding period. The Sub-Fund is mainly exposed to the issuers of the Benchmark, however, the management of the Sub-Fund is discretionary, and will be exposed to issuers not included in the Benchmark. The Sub-Fund monitors risk exposure in relation to the Benchmark however the extent of deviation from the Benchmark is expected to be significant. The Benchmark is a broad market index, which does not assess or include its constituents according to environment characteristics and therefore is not aligned with the environmental characteristics promoted by the Sub-Fund.

Derivatives

The Sub-Fund makes use of derivatives to reduce various risks, for efficient portfolio management and as a way to gain exposure (long or short) to various assets, markets or other investment opportunities (including derivatives which focus on credit and interest rates). The Sub-Fund may use credit derivatives (up to 40% of net assets).

Base currency USD.

Management Process

The investment team analyses long-term macroeconomic trends (top-down) to identify the geographic areas that appear likely to offer the best risk-adjusted returns. The investment team then uses both technical and fundamental analysis, including extensive credit and liquidity risk analysis, to select sectors and securities (bottom-up) and to construct a highly diversified portfolio.

Further, the Sub-Fund seeks to achieve an ESG score of its portfolio greater than that of the Benchmark.

For more information, see the "Sustainable Investing-Taxonomy Regulation" section and the sub-fund's ESG/sustainability annex.

Investment Manager Amundi Asset Management US, Inc

Techniques and instruments

Please refer to the section More about Derivatives and Techniques for information regarding the maximum and expected proportions of the Sub-Fund's assets that may be subject to securities financing transactions and total return swaps.

Main Risks

See "Risk Descriptions" for more information. The Sub-Fund may involve above-average volatility and risk of loss.

- Contingent convertible bonds (Cocos)
- Counterparty
- Credit
- Currency
- Default
- Derivatives
- Emerging markets
- Hedging
- High Yield
- Interest rate

- Investment fund
- Liquidity
- Management
- Market
- MBS/ABS
- Operational
- · Prepayment and extension
- Sustainable Investment
- Use of techniques and instruments

Risk management method Commitment.

See "Investing in the Sub-Funds" for more information.

Recommended for retail investors

- With a basic knowledge of investing in funds and no or limited experience of investing in the Sub-Fund or similar funds.
- Who understand the risk of losing some or all of the capital invested.
- Seeking to increase the value of their investment and provide income over the recommended holding period.

Recommended holding period 3 years.

Timing of transactions Requests received and accepted by 14:00 CET on a Business Day will ordinarily be processed at the NAV for that Valuation Day (D). Settlement occurs not later than D+3

Switching in/out Permitted (Group A).

Main Share Classes and Fees

| Class | Entry charge (Max) | Annual Distribution Fee | CDSC (Max) | Exit charge (Max) | Management Fee (Max) | Performance Fee (Max) | Administration Fee (Max) | Share Class | Management Fee (Max) |
|-------|-----------------------|-------------------------------|---------------|-------------------------|-------------------------|--------------------------|-----------------------------|----------------|-------------------------|
| A | 4.50% | None | None | None | 1.10% | 20.00% | 0.23% | A2 | 1.20% |
| В | None | 1.00%5 | $4.00\%^{1}$ | None | 1.20% | None | 0.23% | | |
| С | None | $1.00\%^{5}$ | $1.00\%^{2}$ | None | 1.20% | None | 0.23% | | |
| Е | 4.00% | None | None | None | 1.05% | 20.00% | 0.23% | E2 | 1.20% |
| F | None | None | None | None | 1.70% | 20.00% | 0.23% | F2 | 1.85% |
| G | 3.00% | 0.20% | None | None | 1.20% | 20.00% | 0.23% | G2 | 1.35% |
| I | None | None | None | None | 0.45% | 20.00% | 0.15% | I2 | 0.50% |
| J | None | None | None | None | 0.45% | 20.00% | 0.10% | J2 | 0.50% |
| M | None | None | None | None | 0.50% | 20.00% | 0.15% | M2 | 0.55% |
| P | None | None | None | None | 0.60% | 20.00% | 0.23% | P2 | 0.70% |
| R | None | None | None | None | 0.50% | 20.00% | 0.23% | R2 | 0.60% |
| T | None | 1.00%5 | $2.00\%^{3}$ | None | 1.20% | None | 0.23% | | |
| U | None | 1.00%5 | 3.00%4 | None | 1.20% | None | 0.23% | | |

Share Classes A2, E2, F2, G2, I2, J2, M2, P2 and R2 Share Classes carry no performance fee and all charges other than management and performance fees remain as shown for the corresponding A, E, F, G, I, J, M, P and R Share Class.

Performance fee

Performance fee benchmark ICE BofA ML Global High Yield USD Hedged Index.

Performance fee measurement period: ESMA compliant Performance Fee Mechanism. The Anniversary Date is December 31. The very first performance observation period will start on 1 January 2022 and may not end before 31 December 2022.

¹Decreases yearly, reaching zero 4 years after investment. ²Zero after 1 year of investment. ³Decreases yearly, reaching zero 2 years after investment. ⁴Decreases yearly, reaching zero 3 years after investment. ⁵Applies until automatic switching (see page 280)

Global Inflation Short Duration Bond

Objective and Investment Policy

Objective

To achieve a combination of income and capital growth (total return).

Investments

The Sub-Fund invests mainly in a diversified portfolio of inflation-linked bonds

Specifically, the Sub-Fund invests at least 50% of net assets in investment-grade inflation-linked bonds from around the world, including emerging markets up to 10% of the net assets. These securities will be denominated in the currency of any of OECD or European Union member state

The Sub-Fund's average interest rate duration will be in the range of +1 and +5 years.

While complying with the above policies, the Sub-Fund may also invest in other types of bonds, in money market instruments and deposits (for treasury purposes and/or in case of unfavorable market conditions), up to 25% in convertible bonds, up to 10% in equity and equity-linked instruments, up to 10% of its net assets in UCITS/UCIs and may seek exposure to commodities up to 10% of its net assets.

Non Euro currency exposure is limited to 20% of net assets and the proportion of green bonds may represent up to 25% of the net assets.

Renchmark

The Sub-Fund is actively managed by reference to and seeks to outperform (after applicable fees) the Bloomberg World Government Inflation-Linked Bonds 1-5yrs (hedged to EUR) Index (the "Benchmark") over the recommended holding period. The Sub-Fund is mainly exposed to the issuers of the Benchmark, however, the management of the Sub-Fund is discretionary, and will be exposed to issuers not included in the Benchmark. The Sub-Fund monitors risk exposure in relation to the Benchmark however the extent of deviation from the Benchmark is expected to be significant.

Derivatives

The Sub-Fund makes use of derivatives to reduce various risks, for efficient portfolio management and as a way to gain exposure (long or short) to various assets, markets or other investment opportunities (including derivatives which focus on credit, interest rates, foreign exchange, and inflation).

Base currency EUR.

Management Process

The Sub-Fund integrates Sustainability Factors in its investment process and takes into account principal adverse impacts of investment decisions on Sustainability Factors as outlined in more detail in section "Sustainable Investing" of the Prospectus. The investment team analyses interest rates and economic trends (top-down) to build its expectations for real interest rates and inflation rates. The investment team then uses both technical and fundamental analysis to select issuers and securities (bottom-up) and implement arbitrages between indexed and fixed-rate bonds.

Given the Sub-Funds' investment focus, the investment manager of the Sub-Fund does not integrate a consideration of environmentally sustainable economic activities (as prescribed in the Taxonomy Regulation) into the investment process for the Sub-Fund. Therefore, for the purpose of the Taxonomy Regulation, it should be noted that the investments underlying the Sub-Fund do not take into account the EU criteria for environmentally sustainable economic activities.

Investment Manager Amundi Asset Management.

Techniques and instruments

Please refer to the section More about Derivatives and Techniques for information regarding the maximum and expected proportions of the Sub-Fund's assets that may be subject to securities financing transactions and total return swaps.

Main Risks

See "Risk Descriptions" for more information. The Sub-Fund may involve above-average volatility and risk of loss.

- Counterparty
- Credit
- Default
- Derivatives
- Hedging
- Interest rate
- Investment fund
- Liquidity
- Management
- Market
- Operational
- Prepayment and extension
- Sustainable Investment
- Use of techniques and instruments

Risk management method Commitment.

See "Investing in the Sub-Funds" for more information.

Recommended for retail investors

- With a basic knowledge of investing in funds and no or limited experience of investing in the Sub-Fund or similar funds.
- Who understand the risk of losing some or all of the capital invested.
- Seeking to increase the value of their investment and provide income over the recommended holding period.

Recommended holding period 18 months.

Timing of transactions Requests received and accepted by 14:00 CET on a Business Day will ordinarily be processed at the NAV for that Valuation Day (D). Settlement occurs not later than D+3

Switching in/out Permitted (Group A).

Main Share Classes and Fees

| Class | Entry charge (Max) | Annual Distribution Fee | CDSC (Max) | Exit charge (Max) | Management Fee (Max) | Performance Fee (Max) | Administration Fee (Max) | Share Class | Management Fee (Max) |
|-------|-----------------------|-------------------------------|---------------|-------------------|-------------------------|--------------------------|-----------------------------|----------------|-------------------------|
| A | 4.50% | None | None | None | 0.75% | 20.00% | 0.23% | A2 | 0.85% |
| В | None | 1.00%5 | $4.00\%^{1}$ | None | 0.85% | None | 0.23% | | |
| С | None | $1.00\%^{5}$ | $1.00\%^{2}$ | None | 0.85% | None | 0.23% | | |
| Е | 4.00% | None | None | None | 0.45% | 20.00% | 0.23% | E2 | 0.60% |
| F | None | None | None | None | 1.10% | 20.00% | 0.23% | F2 | 1.25% |
| G | 3.00% | 0.20% | None | None | 0.60% | 20.00% | 0.23% | G2 | 0.75% |
| I | None | None | None | None | 0.35% | 20.00% | 0.15% | I2 | 0.40% |
| J | None | None | None | None | 0.35% | 20.00% | 0.10% | J2 | 0.40% |
| M | None | None | None | None | 0.35% | 20.00% | 0.15% | M2 | 0.40% |
| P | None | None | None | None | 0.40% | 20.00% | 0.23% | P2 | 0.50% |
| R | None | None | None | None | 0.35% | 20.00% | 0.23% | R2 | 0.40% |
| Т | None | 1.00%5 | 2.00%3 | None | 0.85% | None | 0.23% | | |
| U | None | 1.00%5 | 3.00%4 | None | 0.85% | None | 0.23% | | |

Share Classes A2, E2, F2, G2, I2, J2, M2, P2 and R2 Share Classes carry no performance fee and all charges other than management and performance fees remain as shown for the corresponding A, E, F, G, I, J, M, P and R Share Class.

Performance fee benchmark Bloomberg World Government Inflation-Linked Bonds 1-5yrs (hedged to EUR) Index .

Performance fee measurement period: ESMA compliant Performance Fee Mechanism. The Anniversary Date is 31 December. Exceptionally, the very first performance observation period started on 1 December 2021 and may not end before 31 December 2022.

¹Decreases yearly, reaching zero 4 years after investment. ²Zero after 1 year of investment. ³Decreases yearly, reaching zero 2 years after investment. ⁴Decreases yearly, reaching zero 3 years after investment. ⁵Applies until automatic switching (see page 280) **Performance fee**

Global Short Term Bond

Objective and Investment Policy

Objective

Seeks to achieve a combination of income and capital growth (total return) and outperform the benchmark over the recommended holding period, while achieving ESG score greater than that of the investment universe.

Benchmark

Bloomberg Global Aggregate 1-3 Year Total Return Index Value Hedged USD, an index that does not take into account environmental, social and governance (ESG) factors. Used for performance comparison and portfolio construction.

Portfolio holdings

The Sub-Fund invests mainly in investment-grade (bonds and money market instruments) of issuers around the world, including emerging markets

Specifically, the sub-fund invests at least 51% of net assets in investment grade bonds from issuers that are located anywhere in the world. Bond investments are denominated in any currency and may include the following up to the stated percentages of net assets:

- below investment grade bonds: 10%
- bonds of emerging markets, including Chinese bonds through CIBM or Bond Connect: 25%
- perpetual bonds : 10%
- subordinated bonds: 10%
- contingent convertible bonds (CoCos): 10%
- green bonds (bonds whose proceeds finance environmental projects): 100%

The sub-fund's average interest rate duration ranges between +/- 1.5 years versus the benchmark.

Other investments The sub-fund may also invest in, or be exposed to, other types of bonds and in the following up to the stated percentages of net assets:

- equity: 10%
- equity-linked instruments: 10%
- asset- and mortgage-backed securities (ABSs/MBSs): 15%
- convertible bonds: 10%
- real estate: 10%
- UCITS/UCIs: 10%

The sub-fund may hold up to 20% of net assets in deposits and up to 49% of net assets in money market instruments for treasury management and for the purpose of coping with unusual market conditions.

Non-US dollar investments may or may not to be hedged to the US dollar at the discretion of the investment manager.

Derivatives and techniques

The sub-fund inteds to use derivatives to reduce various risks (hedging) and costs, and to gain long or short exposure to various assets, markets or other investment opportunities.

The sub-fund intends to use securities financing transactions (see "More about Derivatives and Techniques" section).

Base currency USD.

Management Process

Strategy:

In actively managing the sub-fund, the investment manager applies a global top-down and bottom-up approach to identify opportunities across markets and market cycles. In particular, the investment manager analyses interest rate, currency and economic trends (top-down) to identify geographic areas and sectors that appear likely offer the best risk-adjusted returns. The investment manager then uses both fundamental and quantitative screening analysis, including credit analysis, to select issuers and securities (bottom-up) and to construct a diversified portfolio focused on short-term bonds.

The Sub-Fund is mainly exposed to the issuers of the Benchmark, however, the management of the Sub-Fund is discretionary, and will invest in issuers not included in the Benchmark. The Sub-Fund monitors risk exposure in relation to the Benchmark however the extent of deviation from the Benchmark is expected to be material.

Sustainability approach:

In seeking to achieve an ESG score greater than its investment universe, the investment manager considers sustainability risks and opportunities integral to the investment process. It favours companies with higher ESG scores and excludes issuers based on their controversial behavior or products.

SFDR product category: Article 8.

For more information, see "Sustainable Investingt-Taxonomy Regulation" section and sustainability annex.

Investment Manager Amundi UK Limited.

Main Risks

See "Risk Descriptions" for more information.

- Benchmark and Sub-Fund performance
- Collateral management
- Contingent Convertible bonds (Cocos)
- Counterparty
- Country risk China
- Country risk MENA countries
- Credit
- Currency
- Default
- Derivatives

- Emerging markets
- Hedging
- Interest rate
- Leverage
- Liquidity
- Management
- Market
- MBS/ABS
- Operational
- Prepayment and extension
- Sustainable Investment
 Use of techniques and
- Use of techniques and instruments
- Volatility

Risk management method - Commitment

See "Investing in the Sub-Funds" for more information.

Recommended for retail investors

- With a basic knowledge of investing in funds and no or limited experience of investing in the Sub-Fund or similar funds.
- Who understands the risk of losing some or all of the capital invested.
- Seeking to increase the value of their investment and provide income over the recommended holding period.

Timing of transactions Requests received and accepted by 14:00 CET on a Business Day will ordinarily be processed at the NAV for that Valuation Day (D). Settlement occurs not later than D+3

Switching in/out Permitted (Group A).
Recommended holding period 18 months

Main Share Classes and Fees

| Class | Entry charge (Max) | Annual Distribution Fee | CDSC (Max) | Exit charge (Max) | Management Fee (Max) | Performance Fee (Max) | Administration Fee (Max) | Share Class | Management Fee (Max) |
|-------|-----------------------|-------------------------------|---------------|-------------------------|-------------------------|--------------------------|-----------------------------|----------------|-------------------------|
| A | 4.50% | None | None | None | 0.40% | 20.00% | 0.15% | A2 | 0.50% |
| В | None | $1.00\%^{5}$ | $4.00\%^{1}$ | None | 0.50% | None | 0.15% | | |
| С | None | 1.00%5 | $1.00\%^{2}$ | None | 0.50% | None | 0.15% | | |
| Е | 4.00% | None | None | None | 0.40% | 20.00% | 0.15% | E2 | 0.50% |
| F | None | None | None | None | 0.95% | 20.00% | 0.15% | F2 | 1.05% |
| G | 3.00% | 0.20% | None | None | 0.40% | 20.00% | 0.15% | G2 | 0.50% |
| I | None | None | None | None | 0.20% | 20.00% | 0.15% | I2 | 0.25% |
| J | None | None | None | None | 0.20% | 20.00% | 0.10% | J2 | 0.25% |
| M | None | None | None | None | 0.25% | 20.00% | 0.15% | M2 | 0.30% |
| P | None | None | None | None | 0.30% | 20.00% | 0.15% | P2 | 0.35% |
| R | None | None | None | None | 0.20% | 20.00% | 0.15% | R2 | 0.25% |
| T | None | 1.00%5 | $2.00\%^{3}$ | None | 0.50% | None | 0.15% | | |
| U | None | 1.00%5 | $3.00\%^{4}$ | None | 0.50% | None | 0.15% | | |

Share Classes A2, E2, F2, G2, I2, J2, M2, P2 and R2 Share Classes carry no performance fee and all charges other than management and performance fees remain as shown for the corresponding A, E, F, G, I, J, M, P and R Share Class.

¹Decreases yearly, reaching zero 4 years after investment. ²Zero after 1 year of investment. ³Decreases yearly, reaching zero 2 years after investment. ⁴Decreases yearly, reaching zero 3 years after investment. ⁵Applies until automatic switching (see page 280)

Performance fee

Performance fee benchmark Bloomberg Global Aggregate 1-3 Year Total Return Index Value Hedged USD.

Performance fee measurement period: ESMA Performance Fee Mechanism.

The very first performance observation period will start from the launch of the Sub-Fund and ends, upon completion of a full 12-month period, on the earliest between 30 June or 31 December (the Anniversary Date as further indicated in the relevant KID).

Global Total Return Bond

Objective and Investment Policy

Objective

To achieve a combination of income and capital growth (total return). Specifically, the sub-fund invests as a feeder fund in Amundi Oblig Internationales (master fund) that seeks to outperform (after applicable fees) the JP Morgan Global Government Bond Index Broad Index over the recommended holding period.

The master fund invests mainly in OECD bonds and convertible bonds. Investments may include mortgage-backed securities (MBS) and assetbacked securities (ABS).

Specifically, the Sub-Fund invests at least 85% of net assets in units of the master fund (OR-D class).

The master fund

Amundi Oblig Internationales is a SICAV constituted under French law and qualifies as a master fund under Directive 2009/65/EC.

The master fund invests up to 100% in:

- bonds issued or guaranteed by OECD member states,
- investment-grade bonds and convertible bonds issued by companies that are headquartered, or do substantial business, in the OECD,
- MBSs and ABSs rated AAA (S&P) or Aaa (Moody's) at the time of the purchase and downgraded not less than AA or Aa2 when held.

The mortgages underlying the MBSs may be commercial or residential, and the MBSs may or may not come with any form of government credit

The master fund's exposure to contingent convertible bonds is limited to 10% of net assets.

The master fund actively manages its exposure to interest rate and foreign exchange markets

While complying with the above policies, the master fund may also invest in money market instruments, deposits, and up to 10% of net assets in UCITS/UCIs.

The master fund makes extensive use of derivatives to reduce various risks, for efficient portfolio management and as a way to gain exposure (long or short) to various assets, markets or other investment opportunities (including derivatives which focus on credit and foreign exchange). The master fund may enter into temporary acquisitions and sales of securities (repurchase and reverse repurchase agreements).

The master fund's net income is automatically distributed and its net realised capital gains are automatically reinvested or distributed each year, as the management company of the master fund may determine.

Base currency (master fund and feeder fund) EUR.

Management Process

The master fund integrates Sustainability Factors in its investment process as outlined in more detail in section "Sustainable Investing" of the Prospectus. The master fund's investment team uses a wide range of strategic and tactical positions, including arbitrage among credit, interest rate and currency markets, in assembling a highly diversified

Investment Manager (master fund and feeder fund) Amundi (UK) Limited.

Techniques and instruments

Please refer to the section More about Derivatives and Techniques for information regarding the maximum and expected proportions of the Sub-Fund's assets that may be subject to securities financing transactions and total return swaps.

Main Risks

See "Risk Descriptions" for more information. The Sub-Fund may involve above-average volatility and risk of loss.

- Contingent convertible bonds
 Investment fund (Cocos)
- Counterparty
- Credit
- Currency
- Derivatives
- Default
- Emerging markets
- Hedging High Yield Interest rate

- Leverage Liquidity
- Management
- Market
- MBS/ABS
- Operational
- Prepayment and extension
- Sustainable Investment
- Use of techniques and
- instruments

Risk management method Absolute VaR.

Expected gross leverage 900%.

For further information on leverage please see the section Management And Monitoring Of Global Risk Exposure

Planning Your Investment

See "Investing in the Sub-Funds" for more information.

Recommended for retail investors

- With a basic knowledge of investing in funds and no or limited experience of investing in the Sub-Fund or similar funds.
- Who understand the risk of losing some or all of the capital
- Seeking to increase the value of their investment and provide income over the recommended holding period.

Recommended holding period 3 years.

Timing of transactions Requests received and accepted by 14:00 CET on a Business Day will ordinarily be processed at the NAV for that Valuation Day (D). Settlement occurs not later than D+3

Switching in/out Permitted (Group B).

Main Share Classes and Fees

| Class | Entry charge (Max) | Annual Distribution Fee | CDSC (Max) | Exit charge (Max) | Management Fee (Max) | Performance Fee (Max) | Administration Fee (Max) | Share Class | Management Fee (Max) |
|-------|-----------------------|-------------------------------|---------------|-------------------------|-------------------------|--------------------------|-----------------------------|----------------|-------------------------|
| A | 4.50% | None | None | None | 0.82% | 20.00% | 0.10% | A2 | 1.00% |
| В | None | 1.00%5 | $4.00\%^{1}$ | None | 1.00% | None | 0.10% | | |
| С | None | 1.00%5 | $1.00\%^{2}$ | None | 1.00% | None | 0.10% | | |
| Е | 4.00% | None | None | None | 0.65% | 20.00% | 0.10% | E2 | 0.80% |
| F | None | None | None | None | 1.30% | 20.00% | 0.10% | F2 | 1.45% |
| G | 3.00% | 0.20% | None | None | 0.80% | 20.00% | 0.10% | G2 | 0.95% |
| I | None | None | None | None | 0.45% | 20.00% | 0.10% | I2 | 0.55% |
| J | None | None | None | None | 0.45% | 20.00% | 0.10% | J2 | 0.55% |
| M | None | None | None | None | 0.40% | 20.00% | 0.10% | M2 | 0.45% |
| P | None | None | None | None | 0.60% | 20.00% | 0.10% | P2 | 0.70% |
| R | None | None | None | None | 0.50% | 20.00% | 0.10% | R2 | 0.60% |
| T | None | 1.00%5 | $2.00\%^{3}$ | None | 1.00% | None | 0.10% | | |
| U | None | 1.00%5 | $3.00\%^{4}$ | None | 1.00% | None | 0.10% | | |

Share Classes A2, E2, F2, G2, I2, J2, M2, P2 and R2 Share Classes carry no performance fee and all charges other than management and performance fees remain as shown for the corresponding A, E, F, G, I, J, M, P and R Share Class.

Performance fee

Performance fee benchmark JP Morgan Global Government Bond Index Broad Index.

Performance fee mechanism: ESMA compliant Performance Fee Mechanism. The Anniversary Date is 31 December. The very first performance observation period will start on 1 January 2022 and may not end before 31 December 2022.

For a complete list of share classes available, go to www.amundi.lu/amundi-funds.

The Sub-Fund supports indirect fees that amounts maximum 0,40%, as charged by underlying UCITS/UCIs or master funds, as applicable.

¹Decreases yearly, reaching zero 4 years after investment. ²Zero after 1 year of investment. ³Decreases yearly, reaching zero 2 years after investment. ⁴Decreases yearly, reaching zero 3 years after investment. ⁵Applies until automatic switching (see page 280)

Impact Green Bonds

Objective and Investment Policy

Objective

To achieve a combination of income and capital growth (total return) over the recommended holding period through investment in Sustainable Investments pursuant to Article 9 of the Disclosure Regulation. Specifically, the sub-fund invests as a feeder fund in Amundi Responsible Investing - Impact Green Bonds (master fund) that seeks to provide performance linked to Sustainable Investments pursuant to Article 9 of the Disclosure Regulation, by investing in green bonds whose impact on the environment is positive, assessed on the basis of estimated greenhouse gas emissions avoided and using the tonnes of CO2 equivalent emissions (tCO2e) avoided as indicator.

Investments

The master fund invests mainly in OECD investment grade green bonds issued by any issuer around the world and denominated in any currency. Non-Euro currency exposure is limited to 10% of net assets.

Specifically, the Sub-Fund invests at least 85% of net assets in units of the master fund (OR-D class).

The master fund

The Impact Green Bonds master fund is a sub-fund of the Amundi Responsible Investing SICAV constituted under French law and qualifies as a master fund under Directive 2009/65/EC.

The master fund may invest up to 100% of its net assets in all of the following types of green bonds traded on a regulated market and issued by governments, supra-national organizations, and private or public companies around the world, including up to 15% of the assets in emerging markets:

- fixed-rate and variable-rate bonds;
- indexed bonds: inflation, CMR (Constant Maturity Rate);
- subordinated securities issued by any type of bank, corporation or insurance company;
- Asset-Backed Securities (ABS) and Mortgage-Backed Securities (MBS) up to a maximum of 10% of net assets.

The master fund will invest a minimum of 50% of the net assets in green bonds from issuers with an ESG rating of between A and D.

At least 90% of the securities held in the portfolio are subject to a non-financial analysis

The master fund may invest up to 15% of net assets in unrated or below-investment grade securities.

The currency risk will be hedged up to a total exposure to currencies other than the euro of 10% of the net assets.

While complying with the above policies, the master fund may also invest:

- up to 30% of its net assets in money market instruments;
- up to 10% of net assets in UCITS/UCIs;
- in deposits;

The master fund makes use of derivatives to reduce various risks, for efficient portfolio management and as a way to gain exposure (long or short) to various assets, markets or other investment opportunities (including derivatives which focus on interest rates, credit and foreign exchange).

Benchmark

The master fund is actively managed. The Barclays MSCI Global Green Bond Index (coupons reinvested), hedged in euro (the "Index") serves a posteriori as an indicator for assessing the master fund's performance. There are no constraints relative to the Index restraining portfolio construction.

Base currency (master fund and feeder fund) EUR

Management Process

The master fund's sustainable investment is focused primarily on environmental objectives by investing in so-called "green bonds" which fund eligible projects (i) meeting the criteria and guidelines of the Green Bond Principles (as published by the ICMA) and (ii) for which the positive impact on energy transition and the environment of the projects it finances can be assessed (according to an internal analysis conducted by the Investment Manager on the environmental aspects of these projects, such as a reduction in energy consumption or the tonnes of CO2 emissions avoided through self-sufficient energy production).

The master fund integrates Sustainability Factors in its investment process as outlined in more detail in section "Sustainable Investing" of the Prospectus. The selection of securities through the use of Amundi's ESG rating methodology aims to limit the risk of controversy associated with projects financed through green bonds. The ESG analysis therefore enables the investment manager of the master fund to assess the company as a whole more effectively, thus encouraging a better understanding of the sector-specific risks and opportunities for the company.

The portfolio, which is composed of green bonds that have been subjected to an ESG filter, is then subject to analysis using traditional financial criteria relating to credit-worthiness. The Investment Manager actively manages the portfolio to take also advantage of changes in interest rates and the credit spreads. The Investment Manager then selects the securities that offer the best medium-term risk/reward profile

Investment Manager (master fund and feeder fund) Amundi Asset Management

Techniques and instruments

The Master Fund will not have use of techniques and instruments on securities financing transactions.

Main Risks

See "Risk Descriptions" for more information. Below list applies for master and feeder funds.

- Concentration
- Counterparty
- Credit
- Currency
- Default
- Derivatives
- Emerging Markets
- HedgingHigh yield

- Interest rate
- Investment fund
- Liquidity
- Management
- Market
- MBS/ABS
- Operational
- Prepayment and extension
- Sustainable investment Risk

Risk management method Commitment

The feeder fund is not expected to increase the exposure achieved by the master fund

See "Investing in the Sub-Funds" for more information.

Recommended for retail investors

- With a basic knowledge of investing in funds and no or limited experience of investing in the Sub-Fund or similar funds.
- Who understands the risk of losing some or all of the capital invested.
- Seeking to increase the value of their investment and provide income over the recommended holding period.

Recommended holding period 3 years.

Timing of transactions Requests received and accepted by 14:00 CET on a Business Day will ordinarily be processed at the NAV for that Valuation Day (D). Settlement occurs not later than D+3

Switching in/out Permitted (Group B).

Main Share Classes and Fees

| Class | Entry charge (Max) | Annual Distribution Fee | CDSC (Max) | Exit charge (Max) | Management Fee(Max) | Ongoing charges of master fund (Max)* | Performance Fee (Max) | Administration Fee (Max) |
|-------|-----------------------|-------------------------------|--------------------|-------------------------|------------------------|--|--------------------------|-----------------------------|
| A2 | 4,50% | None | None | None | 0.90% | 0.25% | None | 0.10% |
| В | None | 1,00%5 | 4.00%1 | None | 0.90% | 0.25% | None | 0.10% |
| С | None | 1,00% ⁵ | 1.00% ² | None | 0.90% | 0.25% | None | 0.10% |
| E2 | 4,00% | None | None | None | 0.70% | 0.25% | None | 0.10% |
| F2 | None | None | None | None | 1.35% | 0.25% | None | 0.10% |
| G2 | 3,00% | 0,20% | None | None | 0.85% | 0,25% | None | 0.10% |
| 12 | None | None | None | None | 0.35% | 0.25% | None | 0.10% |
| J2 | None | None | None | None | 0.35% | 0.25% | None | 0.10% |
| P2 | None | None | None | None | 0.55% | 0.25% | None | 0.10% |
| R2 | None | None | None | None | 0.45% | 0.25% | None | 0.10% |
| Т | None | 1,00% ⁵ | $2,00\%^3$ | None | 0.90% | 0.25% | None | 0.10% |
| U | None | 1,00%5 | 3,00%4 | None | 0.90% | 0.25% | None | 0.10% |

¹Decreases yearly, reaching zero 4 years after investment. ²Zero after 1 year of investment. ³Decreases yearly, reaching zero 2 years after investment. ⁴Decreases yearly, reaching zero 3 years after investment. ⁵Applies until automatic switching (see page 280)

^{*}Figures as at June 2021. Please refer to the master fund Key Information Document for the share class OR-D for latest figures on ongoing charges

Optimal Yield

Objective and Investment Policy

Objective

Seeks to increase the value of your investment (through income and capital growth) over the recommended holding period, while achieving an ESG score greater than that of its investment universe.

Benchmark

Euro Short Term Rate (ESTER) Index. Used for performance comparison.

Portfolio holdings

The sub-fund is actively managed. It mainly invests in below investment grade corporate and government bonds, anywhere in the world, including emerging markets. These investments are mainly denominated in EUR.

Specifically, the sub-fund invests at least 51% of net assets in the above classes. These investments may include perpetual bonds up to 50% of net assets.

For the remainig portion of net assets, the sub-fund may invest in other types of bonds, such as investment grade bonds and bonds denominated in currency other than EUR, and the following up to the stated percentages of net assets:

- equities: 49%
- money market instruments: 49%
- convertible bonds: 20%
- asset- and mortgage-backed securities (ABSs/MBSs): 10%
- commodity-linked instruments: 10%
- contingent convertible bonds (CoCos): 10%
- UCITS/UCIs: 10%

The sub-fund may invest in emerging markets and below investment grade bonds, each up to 100% of net assets. Distressed securities and subordinated bonds may represent up to 15% and 30% of net assets, respectively.

The sub-fund may or may not hedge currency risk at portfolio level, at the discretion of the investment manager.

Derivatives and techniques

The sub-fund uses derivatives to reduce various risks (hedging), manage the portfolio more efficiently, and gain exposure (long or short) to various assets, markets or other investment opportunities such as credit, interest rates, foreign exchange and inflation. The sub-fund may use derivatives to gain exposure to eligible loan indices up to 10% of net assets

The sub-fund intends to use total return swaps and securities financing transactions (see "More about Derivatives and Techniques" section).

Base currency EUR.

Management Process

Strategy

In actively managing the sub-fund, the investment manager uses a combination of market, issuer and credit analysis to identify investments that appear to offer the best risk-adjusted returns (top-down and bottom-up approach).

The investment manager is not constrained by the benchmark for the construction of the portfolio and makes its own investment decisions.

Sustainability approach

In seeking to outperform the investment universe for environmental, social or governance (ESG) characteristics, the investment manager integrates sustainability risks and opportunities in the investment process. This includes favouring issuers with comparatively higher ESG scores and limiting or prohibiting exposure to issuers with certain controversial behaviors or products.

The sub-fund promotes ESG characteristics pursuant to Article 8 of the Disclosure Regulation.

For more information, see the "Sustainable Investing-Taxonomy Regulation" section and the sub-fund's ESG/sustainability annex.

Investment Manager Amundi Ireland Limited.

Main Risks

See "Risk Descriptions" for more information.

- Commodity-related investments
- Contingent convertible bonds (Cocos)
- Counterparty
- Credit
- Currency
- Default
- Derivatives
- Distressed SecuritiesEmerging markets
- Hedging
- Hedging
- High yieldInterest rate

- Investment Fund
- Leverage
- Liquidity
- Management
- Market
- MBS/ABS
- Prepayment and extension
- Operational
- Sustainable Investment
- Use of techniques and instruments

Risk management method Absolute VaR

Expected gross leverage 200%.

For further information on leverage please see the section Management And Monitoring Of Global Risk Exposure

See "Investing in the Sub-Funds" for more information.

Recommended for retail investors

- With a basic knowledge of investing in funds and no or limited experience of investing in the Sub-Fund or similar funds.
- Who understand the risk of losing some or all of the capital invested.
- Seeking to increase the value of their investment and provide income over the recommended holding period.

Recommended holding period 4 years.

Timing of transactions Requests received and accepted by 14:00 CET on a Business Day will ordinarily be processed at the NAV for that Valuation Day (D). Settlement occurs not later than D+3

Switching in/out Permitted (Group A)

Main Share Classes and Fees

| Class | Entry charge (Max) | Annual Distribution Fee | CDSC (Max) | Exit charge (Max) | Management Fee (Max) | Performance Fee (Max) | Administration Fee (Max) | Share Class | Management Fee (Max) |
|-------|-----------------------|-------------------------------|---------------|----------------------|-------------------------|--------------------------|-----------------------------|----------------|-------------------------|
| A | 4.50% | None | None | None | 1.25% | 20.00% | 0.23% | A2 | 1.40% |
| В | None | 1.00%5 | $4.00\%^{1}$ | None | 1.20% | None | 0.23% | | |
| C | None | 1.00%5 | $1.00\%^{2}$ | None | 1.20% | None | 0.23% | | |
| Е | 4.00% | None | None | None | 1.05% | 20.00% | 0.23% | E2 | 1.20% |
| F | None | None | None | None | 1.70% | 20.00% | 0.23% | F2 | 1.85% |
| G | 3.00% | 0.20% | None | None | 1.20% | 20.00% | 0.23% | G2 | 1.35% |
| I | None | None | None | None | 0.45% | 20.00% | 0.15% | I2 | 0.50% |
| J | None | None | None | None | 0.45% | 20.00% | 0.10% | J2 | 0.50% |
| M | None | None | None | None | 0.50% | 20.00% | 0.15% | M2 | 0.55% |
| P | None | None | None | None | 0.60% | 20.00% | 0.23% | P2 | 0.70% |
| R | None | None | None | None | 0.50% | 20.00% | 0.23% | R2 | 0.60% |
| T | None | 1.00%5 | $2.00\%^{3}$ | None | 1.20% | None | 0.23% | | |
| U | None | $1.00\%^{5}$ | $3.00\%^{4}$ | None | 1.20% | None | 0.23% | | |

Share Classes A2, E2, F2, G2, I2, J2, M2, P2 and R2 Share Classes carry no performance fee and all charges other than management and performance fees remain as shown for the corresponding A, E, F, G, I, J, M, P and R Share Class. ¹Decreases yearly, reaching zero 4 years after investment. ²Zero after 1 year of investment. ³Decreases yearly, reaching zero 2 years after investment. ⁴Decreases yearly, reaching zero 3 years after investment. ⁵Applies until automatic switching (see page 280)

Performance fee

Performance fee benchmark Euro Short Term Rate Index (ESTER) + 300 bps.

Performance fee mechanism: ESMA compliant Performance Fee Mechanism. The Anniversary Date is 30 June. Exceptionally, the very first performance observation period will start on 1 February 2022 and may not end before 30 June 2023.

Optimal Yield Short Term

Objective and Investment Policy

Objective

Seeks to increase the value of your investment (through income and capital growth) over the recommended holding period, while achieving an ESG score greater than that of its investment universe. The subfund's average interest rate duration is no more than 3 years.

Benchmark

Euro Short Term Rate (ESTER) Index. Used for performance comparison.

Portfolio holdings

The sub-fund is actively managed. It maily invests in below investment grade corporate and government bonds and money market instruments, anywhere in the world, including emerging markets.

Specifically, the sub-fund invests at least 51% in the above asset classes. These investments may include perpetual bonds up to 50% of net assets. For the remaining portion of net assets, the sub-fund may invest in other types of bonds, such as investment grade bonds, and the following up to the stated percentages of net assets:

- equities: 49%

- bonds with attached warrants: 25%

- convertible bonds: 20%

- asset- and mortgage-backed securities (ABSs/MBSs): 10%

- commodity-linked instruments: 10%

- contingent convertible bonds (CoCos): 10%

- UCITS/UCIs: 10%

The sub-fund may invest in emerging markets and below investment grade assets, each up to 100% of net assets. Distressed securities and subordinated bonds may represent up to 15% and 30% of net assets, respectively.

The sub-fund may or may not hedge currency risk at portfolio level, at the discretion of the investment manager, so long as exposure to emerging market currencies is no higher than 25% of net assets.

Derivatives and techniques

The sub-fund uses derivatives to reduce various risks (hedging), manage the portfolio more efficiently, and gain exposure (long or short) to various assets, markets or other investment investment opportunities such as credit, equities, interest rates, foreign exchange and inflation. The sub-fund may use derivatives to gain exposure to eligible loan indices up to 10% of net assets.

The sub-fund intends to use total return swaps and securities financing transactions (see "More about Derivatives and Techniques" section).

Base currency EUR.

Management Process

Strategy

In actively managing the sub-fund, the investment manager uses a combination of market, issuer and credit analysis to identify investments that appear to offer the best risk-adjusted returns (top-down and bottom-up approach).

The investment manager is not constrained by the benchmark for the construction of the portfolio and makes its own investment decision

Sustainability approach

In seeking to outperform the investment universe for environmental, social or governance (ESG) characteristics, the investment manager integrates sustainability risks and opportunities in the investment process. This includes favouring issuers with comparatively higher ESG scores and limiting or prohibiting exposure to issuers with certain controversial behaviors or products.

The sub-fund promotes ESG characteristics pursuant to Article 8 of the Disclosure Regulation.

For more information, see the "Sustainable Investing–Taxonomy Regulation" section and the sub-fund's ESG/sustainability annex.

Investment Manager Amundi Ireland Limited.

Main Risks

See "Risk Descriptions" for more information.

- Commodity-related investments
- Concentration
- Contingent convertible bonds (Cocos)
- Counterparty
- Credit
- Currency
- Default
- Derivatives
- Distressed Securities
- Emerging Markets
- Hedging
- High yield

- Interest rate
- Investment fund
- Leverage
- Liquidity
- Management
- Market
- MBS/ABS
- Operational
- Prepayment and extension
- Sustainable Investment
- Use of techniques and instruments

Risk management method Absolute VaR.

Expected gross leverage 200%.

For further information on leverage please see the section Management And Monitoring Of Global Risk Exposure

See "Investing in the Sub-Funds" for more information.

Recommended for retail investors

- With a basic knowledge of investing in funds and no or limited experience of investing in the Sub-Fund or similar funds.
- Who understand the risk of losing some or all of the capital invested
- Seeking to increase the value of their investment and provide income over the recommended holding period.

Recommended holding period 4 years.

Timing of transactions Requests received and accepted by 14:00 CET on a Business Day will ordinarily be processed at the NAV for that Valuation Day (D). Settlement occurs not later than D+3

Switching in/out Permitted (Group A)

Main Share Classes and Fees

| Class | Entry charge (Max) | Annual Distribution Fee | CDSC (Max) | Exit charge (Max) | Management Fee (Max) | Performance Fee (Max) | Administration Fee (Max) | Share Class | Management Fee (Max) |
|-------|-----------------------|-------------------------------|---------------|----------------------|-------------------------|--------------------------|-----------------------------|----------------|-------------------------|
| A | 4.50% | None | None | None | 0.90% | 20.00% | 0.23% | A2 | 1.00% |
| В | None | 1.00%5 | $4.00\%^{1}$ | None | 0.90% | 20.00% | 0.23% | | |
| С | None | $1.00\%^{5}$ | $1.00\%^{2}$ | None | 0.90% | 20.00% | 0.23% | | |
| Е | 4.00% | None | None | None | 0.75% | 20.00% | 0.23% | E2 | 0.90% |
| F | None | None | None | None | 1.40% | 20.00% | 0.23% | F2 | 1.55% |
| G | 3.00% | 0.20% | None | None | 0.90% | 20.00% | 0.23% | G2 | 1.05% |
| I | None | None | None | None | 0.45% | 20.00% | 0.15% | I2 | 0.50% |
| J | None | None | None | None | 0.45% | 20.00% | 0.10% | J2 | 0.50% |
| M | None | None | None | None | 0.45% | 20.00% | 0.15% | M2 | 0.50% |
| P | None | None | None | None | 0.65% | 20.00% | 0.23% | P2 | 0.70% |
| R | None | None | None | None | 0.55% | 20.00% | 0.23% | R2 | 0.60% |
| T | None | $1.00\%^{5}$ | $2.00\%^{3}$ | None | 0.90% | 20.00% | 0.23% | | |
| U | None | 1.00%5 | 3.00%4 | None | 0.90% | 20.00% | 0.23% | | |

Share Classes A2, E2, F2, G2, I2, J2, M2, P2 and R2 Share Classes carry no performance fee and all charges other than management and performance fees remain as shown for the corresponding A, E, F, G, I, J, M, P and R Share Class.

Performance fee

Performance fee benchmark Euro Short Term Rate Index (ESTER) + 200 bps

Performance fee mechanism: ESMA compliant Performance Fee Mechanism. The Anniversary Date is 30 June. Exceptionally, the very first performance observation period will start on 1 February 2022 and may not end before 30 June 2023.

¹Decreases yearly, reaching zero 4 years after investment. ²Zero after 1 year of investment. ³Decreases yearly, reaching zero 2 years after investment.

⁴Decreases yearly, reaching zero 3 years after investment. ⁵Applies until automatic switching (see page 280)

Strategic Income

(named "Pioneer Strategic Income" until 14 March 2024)

Objective and Investment Policy

Objective

Seeks to increase the value of your investment (mainly through income), and outperform the benchmark, over the recommended holding period, while achieving an ESG score greater than that of the benchmark.

Benchmark

Bloomberg US Universal Index. Used for determining financial and ESG outperformance, and for risk monitoring.

Portfolio holdings

The sub-fund is actively managed. It extensively invests in corporate and government bonds and asset- and mortgage-backed securities. The sub-fund may invest anywhere in the world, including emerging markets. The bond investments may be below investment grade.

Specifically, the sub-fund invests at least 80% of net assets in the above asset classes. These investments may include the following up to the stated percentages of net assets:

- convertible bonds: 30%
- Chinese bonds denominated in CNY, including via CIBM or Bond Connect: 5%
- contingent convertible bonds (CoCos): 5%
- insurance-linked securities: 5%

The sub-fund may also invest in the following up to the stated percentages of net assets:

- equities and equity-linked instruments: 10%
- UCITS/UCIs: 10%

The sub-fund may invest in emerging markets up to 70% of net assets, and in below investment grade bonds up to 70% of net assets, including bonds rated below CCC (or judged equivalent) up to 20%. Subordinated bonds may represent up to 70% of net assets.

The sub-fund may or may not hedge currency risk at the portfolio level, at the discretion of the investment manager.

Derivatives and techniques

The sub-fund uses derivatives to reduce various risks (hedging), manage the portfolio more efficiently, and gain exposure (long or short) to various assets, markets or other investment opportunities such as credit, interest rates and foreign exchange.

The sub-fund intends to use total return swaps (see "More about Derivatives and Techniques" section).

Base currency EUR.

Management Process

Strategy

In actively managing the sub-fund, the investment manager uses market, issuer and credit analysis to identify issuers that appear more creditworthy than their ratings indicate.

The sub-fund is mainly exposed to the issuers of the benchmark, however, the management of the sub-fund is discretionary, and will invest in issuers not included in the benchmark. The sub-fund monitors risk exposure in relation to the benchmark however the extent of deviation from the benchmark is expected to be significant.

Sustainability approach

In seeking to outperform the benchmark for environmental, social or governance (ESG) characteristics, the investment manager integrates sustainability risks and opportunities in the investment process. This includes favouring issuers with comparatively higher ESG scores and limiting or prohibiting exposure to issuers with certain controversial behaviors or products.

The sub-fund promotes ESG characteristics pursuant to Article 8 of the Disclosure Regulation.

For more information, see the "Sustainable Investing-Taxonomy Regulation" section and the sub-fund's ESG/sustainability annex.

Investment Manager Amundi Asset Management US, Inc.

Main Risks

See "Risk Descriptions" for more information.

- Country risk China
- Concentration
- Contingent convertible bonds (Cocos)
- Counterparty
- Credit
- Currency
- DerivativesDefault
- Emerging markets
- Hedging

- High yield
- Interest rate
- Investment fund
- Liquidity
- Market
- Management
- MBS/ABS
- Operational
- Prepayment and extension
- Sustainable Investment

Risk management method Commitment

See "Investing in the Sub-Funds" for more information.

Recommended for retail investors

- With a basic knowledge of investing in funds and no or limited experience of investing in the Sub-Fund or similar funds.
- Who understand the risk of losing some or all of the capital invested
- Seeking to provide income over the recommended holding period.

Recommended holding period 4 years.

Timing of transactions Requests received and accepted by 14:00 CET on a Business Day will ordinarily be processed at the NAV for that Valuation Day (D). Settlement occurs not later than D+3

Switching in/out Permitted (Group A)

Main Share Classes and Fees

| Class | Entry charge (Max) | Annual Distribution Fee | CDSC (Max) | Exit charge (Max) | Management Fee (Max) | Performance Fee (Max) | Administration Fee (Max) | Share Class | Management Fee (Max) |
|-------|-----------------------|-------------------------------|---------------|----------------------|-------------------------|--------------------------|-----------------------------|----------------|-------------------------|
| A | 4.50% | None | None | None | 1.50% | 20.00% | 0.23% | A2 | 1.70% |
| В | None | 1.00%5 | $4.00\%^{1}$ | None | 1.00% | None | 0.23% | | |
| С | None | $1.00\%^{5}$ | $1.00\%^{2}$ | None | 1.00% | None | 0.23% | | |
| Е | 4.00% | None | None | None | 1.05% | 20.00% | 0.23% | E2 | 1.20% |
| F | None | None | None | None | 1.70% | 20.00% | 0.23% | F2 | 1.85% |
| G | 3.00% | 0.20% | None | None | 1.20% | 20.00% | 0.23% | G2 | 1.35% |
| I | None | None | None | None | 0.55% | 20.00% | 0.15% | I2 | 0.65% |
| J | None | None | None | None | 0.55% | 20.00% | 0.10% | J2 | 0.65% |
| M | None | None | None | None | 0.55% | 20.00% | 0.15% | M2 | 0.60% |
| P | None | None | None | None | 0.70% | 20.00% | 0.23% | P2 | 0.80% |
| R | None | None | None | None | 0.60% | 20.00% | 0.23% | R2 | 0.70% |
| T | None | $1.00\%^{5}$ | $2.00\%^{3}$ | None | 1.00% | None | 0.23% | | |
| U | None | 1.00%5 | 3.00%4 | None | 1.00% | None | 0.23% | | |

Share Classes A2, E2, F2, G2, I2, J2, M2, P2 and R2 Share Classes carry no performance fee and all charges other than management and performance fees remain as shown for the corresponding A, E, F, G, I, J, M, P and R Share Class.

Performance fee

Performance fee benchmark Bloomberg U.S. Universal Index.

Performance fee mechanism: ESMA compliant Performance Fee Mechanism. The Anniversary Date is 30 June. Exceptionally, the very first performance observation period will start on 1 February 2022 and may not end before 30 June 2023.

For a complete list of share classes available, go to www.amundi.lu/amundi-funds.

¹Decreases yearly, reaching zero 4 years after investment. ²Zero after 1 year of investment. ³Decreases yearly, reaching zero 2 years after investment.

⁴Decreases yearly, reaching zero 3 years after investment. ⁵Applies until automatic switching (see page 280)

Net Zero Ambition US Corporate Bond

(named "Net Zero Ambition Pioneer US Corporate Bond" until 14 March 2024)

Objective and Investment Policy

To achieve a combination of income and capital growth (total return) over the recommended holding period, while aiming to contribute reducing the carbon intensity of its portfolio.

The Sub-Fund is a financial product that promotes ESG characteristics pursuant to Article 8 of the Disclosure Regulation.

The Sub-Fund invests mainly in investment-grade debt instruments of companies in the United States. Investments may include contingent convertible bonds, mortgage-backed securities (MBS) and assetbacked securities (ABS).

Specifically, the Sub-Fund invests at least 67% of net assets in investment-grade bonds that are denominated in US dollar, and at least 50% of net assets in investment-grade bonds issued by companies that are headquartered, or do substantial business, in the United States.

The Sub-Fund's exposure to MBSs and ABSs is limited to 10% of net assets. Contingent convertible bonds and perpetual bonds may each not represent more than 20% of the net assets. Contingent convertible bonds will be used as an alternative source of income, offering attractive risk-adjusted yield compared to other fixed income securities. The proportion of green bonds may represent up to 100% of the net assets. Investments in Emerging Markets may represent up to 20% of the net

The Sub-Fund's portfolio is constructed in such a way to have a carbon intensity which is aligned with the MSCI USD IG Climate Paris Aligned Corporate Bond Index.

Whilst the investment manager aims to invest in ESG Rated securities, not all investments of the Sub-Fund will have an ESG rating and in any event such investments will not be more than 10% of the Sub-Fund.

While complying with the above policies, the Sub-Fund may also invest in other types of bonds, money market instruments and deposits (for treasury purposes and in case of unfavorable market conditions), and in the following up to these percentages of net assets:

- non-investment grade bonds: 20%.

- convertible bonds: 20%

- equities and equity-linked instruments: 10%

- UCITS/UCIs: 10%

Benchmark

The Sub-Fund is actively managed by reference to and seeks to outperform (after applicable fees) the MSCI USD IG Climate Paris Aligned Corporate Bond Index⁸ (the "Benchmark") over the recommended holding period. The Sub-Fund is mainly exposed to the issuers of the Benchmark, however, the management of the Sub-Fund is discretionary, and will be exposed to issuers not included in the Benchmark. The Sub-Fund monitors risk exposure in relation to the Benchmark and the extent of deviation from the Benchmark is expected

The Benchmark is a broad market index, which assesses and includes its constituents according to environment characteristics and therefore is aligned with the environmental characteristics (i.e. reduced carbon footprint) promoted by the Sub-Fund.

Derivatives

The Sub-Fund makes use of derivatives to reduce various risks, for

⁸ The carbon intensity of the portfolio and benchmark are calculated

using data provided by one or more external data providers

efficient portfolio management and as a way to gain exposure (long or short) to various assets, markets or other investment opportunities (including derivatives which focus on equities and foreign exchange). The sub-fund may use credit derivatives (up to 40% of net assets).

Base currency USD.

Management Process

The investment manager uses an active, fundamental low carbon approach to individual issuers to identify bonds with superior long-term prospects, as well as their ESG, in particular carbon intensity characteristics. The sustainable investment objective is attained by targeting the carbon intensity reduction objectives of the Sub-Fund with the MSCI USD IG Climate Paris Aligned Corporate Bond Index.

The portfolio carbon intensity is calculated as an asset weighted portfolio average and compared to the asset weighted carbon intensity of the MSCI USD IG Climate Paris Aligned Corporate Bond Index. As a result, bonds with relatively low carbon intensity have a higher probability of being selected in the portfolio compared to bonds with relatively high carbon intensity . In addition, the Sub-Fund excludes companies on the basis of controversial behavior and (or) controversial products in accordance with the Responsible Investment Policy.

Further, the Sub-Fund seeks to achieve an ESG score of its portfolio greater than:

- that of the Benchmark and
- that of the Investible Universe (as represented by the Bloomberg US Corporate Index)

When analysing the ESG score against the Investible Universe (as represented by the Bloomberg US Corporate Index), the Sub-Fund is compared with the ESG score of its Investible Universe after 20% of the lowest ESG rated securities have been excluded from the Investible Universe.

For more information, see the "Sustainable Investing-Taxonomy Regulation" section and the sub-fund's ESG/sustainability annex

Investment Manager Amundi Asset Management US, Inc.

Techniques and instruments

Please refer to the section More about Derivatives and Techniques for information regarding the maximum and expected proportions of the Sub-Fund's assets that may be subject to securities financing transactions and total return swaps.

Main Risks

See "Risk Descriptions" for more information.

- Benchmark and Sub-Fund performance risk
- Collateral management
- Contingent convertible bonds (Cocos)
- Counterparty
- Leverage
- Liquidity
- Management
- Market
- MBS/ABS

- Credit
- Currency
- Default
- Derivatives
- Emerging Markets
- High Yield
- Interest rate

- Operational
- Perpetual bonds
- Prepayment and extension
- Sustainable Investment
- Use of techniques and instruments

Risk management method - Commitment

Planning Your Investment

See "Investing in the Sub-Funds" for more information.

Recommended for retail investors

- With a basic knowledge of investing in funds and no or limited experience of investing in the Sub-Fund or similar funds.
- Who understands the risk of losing some or all of the capital invested.
- Seeking to increase the value of their investment and provide income over the recommended holding period.

Timing of transactions Requests received and accepted by 14:00 CET on a Business Day will ordinarily be processed at the NAV for that Valuation Day (D). Settlement occurs not later than D+3

Switching in/out Permitted (Group A).

Recommended holding period 3 years.

Main Share Classes and Fees

| Class | Entry charge (Max) | Annual Distribution Fee | CDSC (Max) | Exit charge (Max) | Management Fee (Max) | Performance Fee (Max) | Administration Fee (Max) | Share Class | Management Fee (Max) |
|-------|-----------------------|-------------------------------|---------------|-------------------------|-------------------------|--------------------------|-----------------------------|----------------|-------------------------|
| A | 4.50% | None | None | None | 0.90% | 20.00% | 0.23% | A2 | 1.00% |
| В | None | 1.00%5 | $4.00\%^{1}$ | None | 1.00% | None | 0.23% | | |
| C | None | $1.00\%^{5}$ | $1.00\%^{2}$ | None | 1.00% | None | 0.23% | | |
| Е | 4.00% | None | None | None | 0.65% | 20.00% | 0.23% | E2 | 0.80% |
| F | None | None | None | None | 1.30% | 20.00% | 0.23% | F2 | 1.45% |
| G | 3.00% | 0.20% | None | None | 0.80% | 20.00% | 0.23% | G2 | 0.95% |
| I | None | None | None | None | 0.35% | 20.00% | 0.15% | I2 | 0.40% |
| J | None | None | None | None | 0.35% | 20.00% | 0.10% | J2 | 0.40% |
| M | None | None | None | None | 0.40% | 20.00% | 0.15% | M2 | 0.45% |
| P | None | None | None | None | 0.45% | 20.00% | 0.23% | P2 | 0.55% |
| R | None | None | None | None | 0.35% | 20.00% | 0.23% | R2 | 0.45% |
| T | None | 1.00%5 | $2.00\%^{3}$ | None | 1.00% | None | 0.23% | | |
| U | None | 1.00%5 | $3.00\%^{4}$ | None | 1.00% | None | 0.23% | | |

Share Classes A2, E2, F2, G2, 12, J2, M2, P2 and R2 Share Classes carry no performance fee and all charges other than management and performance fees remain as shown for the corresponding A, E, F, G, I, J, M, P and R Share Class.

¹Decreases yearly, reaching zero 4 years after investment. ²Zero after 1 year of investment. ³Decreases yearly, reaching zero 2 years after investment. ⁴Decreases yearly, reaching zero 3 years after investment. ⁵Applies until automatic switching (see page 280)

Performance fee

Performance fee benchmark MSCI USD IG Climate Paris Aligned Corporate Bond Index.

Performance fee measurement period: ESMA Performance Fee Mechanism.

The Anniversary Date is December 31. The very first performance observation period will start on 31 December 2022 and may not end before 31 December 2023. For a complete list of share classes available, go to www.amundi.lu/amundi-funds

US Bond

(named "Pioneer US Bond" until 14 March 2024)

Objective and Investment Policy

Objective

Seeks to increase the value of your investment (through income and capital growth), and outperform the benchmark, over the recommended holding period, while achieving an ESG score greater than that of the benchmark

Benchmark

Bloomberg US Aggregate Index. Used for determining financial and ESG outperformance, and for risk monitoring.

Portfolio holdings

The sub-fund is actively managed. It extensively invests in investment grade corporate and government bonds and asset- and mortgage-backed securities, that are denominated in USD and issued inside the United States of America.

Specifically, the sub-fund invests at least 80% of net assets in the above asset classes. These investments may include the following up to the stated percentages of net assets:

- asset- and mortgage-backed securities (ABSs/MBSs): 70%, including to-be announced securities (TBA) up to 50% and exposure to nonagency MBS and ABS up to 50%
- insurance-linked securities: 5%

For the remaining portion of net assets, the sub-fund may invest in other types of bonds and securities, such as those that are neither investment grade nor denominated in USD, and the following up to the stated percentages of net assets:

- convertible bonds: 25%
- bonds denominated in USD issued outside the USA: 15%
- equities and equity-linked instruments: 10%
- UCITS/UCIs: 10%
- contingent convertible bonds (CoCos): 5%

The sub-fund may invest up to 25% of net assets in aggregate in convertible bonds and CoCos.

The sub-fund may invest in emerging markets up to 20% of net assets, and in below investment grade bonds up to 20% of net assets. Subordinated bonds may represent up to 70% of net assets.

The sub-fund may or may not hedge currency risk at the portfolio level, at the discretion of the investment manager.

Derivatives and techniques

The sub-fund uses derivatives to reduce various risks (hedging), manage the portfolio more efficiently, and gain exposure (long or short) to various assets, markets or other investment opportunities such as credit and interest rates.

The sub-fund does not intend to use securities financing transactions nor total return swaps (see "More about Derivatives and Techniques" section).

Base currency EUR.

Management Process

Strategy

In actively managing the sub-fund, the investment manager uses market, issuer and credit analysis to identify investments that appear to offer the best risk-adjusted returns (top-down and bottom-up approach), while pursuing a flexible asset allocation strategy.

The sub-fund is mainly exposed to the issuers of the benchmark, however, the management of the sub-fund is discretionary, and will invest in issuers not included in the benchmark. The sub-fund monitors risk exposure in relation to the benchmark however the extent of deviation from the benchmark is expected to be significant.

Sustainability approach

In seeking to outperform the benchmark for environmental, social or governance (ESG) characteristics, the investment manager integrates sustainability risks and opportunities in the investment process. This includes favouring issuers with comparatively higher ESG scores and limiting or prohibiting exposure to issuers with certain controversial behaviors or products.

The sub-fund promotes ESG characteristics pursuant to Article 8 of the Disclosure Regulation.

For more information, see the "Sustainable Investing-Taxonomy Regulation" section and the sub-fund's ESG/sustainability annex.

Investment Manager Amundi Asset Management US, Inc.

Main Risks

See "Risk Descriptions" for more information.

- Concentration
- Contingent convertible bonds (Cocos)
- Counterparty
- Credit
- Currency
- Default
- DerivativesHedging
- High yield

- Interest rate
- Investment fund
- Liquidity
- Management
- Market
- MBS/ABS
- Operational
- Prepayment and extension
- Sustainable Investment

Risk management method Commitment.

See "Investing in the Sub-Funds" for more information.

Recommended for retail investors

- With a basic knowledge of investing in funds and no or limited experience of investing in the Sub-Fund or similar funds.
- Who understand the risk of losing some or all of the capital invested.
- Seeking to increase the value of their investment and provide income over the recommended holding period.

Recommended holding period 3 years.

Timing of transactions Requests received and accepted by 14:00 CET on a Business Day will ordinarily be processed at the NAV for that Valuation Day (D). Settlement occurs not later than D+3

Switching in/out Permitted (Group A)

Main Share Classes and Fees

| Class | Entry charge (Max) | Annual Distribution Fee | CDSC (Max) | Exit charge (Max) | Management Fee (Max) | Performance Fee (Max) | Administration Fee (Max) | Share Class | Management Fee (Max) |
|-------|-----------------------|-------------------------------|---------------|----------------------|-------------------------|--------------------------|-----------------------------|----------------|-------------------------|
| A | 4.50% | None | None | None | 0.75% | 20.00% | 0.23% | A2 | 1.05% |
| В | None | 1.00%5 | $4.00\%^{1}$ | None | 1.00% | None | 0.23% | | |
| С | None | 1.00%5 | $1.00\%^{2}$ | None | 1.00% | None | 0.23% | | |
| Е | 4.00% | None | None | None | 0.65% | 20.00% | 0.23% | E2 | 0.80% |
| F | None | None | None | None | 1.30% | 20.00% | 0.23% | F2 | 1.45% |
| G | 3.00% | 0.20% | None | None | 0.80% | 20.00% | 0.23% | G2 | 0.95% |
| I | None | None | None | None | 0.35% | 20.00% | 0.15% | I2 | 0.40% |
| J | None | None | None | None | 0.35% | 20.00% | 0.10% | J2 | 0.40% |
| M | None | None | None | None | 0.40% | 20.00% | 0.15% | M2 | 0.45% |
| P | None | None | None | None | 0.45% | 20.00% | 0.23% | P2 | 0.55% |
| R | None | None | None | None | 0.35% | 20.00% | 0.23% | R2 | 0.45% |
| T | None | 1.00%5 | $2.00\%^{3}$ | None | 1.00% | None | 0.23% | | |
| U | None | 1.00%5 | 3.00%4 | None | 1.00% | None | 0.23% | | |

Share Classes A2, E2, F2, G2, I2, J2, M2, P2 and R2 Share Classes carry no performance fee and all charges other than management and performance fees remain as shown for the corresponding A, E, F, G, I, J, M, P and R Share Class.

Performance fee

Performance fee benchmark Bloomberg U.S. Aggregate Index.

Performance fee mechanism: ESMA compliant Performance Fee Mechanism. The Anniversary Date is 30 June. Exceptionally, the very first performance observation period will start on 1 February 2022 and may not end before 30 June 2023.

Decreases yearly, reaching zero 4 years after investment. ²Zero after 1 year of investment. ³Decreases yearly, reaching zero 2 years after investment.

⁴Decreases yearly, reaching zero 3 years after investment. ⁵Applies until automatic switching (see page 280)

US Corporate Bond

(named "Pioneer US Corporate Bond" until 14 March 2024)

Objective and Investment Policy

Objective

To achieve a combination of income and capital growth (total return).

Investments

The Sub-Fund is a financial product that promotes ESG characteristics pursuant to Article 8 of the Disclosure Regulation.

The Sub-Fund invests mainly in investment-grade debt instruments (bonds and money market instruments) of companies in the United States. Investments may include mortgage-backed securities (MBS) and asset-backed securities (ABS).

Specifically, the Sub-Fund invests at least 67% of net assets in investment-grade debt instruments that are denominated in US dollar, and at least 50% of net assets in investment-grade debt instruments issued by companies that are headquartered, or do substantial business, in the United States.

Whilst the investment manager aims to invest in ESG Rated securities not all investments of the Sub-Fund will have an ESG rating and in any event such investments will not be more than 10% of the Sub-Fund.

While complying with the above policies, the Sub-Fund may also invest in other types of debt instruments, in deposits, and in the following up to these percentages of net assets:

- convertible bonds: 25%
- equities and equity-linked instruments: 10%
- UCITS/UCIs: 10%

The Sub-Fund's exposure to contingent convertible bonds is limited to 10% of net assets.

Benchmark

The Sub-Fund is actively managed by reference to and seeks to outperform (after applicable fees) the Bloomberg US Corporate Index (the "Benchmark") over the recommended holding period. The Sub-Fund is predominantly exposed to the issuers of the Benchmark, however, the management of the Sub-Fund is discretionary, and will be exposed to issuers not included in the Benchmark. The Sub-Fund monitors risk exposure in relation to the Benchmark and the extent of deviation from the Benchmark is expected to be significant. The Benchmark is a broad market index, which does not assess or include its constituents according to environment characteristics and therefore is not aligned with the environmental characteristics promoted by the Sub-Fund.

Derivatives

The Sub-Fund makes use of derivatives to reduce various risks, for efficient portfolio management and as a way to gain exposure (long or short) to various assets, markets or other investment opportunities (including derivatives which focus on credit, interest rates, and foreign exchange). The Sub-Fund may use credit derivatives (up to 40% of net assets).

Base currency USD.

Management Process

The investment team uses both technical and fundamental analysis to develop a list of individual securities that appear to be attractively valued and to offer the best risk-adjusted returns (bottom-up). The investment team also factors in analysis of economic and interest rate trends.

Further, the Sub-Fund seeks to achieve an ESG score of its portfolio greater than that of the Benchmark.

When analysing ESG score against the Benchmark, the Sub-Fund is compared with the ESG score of its Benchmark after 20% of the lowest ESG rated securities have been excluded from the Benchmark.

For more information, see the "Sustainable Investing–Taxonomy Regulation" section and the sub-fund's ESG/sustainability annex.

Investment Manager Amundi Asset Management US, Inc.

Techniques and instruments

Please refer to the section More about Derivatives and Techniques for information regarding the maximum and expected proportions of the Sub-Fund's assets that may be subject to securities financing transactions and total return swaps.

Main Risks

See "Risk Descriptions" for more information. The Sub-Fund may involve above-average volatility and risk of loss.

- Concentration
- Contingent convertible bonds (Cocos)
- Counterparty
- Credit
- Currency
- Default
- Derivatives
- Emerging markets
- HedgingHigh Yield

- Interest rate
- Investment fund
- Liquidity
- Management
- Market
- MBS/ABS
- Operational
- Prepayment and extension
- Sustainable Investment
- Use of techniques and instruments

Risk management method Commitment.

See "Investing in the Sub-Funds" for more information.

Recommended for retail investors

- With a basic knowledge of investing in funds and no or limited experience of investing in the Sub-Fund or similar funds.
- Who understand the risk of losing some or all of the capital invested.
- Seeking to increase the value of their investment and provide income over the recommended holding period.

Recommended holding period 3 years.

Timing of transactions Requests received and accepted by 14:00 CET on a Business Day will ordinarily be processed at the NAV for that Valuation Day (D). Settlement occurs not later than D+3

Switching in/out Permitted (Group A).

Main Share Classes and Fees

| Class | Entry charge (Max) | Annual Distributio n Fee | CDSC (Max) | Exit charge (Max) | Management Fee (Max) | Performance Fee (Max) | Administration Fee (Max) | Share Class | Management Fee (Max) |
|-------|--------------------------|--------------------------------|---------------|-------------------------|-------------------------|--------------------------|-----------------------------|----------------|-------------------------|
| A | 4.50% | None | None | None | 0.90% | 20.00% | 0.23% | A2 | 1.00% |
| В | None | 1.00%5 | $4.00\%^{1}$ | None | 1.00% | None | 0.23% | | |
| С | None | 1.00%5 | $1.00\%^{2}$ | None | 1.00% | None | 0.23% | | |
| E | 4.00% | None | None | None | 0.65% | 20.00% | 0.23% | E2 | 0.80% |
| F | None | None | None | None | 1.30% | 20.00% | 0.23% | F2 | 1.45% |
| G | 3.00% | 0.20% | None | None | 0.80% | 20.00% | 0.23% | G2 | 0.95% |
| I | None | None | None | None | 0.35% | 20.00% | 0.15% | I2 | 0.40% |
| J | None | None | None | None | 0.35% | 20.00% | 0.10% | J2 | 0.40% |
| M | None | None | None | None | 0.40% | 20.00% | 0.15% | M2 | 0.45% |
| P | None | None | None | None | 0.45% | 20.00% | 0.23% | P2 | 0.55% |
| R | None | None | None | None | 0.35% | 20.00% | 0.23% | R2 | 0.45% |
| T | None | $1.00\%^{5}$ | $2.00\%^{3}$ | None | 1.00% | None | 0.23% | | |
| U | None | 1.00%5 | $3.00\%^{4}$ | None | 1.00% | None | 0.23% | | |

Share Classes A2, E2, F2, G2, I2, J2, M2, P2 and R2 Share Classes carry no performance fee and all charges other than management and performance fees remain as shown for the corresponding A, E, F, G, I, J, M, P and R Share Class.

¹Decreases yearly, reaching zero 4 years after investment. ²Zero after 1 year of investment. ³Decreases yearly, reaching zero 2 years after investment. ⁴Decreases yearly, reaching zero 3 years after investment. ⁵Applies until automatic switching (see page 280)

Performance fee

Performance fee benchmark Bloomberg US Corporate Index.

Performance fee mechanism: ESMA compliant Performance Fee Mechanism. The Anniversary Date is 31 December. The very first performance observation period will start on 1 January 2022 and may not end before 31 December 2022.

US Short Term Bond

(named "Pioneer US Short Term Bond" until 14 March 2024)

Objective and Investment Policy

Objective

Seeks to increase the value of your investment (through income and capital growth) over the recommended holding period, while achieving an ESG score greater than that of its investment universe.

Benchmark

ICE BofA US 3-Month Treasury Bill Index. Used for performance comparison.

Portfolio holdings

The sub-fund is actively managed. It mainly invests in corporate and government bonds, money market instruments and asset- and mortgage-backed securities, that are denominated in, or hedged to, USD. These investments may be anywhere in the world, including emerging markets. The sub-fund's average interest rate duration is no more than 12 months.

Specifically, the sub-fund invests at least 51% of net assets in the above asset classes. These investments may include the following up to the stated percentages of net assets:

- asset- and mortgage-backed securities (ABSs/MBSs): 80%, including to-be announced securities (TBA) up to 50% and exposure to non-agency MBS and ABS up to 75%
- perpetual bonds : 10%
- contingent convertible bonds (CoCos): 5%
- convertible bonds: 5%
- insurance-linked securities: 5%

For the remaining portion of net assets, the sub-fund may invest in other types of bonds and securities such as those that are not denominated in, nor hedged to, USD, and the following up to the stated percentages of net assets:

- equities and equity-linked instruments: 10%
- UCITS/UCIs: 10%

The sub-fund may invest in emerging markets up to 30% of net assets and in below investment grade bonds up to 25% of net assets. subordinated bonds may represent up to 10% of net assets.

The sub-fund may or may not hedge currency risk at the portfolio level, at the discretion of the investment manager.

Derivatives and techniques

The sub-fund uses derivatives to reduce various risks (hedging), manage the portfolio more efficiently, and gain exposure (long or short) to various assets, markets or other investment opportunities.

The sub-fund does not intend to use securities financing transactions nor total return swaps (see "More about Derivatives and Techniques" section).

Base currency EUR.

Management Process

Strategy

In actively managing the sub-fund, the investment manager uses a combination of market and fundamental analysis to identify companies that appear to offer the best risk-adjusted returns (top-down and bottom-up approach)..

The investment manager is not constrained by the benchmark for the construction of the portfolio and makes its own investment decisions.

Sustainability approach

In seeking to outperform the investment universe for environmental, social or governance (ESG) characteristics, the investment manager integrates sustainability risks and opportunities in the investment process. This includes favouring issuers with comparatively higher ESG scores and limiting or prohibiting exposure to issuers with certain controversial behaviors or products.

The sub-fund promotes ESG characteristics pursuant to Article 8 of the Disclosure Regulation.

For more information, see the "Sustainable Investing-Taxonomy Regulation" section and the sub-fund's ESG/sustainability annex.

Investment Manager Amundi Asset Management US, Inc.

Main Risks

See "Risk Descriptions" for more information.

- Concentration
- Contingent convertible bonds (Cocos)
- Counterparty
- Credit
- Currency
- Default
- Derivatives
- Emerging markets
- Hedging
- High yield
- Interest Rate

- Investment fund
- Liquidity
- Management
- Market
- MBS/ABS
- Operational
- Prepayment and extension
- Sustainable Investment

Risk management method Commitment.

See "Investing in the Sub-Funds" for more information.

Recommended for retail investors

- With a basic knowledge of investing in funds and no or limited experience of investing in the Sub-Fund or similar funds.
- Who understand the risk of losing some or all of the capital invested.
- Seeking to increase the value of their investment and provide income over the recommended holding period.

Recommended holding period 18 months.

Timing of transactions Requests received and accepted by 14:00 CET on a Business Day will ordinarily be processed at the NAV for that Valuation Day (D). Settlement occurs not later than D+3

Switching in/out Permitted (Group A)

Main Share Classes and Fees

| Class | Entry charge (Max) | Annual Distribution Fee | CDSC (Max) | Exit charge (Max) | Management Fee (Max) | Performance Fee (Max) | Administration Fee (Max) | Share Class | Management Fee (Max) |
|-------|-----------------------|-------------------------------|---------------|----------------------|-------------------------|--------------------------|-----------------------------|----------------|-------------------------|
| A | 4.50% | None | None | None | 0.40% | 15.00% | 0.15% | A2 | 0.50% |
| В | None | $1.00\%^{5}$ | $4.00\%^{1}$ | None | 0.50% | None | 0.15% | | |
| С | None | $1.00\%^{5}$ | $1.00\%^{2}$ | None | 0.50% | None | 0.15% | | |
| Е | 4.00% | None | None | None | 0.40% | 20.00% | 0.15% | E2 | 0.50% |
| F | None | None | None | None | 0.95% | 20.00% | 0.15% | F2 | 1.05% |
| G | 3.00% | 0.20% | None | None | 0.40% | 20.00% | 0.15% | G2 | 0.50% |
| I | None | None | None | None | 0.20% | 15.00% | 0.15% | I2 | 0.25% |
| J | None | None | None | None | 0.20% | 15.00% | 0.10% | J2 | 0.25% |
| M | None | None | None | None | 0.25% | 20.00% | 0.15% | M2 | 0.30% |
| P | None | None | None | None | 0.30% | 15.00% | 0.15% | P2 | 0.35% |
| R | None | None | None | None | 0.20% | 15.00% | 0.15% | R2 | 0.25% |
| T | None | 1.00%5 | $2.00\%^{3}$ | None | 0.50% | None | 0.15% | | |
| U | None | 1.00%5 | $3.00\%^{4}$ | None | 0.50% | None | 0.15% | | |

Share Classes A2, E2, F2, G2, I2, J2, M2, P2 and R2 Share Classes carry no performance fee and all charges other than management and performance fees remain as shown for the corresponding A, E, F, G, I, J, M, P and R Share Class. ¹Decreases yearly, reaching zero 4 years after investment. ²Zero after 1 year of investment. ³Decreases yearly, reaching zero 2 years after investment. ⁴Decreases yearly, reaching zero 3 years after investment. ⁵Applies until automatic switching (see page 280)

Performance fee

Performance fee benchmark ICE BofA US 3-month Treasury Bill Index.

Performance fee mechanism: ESMA compliant Performance Fee Mechanism. The Anniversary Date is 30 June. Exceptionally, the very first performance observation period will start on 1 February 2022 and may not end before 30 June 2023.

Asia Income ESG Bond

Objective and Investment Policy

Objective

Seeks to increase the value of your investment (through income and capital growth), and outperform the benchmark, over the recommended holding period, while achieving an ESG score greater than that of its investment universe.

The sub-fund is managed with consideration to a number of ESG themes in such areas as community involvement and human rights, carbon footprint reduction and other such themes. The sub-fund aims to outperform its investment universe at least in two of those themes.

Secured Overnight Financing Rate (SOFR), an index that does not take into account environmental, social and governance (ESG) factors. Used for performance comparison.

Portfolio holdings

The sub-fund invests extensively in corporate and government bonds in Asia, including emerging markets. These investments are mostly denominated in US dollar and some of them are below investment

Specifically, the sub-fund invests at least 80% of net assets in bonds of issuers that are located, or do most of their business, in Asia. Bond investments may include the following up to the stated percentages of net assets:

perpetual bonds: 50% subordinated bonds: 20%,

contingent convertible bonds (CoCos): 10%

below investment grade bonds: 40%

bonds issued in China, either through CIBM or Bond Connect:

non-USD bonds denominated in a local currency: 20%

distressed securities: 10%

The sub-fund invests at least 10% of net assets in green bonds (bonds whose proceeds finance environmental projects).

Other investments The sub-fund may also invest in, or be exposed to, other types of bonds and in the following up to the stated percentages of

equities: 10% UCITS/UCIs: 10%

The sub-fund may hold up to 20% of net assets in money market instruments and deposits for treasury management and for the purpose of coping with unusual market conditions.

Non-US dollar investments may or may not be hedged to the US dollar at the discretion of the investment manager.

Derivatives and techniques

The sub-fund intends to use derivatives to reduce various risks (hedging) and costs, and to gain long or short exposure to various assets, markets or other investment opportunities.

The sub-fund intends to use securities financing transactions (see "More about Derivatives and Techniques" section).

Base currency USD.

Management Process

Strategy:

In actively managing the sub-fund, the investment manager combines market and fundamental analysis to identify the best investment through an unconstrained approach across bond and currency markets, and take advantage of divergences between issuer fundamentals and security valuations (top-down and bottom-up approach) over the different market cycles.

The investment manager is not constrained by the benchmark for the construction of the portfolio and makes its own investment decisions meaning the performance of the sub-fund may be different from that of the benchmark.

Sustainability approach:

In seeking to achieve an ESG score greater than its investment universe, the investment manager considers sustainability risks and opportunities integral to the investment process. It favours companies with higher ESG scores and excludes issuers based on their controversial behavior or products. The sub-fund also aims to outperform in such themes as carbon footprint reduction, community involvement and human rights.

SFDR product category: Article 8.

For more information, see "Sustainable Investing-Taxonomy Regulation" section and sustainability annex.

Investment Manager Amundi Singapore Limited.

Main Risks

See "Risk Descriptions" for more information.

- Collateral management
- Concentration
- Contingent Convertible bonds (Cocos)
- Counterparty
- Country risk China
- Credit
- Currency
- Default Derivatives
- Distressed securities

- Emerging markets
- Hedging
- High Yield
- Interest rate Liquidity
- Management
- Market
- Operational
- Perpetual bonds
- Prepayment and extension
- Sustainable Investment
- Use of techniques and instruments

Risk management method - Commitment

See "Investing in the Sub-Funds" for more information.

Recommended for retail investors

- With a basic knowledge of investing in funds and no or limited experience of investing in the Sub-Fund or similar funds.
- Who understands the risk of losing some or all of the capital invested.
- Seeking to increase the value of their investment over the recommended holding period.

Timing of transactions Requests received and accepted by 14:00 CET on a Business Day will ordinarily be processed at the NAV of the following Valuation Day (D+1). Settlement occurs not later than D+3

Switching in/out Permitted (Group A). **Recommended holding period** 5 years

Main Share Classes and Fees

| Class | Entry charge (Max) | Annual Distribution Fee | CDSC (Max) | Exit charge (Max) | Management Fee (Max) | Performance Fee (Max) | Administration Fee (Max) | Share Class | Management Fee (Max) |
|-------|-----------------------|-------------------------------|---------------|-------------------------|-------------------------|--------------------------|-----------------------------|----------------|-------------------------|
| A | 4.50% | None | None | None | 1.00% | 20.00% | 0.33% | A2 | 1.15% |
| В | None | 1.00%5 | $4.00\%^{1}$ | None | 1.15% | None | 0.33% | | |
| С | None | 1.00%5 | $1.00\%^{2}$ | None | 1.15% | None | 0.33% | | |
| Е | 4.00% | None | None | None | 0.95% | 20.00% | 0.33% | E2 | 1.10% |
| F | None | None | None | None | 1.45% | 20.00% | 0.33% | F2 | 1.60% |
| G | 3.00% | 0.20% | None | None | 0.95% | 20.00% | 0.33% | G2 | 1.10% |
| I | None | None | None | None | 0.45% | 20.00% | 0.20% | I2 | 0.51% |
| J | None | None | None | None | 0.45% | 20.00% | 0.14% | J2 | 0.51% |
| M | None | None | None | None | 0.50% | 20.00% | 0.20% | M2 | 0.55% |
| P | None | None | None | None | 0.60% | 20.00% | 0.33% | P2 | 0.70% |
| R | None | None | None | None | 0.50% | 20.00% | 0.33% | R2 | 0.60% |
| T | None | 1.00%5 | $2.00\%^{3}$ | None | 1.15% | None | 0.33% | | |
| U | None | 1.00%5 | $3.00\%^{4}$ | None | 1.15% | None | 0.33% | | |

Share Classes A2, E2, F2, G2, I2, J2, M2, P2 and R2 Share Classes carry no performance fee and all charges other than management and performance fees remain as shown for the corresponding A, E, F, G, I, J, M, P and R Share Class.

¹Decreases yearly, reaching zero 4 years after investment. ²Zero after 1 year of investment. ³Decreases yearly, reaching zero 2 years after investment. ⁴Decreases yearly, reaching zero 3 years after investment. ⁵Applies until automatic switching (see page 280)

Performance fee

Performance fee benchmark Secured Overnight Financing Rate (SOFR) + 2.5%.

Performance fee measurement period: ESMA Performance Fee Mechanism.

The very first performance observation period will start from the launch of the Sub-Fund and ends, upon completion of a full 12-months period, on the earliest between 30 June or 31 December (the Anniversary Date as further indicated in the relevant KID).

China RMB Aggregate Bond

Objective and Investment Policy

Objective

Seeks to provide income and maintain the value of your investment over the recommended holding period.

Investments

The Sub-Fund invests at least 70% of its assets in bonds denominated in onshore Renminbi ("CNY") or offshore Renminbi ("CNH"). The Sub-Fund also invests up to 20% of its assets in money market instruments denominated in any currency including CNY, CNH or other OECD currencies in order to achieve its investment goals and/or for treasury purposes.

The Renminbi denominated bonds in which the Sub-Fund invests shall be dealt in China (directly on CIBM or indirectly via Bond connect) or in Hong Kong.

Specifically, the Sub-Fund invests at least 51% of net assets in bonds that are:

- issued or guaranteed by the Chinese government or government agencies, policy banks; or
- issued by companies that are headquartered, or do substantial business, in the People's Republic of China

The Sub-Fund may invest up to 50% of its assets in high yield debt securities (as rated by Amundi's internal credit ratings).

While complying with the above policies, the Sub-Fund may also invest in deposits (for treasury purposes and in case of unfavourable market conditions) and other securities or instruments up to these percentages of net assets:

- bonds denominated in EM currencies other than CNY/CNH: 10%;
- bonds denominated in OECD currencies: 30%;
- convertible bonds: 10%:
- contingent convertible bonds: 10%;
- equities and equity-linked instruments including P-Notes: 10%;
- ABSs and MBS: 10%;- UCITS/UCIs: 10%;- Green Bonds: 30%;- Distressed Securities: 10%.

Benchmark

The Sub-Fund is actively managed by reference to and seeks to outperform (after applicable fees) the Bloomberg China Aggregate Index (the "Benchmark") over the recommended holding period. The Sub-Fund is mainly exposed to the issuers of the Benchmark, however, the management of the Sub-Fund is discretionary, and will be exposed to issuers not included in the Benchmark. The Sub-Fund monitors risk exposure in relation to the Benchmark however the extent of deviation from the Benchmark is expected to be significant.

Derivatives

The Sub-Fund makes use of derivatives to reduce various risks, for efficient portfolio management and as a way to gain exposure (long or short) to various assets, markets or other investment opportunities (including derivatives which focus on credit, interest rates and foreign exchange).

Base currency USD.

Management Process

The Sub-Fund integrates Sustainability Factors in its investment process and takes into account principal adverse impacts of investment decisions on Sustainability Factors as outlined in more detail in section "Sustainable Investing" of the Prospectus. The investment manager will use combination of top down and bottom up approach for constructing the portfolio to achieve income accrual and capital appreciation while constructing a diversified portfolio. The investment manager may optimize returns by combining exposure to the onshore Renminbi ("CNY") or offshore Renminbi ("CNH"), interest rates and credit spreads while maintaining a high level of liquidity.

The investment team then uses both technical and fundamental analysis, including credit analysis, to select issuers and securities (bottom-up) and to construct a highly diversified portfolio.

Given the Sub-Funds' investment focus, the investment manager of the Sub-Fund does not integrate a consideration of environmentally sustainable economic activities (as prescribed in the Taxonomy Regulation) into the investment process for the Sub-Fund. Therefore, for the purpose of the Taxonomy Regulation, it should be noted that the investments underlying the Sub-Fund do not take into account the EU criteria for environmentally sustainable economic activities.

Investment Manager Amundi UK Limited.

Techniques and instruments

Please refer to the section More about Derivatives and Techniques for information regarding the maximum and expected proportions of the Sub-Fund's assets that may be subject to securities financing transactions and total return swaps.

Main Risks

See "Risk Descriptions" for more information.

- Contingent convertible bonds (Cocos)
- Country risk-China
- Counterparty
- Concentration
- Credit
- Currency
- Custody
- Default
- Derivatives
- Distressed Securities
- Emerging markets
- Hedging
- High yield
- Interest Rate

- Benchmark and Sub-Fund performance
- Collateral management
- Investment fund
- Leverage
- Liquidity
- Management
- Market
- MBS/ABS
- Operational
- Prepayment and extension
- Sustainable Investment
- Use of techniques and instruments

Risk management method Commitment

See "Investing in the Sub-Funds" for more information.

Recommended for retail investors

- With a basic knowledge of investing in funds and no or limited experience of investing in the Sub-Fund or similar funds.
- Who understand the risk of losing some or all of the capital invested.
- Seeking to increase the value of their investment and provide income over the recommended holding period.

Recommended holding period 5 years.

Timing of transactions Requests received and accepted by 14:00 CET on a Business Day will ordinarily be processed at the NAV of the following Valuation Day (D+1). Settlement occurs not later than D+3

Switching in/out Permitted (Group A).

Main Share Classes and Fees

| Class | Entry charge (Max) | Annual Distribution Fee | CDSC (Max) | Exit charge (Max) | Management Fee (Max) | Performance Fee (Max) | Administration Fee (Max) | Share Class | Management Fee (Max) |
|-------|--------------------|-------------------------------|---------------|-------------------|-------------------------|--------------------------|-----------------------------|----------------|-------------------------|
| A | 4.50% | None | None | None | 1.35% | 20.00% | 0.33% | A2 | 1.45% |
| В | None | 1.00%5 | $4.00\%^{1}$ | None | 1.45% | None | 0.33% | | |
| C | None | 1.00%5 | $1.00\%^{2}$ | None | 1.45% | None | 0.33% | | |
| E | 4.00% | None | None | None | 1.15% | 20.00% | 0.33% | E2 | 1.30% |
| F | None | None | None | None | 1.80% | 20.00% | 0.33% | F2 | 1.95% |
| G | 3.00% | 0.30% | None | None | 1.30% | 20.00% | 0.33% | G2 | 1.45% |
| I | None | None | None | None | 0.50% | 20.00% | 0.20% | I2 | 0.60% |
| J | None | None | None | None | 0.50% | 20.00% | 0.14% | J2 | 0.60% |
| M | None | None | None | None | 0.55% | 20.00% | 0.20% | M2 | 0.60% |
| P | None | None | None | None | 0.65% | 20.00% | 0.334% | P2 | 0.75% |
| R | None | None | None | None | 0.55% | 20.00% | 0.33% | R2 | 0.65% |
| T | None | 1.00%5 | $2.00\%^{3}$ | None | 1.45% | None | 0.33% | | |
| U | None | 1.00%5 | $3.00\%^{4}$ | None | 1.45% | None | 0.334% | | |

Share Classes A2, E2, F2, G2, I2, J2, M2, P2 and R2 Share Classes carry no performance fee and all charges other than management and performance fees remain as shown for the corresponding A, E, F, G, I, J, M, P and R Share Class

Performance fee

Performance fee benchmark Bloomberg China Aggregate Index.

Performance fee mechanism: ESMA Performance Fee Mechanism

The Anniversary Date is 31 December. The very first performance observation period will start on 31 December 2022 and may not end before 31 December 2023.

¹Decreases yearly, reaching zero 4 years after investment. ²Zero after 1 year of investment. ³Decreases yearly, reaching zero 2 years after investment.

⁴Decreases yearly, reaching zero 3 years after investment. ⁵Applies until automatic switching (see page 280)

Emerging Markets Blended Bond

Objective and Investment Policy

Objective

To achieve a combination of income and capital growth (total return).

Investments

The Sub-Fund is a financial product that promotes ESG characteristics pursuant to Article 8 of the Disclosure Regulation.

The Sub-Fund invests mainly in debt instruments (bonds and money market instruments) of governments and companies in emerging countries. The Sub-Fund may invest up to 20% of the net assets in Chinese bonds denominated in local currency and investments may be made indirectly or directly (i.e. via Direct CIBM access) in Chinese bonds

Investments may include mortgage-backed securities (MBS) and asset-backed securities (ABS).

Specifically, the Sub-Fund invests at least 50% of net assets in debt instruments that are:

- issued or guaranteed by emerging country governments or government agencies, or
- issued by companies that are headquartered, or do substantial business, in emerging countries.

There are no currency or rating constraints on these investments.

The Sub Fund may invest up to 20% of net assets in ABSs and MBSs. While complying with the above policies, the Sub-Fund may also invest in other types of debt instruments, in deposits, and in the following up to

- these percentages of net assets: convertible bonds: 25%
- equities and equity-linked instruments: 10%
- UCITS/UCIs: 10%

The Sub-Fund's exposure to Distressed Securities is limited to 10% of its assets and its exposure to contingent convertible bonds is limited to 10% of net assets.

Benchmark

The Sub-Fund is actively managed by reference to and seeks to outperform (after applicable fees) the 50% JP Morgan EMBI Global Diversified Index (hedged to EUR) and 50% JP Morgan ELMI + Index (unhedged in Euro) (the "Benchmark") over the recommended holding period. The Sub-Fund is mainly exposed to the issuers of the Benchmark, however, the management of the Sub-Fund is discretionary, and will be exposed to issuers not included in the Benchmark. The Sub-Fund monitors risk exposure in relation to the Benchmark however the extent of deviation from the Benchmark is expected to be material.

Derivatives

The Sub-Fund makes use of derivatives to reduce various risks, for efficient portfolio management and as a way to gain exposure (long or short) to various assets, markets or other investment opportunities (including derivatives which focus on credit, interest rates, foreign exchange, and volatility). The Sub-Fund may use credit derivatives (up to 40% of net assets).

Base currency EUR.

Management Process

The investment team analyses interest rate and economic trends (top-down) to identify the geographic areas that appear likely to offer the best risk-adjusted returns. The investment team then uses both technical and fundamental analysis, including credit analysis, to select issuers and securities (bottom-up) and to construct a highly diversified portfolio.

Further, the Sub-Fund seeks to achieve an ESG score of its portfolio greater than that of the investment universe.

For more information, see the "Sustainable Investing–Taxonomy Regulation" section and the sub-fund's ESG/sustainability annex

Investment Manager Amundi (UK) Limited.

Techniques and instruments

Please refer to the section More about Derivatives and Techniques for information regarding the maximum and expected proportions of the Sub-Fund's assets that may be subject to securities financing transactions and total return swaps.

Main Risks

See "Risk Descriptions" for more information. The Sub-Fund may involve above-average volatility and risk of loss.

- Contingent convertible bonds (Cocos)
- · Country risk China
- Counterparty
- Credit
- Currency
- Default
- Derivatives
- Distressed Securities
- Emerging markets
- Hedging
- High Yield
- Interest rate

- Investment fund
- Leverage
- Liquidity
- Management
- Market
- MBS/ABS
- Operational
- Prepayment and extension
- Sustainable Investment
- Use of techniques and instruments

Risk management method Relative VaR.

Risk reference portfolio 50% JP Morgan EMBI Global Diversified Index (hedged to EUR) and 50% JP Morgan ELMI+ Index (unhedged in Euro).

Expected gross leverage 300%.

For further information on leverage please see the section Management And Monitoring Of Global Risk Exposure

Planning Your Investment

See "Investing in the Sub-Funds" for more information.

Recommended for retail investors

- With a basic knowledge of investing in funds and no or limited experience of investing in the Sub-Fund or similar funds.
- Who understand the risk of losing some or all of the capital invested.
- Seeking to increase the value of their investment and provide income over the recommended holding period.

Recommended holding period 3 years.

Timing of transactions Requests received and accepted by 14:00 CET on a Business Day will ordinarily be processed at the NAV for that Valuation Day (D). Settlement occurs not later than D+3

Switching in/out Permitted (Group A).

Main Share Classes and Fees

| Class | Entry charge (Max) | Annual Distribution Fee | CDSC (Max) | Exit charge (Max) | Management Fee (Max) | Performance Fee (Max) | Administration Fee (Max) | Share Class | Management Fee (Max) |
|-------|--------------------------|-------------------------------|---------------|----------------------|-------------------------|--------------------------|-----------------------------|----------------|-------------------------|
| A | 4.50% | None | None | None | 1.10% | 20.00% | 0.33% | A2 | 1.30% |
| В | None | 1.00%5 | $4.00\%^{1}$ | None | 1.10% | None | 0.33% | | |
| С | None | 1.00%5 | $1.00\%^{2}$ | None | 1.10% | None | 0.33% | | |
| Е | 4.00% | None | None | None | 1.05% | 20.00% | 0.33% | E2 | 1.20% |
| F | None | None | None | None | 1.70% | 20.00% | 0.33% | F2 | 1.85% |
| G | 3.00% | 0.20% | None | None | 1.20% | 20.00% | 0.33% | G2 | 1.35% |
| I | None | None | None | None | 0.50% | 20.00% | 0.20% | I2 | 0.60% |
| J | None | None | None | None | 0.50% | 20.00% | 0.14% | J2 | 0.60% |
| M | None | None | None | None | 0.50% | 20.00% | 0.20% | M2 | 0.55% |
| P | None | None | None | None | 0.80% | 20.00% | 0.33% | P2 | 0.90% |
| R | None | None | None | None | 0.70% | 20.00% | 0.33% | R2 | 0.80% |
| T | None | 1.00%5 | $2.00\%^{3}$ | None | 1.10% | None | 0.33% | | |
| U | None | 1.00%5 | $3.00\%^4$ | None | 1.10% | None | 0.33% | | |

Share Classes A2, E2, F2, G2, I2, J2, M2, P2 and R2 Share Classes carry no performance fee and all charges other than management and performance fees remain as shown for the corresponding A, E, F, G, I, J, M, P and R Share Class.

¹Decreases yearly, reaching zero 4 years after investment. ²Zero after 1 year of investment. ³Decreases yearly, reaching zero 2 years after investment. ⁴Decreases yearly, reaching zero 3 years after investment. ⁵Applies until automatic switching (see page 280)

Performance fee

Performance fee benchmark 50% JP Morgan EMBI Global Diversified Index (hedged to EUR) and 50% JP Morgan ELMI + Index (unhedged in Euro).

Performance fee mechanism: ESMA compliant Performance Fee Mechanism. The Anniversary Date is 31 December. The very first performance observation period will start on 1 July 2022 and may not end before 31 December 2023.

Emerging Markets Bond

Objective and Investment Policy

Objective

Seeks to increase the value of your investment (through income and capital growth), and outperform the benchmark, over the recommended holding period, while achieving an ESG score greater than that of its investment universe.

Benchmark

95% JP Morgan EMBI Global Diversified Index and 5% JP Morgan 1 Month Euro Cash Index. Used for determining financial outperformance and for risk monitoring.

Portfolio holdings

The sub-fund is actively managed. It mainly invests in emerging market corporate and government bonds that are denominated in any OECD currency. These investments may be below investment grade.

Specifically, the sub-fund invests at least 51% of net assets in bonds from issuers that are headquartered, or do most of their business, in emerging markets. These investments may include the following up to the stated percentages of net assets:

- perpetual bonds: 50%

- Chinese bonds (via CIBM or Bond Connect): 20%

For the remaining portion of net assets, the sub-fund may invest in other types of bonds, such as developed market bonds, and the following up to the stated percentages of net assets:

- money market instruments: 30%

- bonds with attached warrants: 25%

- convertible bonds: 10%

- asset- and mortgage-backed securities (ABSs/MBSs): 10%

- contingent convertible bonds (CoCos): 10%

- UCITS/UCIs: 10%

- equities and equity-linked instruments: 5%

The sub-fund may invest in below investment grade bonds and subordinated bonds up to 100% and 30% of net assets, respectively. Distressed securities may represent up to 10% of net assets.

The sub-fund may or may not hedge currency risk at the portfolio level, at the discretion of the investment manager, so long as exposure to emerging market currencies is no higher than 25% of net assets.

Derivatives and techniques

The sub-fund uses derivatives to reduce various risks (hedging), manage the portfolio more efficiently, and gain exposure (long or short) to various assets, markets or other investment opportunities such as credit, interest rates and foreign exchange.

The sub-fund intends to use total return swaps and securities financing transactions (see "More about Derivatives and Techniques" section).

Base currency EUR.

Management Process

Strategy

In actively managing the sub-fund, the investment manager uses market analysis and analysis of individual issuers to identify those bonds that appear to offer the best risk-adjusted returns (top-down and bottom-up approach).

The sub-fund is mainly exposed to the issuers of the benchmark, however, the management of the sub-fund is discretionary, and will invest in issuers not included in the benchmark. The sub-fund monitors risk exposure in relation to the benchmark however the extent of deviation from the benchmark is expected to be material.

Sustainability approach

In seeking to outperform the investment universe for environmental, social or governance (ESG) characteristics, the investment manager integrates sustainability risks and opportunities in the investment process. This includes favouring issuers with comparatively higher ESG scores and limiting or prohibiting exposure to issuers with certain controversial behaviors or products.

The sub-fund promotes ESG characteristics pursuant to Article 8 of the Disclosure Regulation.

For more information, see the "Sustainable Investing-Taxonomy Regulation" section and the sub-fund's ESG/sustainability annex.

Investment Manager Amundi (UK) Limited.

Main Risks

See "Risk Descriptions" for more information.

 Contingent convertible bonds
 Investment Fund (Cocos)

Counterparty

Country risk -- China

Credit

Currency

Default

Derivatives

Distressed Securities

Emerging markets

Hedging

High yield

Interest rate

Leverage

 Liquidity Management

Market

MBS/ABS

Prepayment and extension

Operational

Sustainable Investment

 Use of techniques and instruments

Risk management method Commitment.

See "Investing in the Sub-Funds" for more information.

Recommended for retail investors

- With a basic knowledge of investing in funds and no or limited experience of investing in the Sub-Fund or similar funds.
- Who understand the risk of losing some or all of the capital invested.
- Seeking to increase the value of their investment and provide income over the recommended holding period.

Recommended holding period 4 years.

Timing of transactions Requests received and accepted by 14:00 CET on a Business Day will ordinarily be processed at the NAV for that Valuation Day (D). Settlement occurs not later than D+3

Switching in/out Permitted (Group A)

Main Share Classes and Fees

| Class | Entry charge (Max) | Annual Distribution Fee | CDSC (Max) | Exit charge (Max) | Management Fee (Max) | Performance Fee (Max) | Administration Fee (Max) | Share Class | Management Fee (Max) |
|-------|-----------------------|-------------------------------|---------------|----------------------|-------------------------|--------------------------|-----------------------------|----------------|-------------------------|
| A | 4.50% | None | None | None | 1.35% | 20.00% | 0.23% | A2 | 1.45% |
| В | None | 1.00%5 | $4.00\%^{1}$ | None | 1.20% | None | 0.23% | | |
| C | None | $1.00\%^{5}$ | $1.00\%^{2}$ | None | 1.20% | None | 0.23% | | |
| E | 4.00% | None | None | None | 1.05% | 20.00% | 0.23% | E2 | 1.20% |
| F | None | None | None | None | 1.70% | 20.00% | 0.23% | F2 | 1.85% |
| G | 3.00% | 0.20% | None | None | 1.20% | 20.00% | 0.23% | G2 | 1.35% |
| I | None | None | None | None | 0.45% | 20.00% | 0.20% | I2 | 0.50% |
| J | None | None | None | None | 0.45% | 20.00% | 0.14% | J2 | 0.50% |
| M | None | None | None | None | 0.50% | 20.00% | 0.20% | M2 | 0.55% |
| P | None | None | None | None | 0.60% | 20.00% | 0.23% | P2 | 0.70% |
| R | None | None | None | None | 0.50% | 20.00% | 0.23% | R2 | 0.60% |
| T | None | $1.00\%^{5}$ | $2.00\%^{3}$ | None | 1.20% | None | 0.23% | | |
| U | None | 1.00%5 | 3.00%4 | None | 1.20% | None | 0.23% | | |

Share Classes A2, E2, F2, G2, I2, J2, M2, P2 and R2 Share Classes carry no performance fee and all charges other than management and performance fees remain as shown for the corresponding A, E, F, G, I, J, M, P and R Share Class.

Performance fee

Performance fee benchmark 95% JP Morgan EMBI Global Diversified Index; 5.00% JP Morgan 1 Month Euro Cash Index.

Performance fee mechanism: ESMA compliant Performance Fee Mechanism. The Anniversary Date is 30 June. Exceptionally, the very first performance observation period will start on 1 February 2022 and may not end before 30 June 2023.

¹Decreases yearly, reaching zero 4 years after investment. ²Zero after 1 year of investment. ³Decreases yearly, reaching zero 2 years after investment.

⁴Decreases yearly, reaching zero 3 years after investment. ⁵Applies until automatic switching (see page 280)

Emerging Markets Corporate Bond

Objective and Investment Policy

Objective

To achieve a combination of income and capital growth (total return).

Investments

The Sub-Fund is a financial product that promotes ESG characteristics pursuant to Article 8 of the Disclosure Regulation.

The Sub-Fund invests mainly in bonds of companies in emerging countries, as well as in Hong Kong and Singapore. Investments may include mortgage-backed securities (MBS) and asset-backed securities (ABS).

Specifically, the Sub-Fund invests at least 67% of net assets in bonds that are denominated in euro, pound sterling, US dollar or Japanese yen, and are issued by companies that are headquartered, or do substantial business, in an emerging country, Hong Kong or Singapore. There are no rating constraints on these investments.

While complying with the above policies, the Sub-Fund may also invest in other types of bonds, in money market instruments, in deposits, and in the following up to these percentages of net assets:

- convertible bonds: 25%

- ABSs and MBSs: 20%

- equities and equity-linked instruments: 10%

- UCITS/UCIs: 10%

The Sub-Fund's exposure to Distressed Securities is limited to 10% of its assets and its exposure to contingent convertible bonds is limited to 10% of its assets

Benchmark

The Sub-Fund is actively managed by reference to and seeks to outperform (after applicable fees) the JP Morgan CEMBI Broad Diversified Index (the "Benchmark") over the recommended holding period. The Sub-Fund is mainly exposed to the issuers of the Benchmark, however, the management of the Sub-Fund is discretionary, and will be exposed to issuers not included in the Benchmark. The Sub-Fund monitors risk exposure in relation to the Benchmark however the extent of deviation from the Benchmark is expected to be material. The Benchmark is a broad market index, which does not assess or include its constituents according to environment characteristics and therefore is not aligned with the environmental characteristics promoted by the Sub-Fund.

Derivatives

The Sub-Fund makes use of derivatives to reduce various risks, for efficient portfolio management and as a way to gain exposure (long or short) to various assets, markets or other investment opportunities (including derivatives which focus on credit). The Sub-Fund may use credit derivatives (up to 40% of net assets).

Base currency USD.

Management Process

The investment team analyses long-term macroeconomic trends (top-down) to identify the geographic areas that appear likely to offer the best risk-adjusted returns. The investment team then uses both technical and fundamental analysis, including credit analysis, to select sectors, issuers and securities (bottom-up) and to construct a highly diversified portfolio. Further, the Sub-Fund seeks to achieve an ESG score of its portfolio greater than that of the Benchmark.

For more information, see the "Sustainable Investing-Taxonomy Regulation" section and the sub-fund's ESG/sustainability annex.

Investment Manager Amundi (UK) Limited.

Techniques and instruments

Please refer to the section More about Derivatives and Techniques for information regarding the maximum and expected proportions of the Sub-Fund's assets that may be subject to securities financing transactions and total return swaps.

Main Risks

See "Risk Descriptions" for more information. The Sub-Fund may involve above-average volatility and risk of loss.

 Contingent convertible bonds (Cocos)

- Counterparty
- Credit
- Currency
- Default
- Derivatives
- Distressed Securities
- Emerging markets
- Hedging
- High Yield

- Interest rate
- Investment fund
- Liquidity
- Management
- Market
- MBS/ABS
- Operational
- Prepayment and extension
- Sustainable Investment
- Use of techniques and instruments

Risk management method Commitment.

Planning Your Investment

See "Investing in the Sub-Funds" for more information.

Recommended for retail investors

- With a basic knowledge of investing in funds and no or limited experience of investing in the Sub-Fund or similar funds.
- Who understand the risk of losing some or all of the capital invested.
- Seeking to increase the value of their investment and provide income over the recommended holding period.

Recommended holding period 5 years.

Timing of transactions Requests received and accepted by 14:00 CET on a Business Day will ordinarily be processed at the NAV for that Valuation Day (D). Settlement occurs not later than D+3

Switching in/out Permitted (Group A)

Main Share Classes and Fees

| Class | Entry charge (Max) | Annual Distribution Fee | CDSC (Max) | Exit charge (Max) | Management Fee (Max) | Performance Fee (Max) | Administration Fee (Max) | Share Class | Management Fee (Max) |
|-------|--------------------------|-------------------------------|---------------|-------------------------|-------------------------|--------------------------|-----------------------------|----------------|-------------------------|
| A | 4.50% | None | None | None | 1.45% | 20.00% | 0.33% | A2 | 1.55% |
| В | None | $1.00\%^{5}$ | $4.00\%^{1}$ | None | 1.55% | None | 0.33% | | |
| С | None | 1.00%5 | $1.00\%^{2}$ | None | 1.55% | None | 0.33% | | |
| Е | 4.00% | None | None | None | 1.15% | 20.00% | 0.33% | E2 | 1.30% |
| F | None | None | None | None | 1.80% | 20.00% | 0.33% | F2 | 1.95% |
| G | 3.00% | 0.20% | None | None | 1.30% | 20.00% | 0.33% | G2 | 1.45% |
| I | None | None | None | None | 0.50% | 20.00% | 0.20% | I2 | 0.55% |
| J | None | None | None | None | 0.50% | 20.00% | 0.14% | J2 | 0.55% |
| M | None | None | None | None | 0.55% | 20.00% | 0.20% | M2 | 0.60% |
| P | None | None | None | None | 0.60% | 20.00% | 0.33% | P2 | 0.70% |
| R | None | None | None | None | 0.50% | 20.00% | 0.33% | R2 | 0.60% |
| T | None | 1.00%5 | $2.00\%^{3}$ | None | 1.55% | None | 0.33% | | |
| U | None | 1.00%5 | $3.00\%^{4}$ | None | 1.55% | None | 0.33% | | |

Share Classes A2, E2, F2, G2, I2, J2, M2, P2 and R2 Share Classes carry no performance fee and all charges other than management and performance fees remain as shown for the corresponding A, E, F, G, I, J, M, P and R Share Class.

Performance fee

Performance fee benchmark JP Morgan CEMBI Broad Diversified Index.

Performance fee mechanism: ESMA compliant Performance Fee Mechanism. The Anniversary Date is 31 December. Exceptionally, the very first performance observation period started on 1 December 2021 and may not end before 31 December 2022.

¹Decreases yearly, reaching zero 4 years after investment. ²Zero after 1 year of investment. ³Decreases yearly, reaching zero 2 years after investment. ⁴Decreases yearly, reaching zero 3 years after investment. ⁵Applies until automatic switching (see page 280)

Emerging Markets Green Bond

Objective and Investment Policy

Objective

Seeks to increase the value of your investment and to provide income over the recommended holding period.

Investments

The Sub-Fund is a financial product that promotes ESG characteristics pursuant to Article 8 of the Disclosure Regulation.

The Sub-Fund invests at least 75% of its assets in a diversified portfolio of "Emerging Markets Green Bonds" denominated in USD or other OECD Currencies.

"Emerging Markets Green Bonds" are defined as debt securities and instruments issued by companies that are headquartered, or do substantial business, in an emerging country, which fund eligible projects meeting the criteria and guidelines of the Green Bond Principles (as published by the ICMA). Whilst the investment manager aims to invest in ESG Rated⁹ securities not all investments of the Sub-Fund will have an ESG rating and in any event such investments will not be more than 10% of the Sub-Fund.

The Sub-Fund may also invest in bonds issued by companies, governments or institutions from any country that are denominated in other currencies and may invest up to 80% in high yield bonds.

While complying with the above policies, the Sub-Fund may also invest in other types of bonds, in money market instruments, in deposits, and in the following up to these percentages of assets:

- convertible bonds: 25%
- ABSs and MBSs: 20%
- equities and equity-linked instruments: 10%
- UCITS/UCIs 10%

The overall currency exposure to emerging markets local currency may not exceed 10% of the Sub-Fund's assets.

The Sub-Fund's exposure to contingent convertible bonds is limited to 10% of net assets

The Sub-Fund's may expose to Distressed Securities up to 10% of its assets.

Benchmark

As from 15 March 2024, the Sub-Fund is actively managed by reference to and seeks to outperform (after applicable fees) the JP Morgan EM Credit Green Bond Diversified Index (Hedged to USD)¹⁰ (the "Benchmark") over the recommended holding period. The Sub-Fund is mainly exposed to the issuers of the Benchmark, however, the management of the Sub-Fund is discretionary, and will be exposed to issuers not included in the Benchmark. The Sub-Fund monitors risk exposure in relation to the Benchmark however the extent of deviation from the Benchmark is expected to be material.

Derivatives

The Sub-Fund makes use of derivatives to reduce various risks, for efficient portfolio management and as a way to gain exposure (long or short) to various assets, markets or other investment opportunities (including derivatives which focus on credit).

The Sub-Fund may use credit derivatives (up to 40% of net assets).

Base currency USD.

Management Process

The Sub-Fund's investment is focused primarily on climate and environmental objectives by investing in Emerging Markets Green Bonds, which fund eligible projects meeting the criteria and guidelines of the Green Bond Principles (as published by the ICMA). The investment process identifies the best opportunities both in terms of financial

- Any third party opinion or other certification, such as Climate Bond (CBI) certificates;
- (ii) Whether the issuer faces severe ESG controversies; and (iii) Whether the projects to be financed by the green bond
- (iii) Whether the projects to be financed by the green bond contribute to wider efforts by the issuer to favour the energy and/or environmental transition.

Further and as from 15 March 2024, the Sub-Fund seeks to achieve an ESG score of its portfolio greater than that of its Benchmark.

For more information, see the "Sustainable Investing-Taxonomy Regulation" section and the sub-fund's ESG/sustainability annex

Investment Manager Amundi (UK) Limited

Techniques and instruments Please refer to the section More about Derivatives and Techniques for information regarding the maximum and expected proportions of the Sub-Fund's assets that may be subject to securities financing transactions and total return swaps.

Main Risks

See "Risk Descriptions" for more information.

- Benchmark and Sub-Fund performance
- Contingent convertible bonds (Cocos)
- Counterparty
- Country risk China
- Country risk MENA countries
- Country risk Russia
- Credit
- Currency
- Default
- Derivatives
- Distressed Securities

- Emerging Markets
- Hedging
- High Yield
- Interest Rate
- Investment Fund
- Liquidity
- Management
- Market
- MBS/ABS
- Operational
- Prepayment and extension
- Sustainable Investment
- Use of techniques and instruments

Risk management method Commitment.

prospects as well as their ESG, in particular environmental, characteristics. The selection of securities through the use of Amundi's ESG rating methodology and the evaluation of their contribution to environmental objectives aims to avoid adverse impacts of investment decisions on Sustainability Factors associated with the environmental nature of the Sub-Fund. In addition to using the Amundi ESG rating, the ESG investment research team assesses, to the extent available:

⁹ For more details, please refer to definition of ESG Rated in page 292

¹⁰ New benchmark as from 15 March 2024 and replacing the previous benchmark "Secured Overnight Financing Rate (SOFR)".

See "Investing in the Sub-Funds" for more information.

Recommended for retail investors

- With a basic knowledge of investing in funds and no or limited experience of investing in the Sub-Fund or similar funds.
- Who understand the risk of losing some or all of the capital invested.
- Seeking to increase the value of their investment over the recommended holding period.

Recommended holding period 5 years.

Timing of transactions Requests received and accepted by 14:00 CET on a Business Day will ordinarily be processed at the NAV for that Valuation Day (D). Settlement occurs not later than D+3

Switching in/out Permitted (Group A).

Main Share Classes and Fees

| Class | Entry charge (Max) | Annual Distribution Fee | CDSC (Max) | Exit charge (Max) | Management Fee (Max) | Performance Fee (Max) | Administration Fee (Max) | Share Class | Management Fee (Max) |
|-------|--------------------------|----------------------------|---------------|-------------------------|-------------------------|--------------------------|-----------------------------|----------------|-------------------------|
| A | 4.50% | None | None | None | 1.30% | 20.00% | 0.33% | A2 | 1.45% |
| В | None | 1.00% ⁵ | $4.00\%^{1}$ | None | 1.45% | None | 0.33% | | |
| C | None | 1.00% ⁵ | $1.00\%^{2}$ | None | 1.45% | None | 0.33% | | |
| Е | 4.00% | None | None | None | 1.10% | 20.00% | 0.33% | E2 | 1.25% |
| F | None | None | None | None | 1.70% | 20.00% | 0.33% | F2 | 1.85% |
| G | 3.00% | 0.20% | None | None | 1.10% | 20.00% | 0.33% | G2 | 1.25% |
| I | None | None | None | None | 0.55% | 20.00% | 0.20% | I2 | 0.60% |
| J | None | None | None | None | 0.55% | 20.00% | 0.14% | J2 | 0.60% |
| M | None | None | None | None | 0.55% | 20.00% | 0.20% | M2 | 0.60% |
| P | None | None | None | None | 0.75% | 20.00% | 0.33% | P2 | 0.85% |
| R | None | None | None | None | 0.65% | 20.00% | 0.33% | R2 | 0.75% |
| T | None | 1.00% ⁵ | $2.00\%^{3}$ | None | 1.45% | None | 0.33% | | |
| U | None | 1.00%5 | 3.00%4 | None | 1.45% | None | 0.33% | | |

Share Classes A2, E2, F2, G2, I2, J2, M2, P2 and R2 Share Classes carry no performance fee and all charges other than management and performance fees remain as shown for the corresponding A, E, F, G, I, J, M, P and R Share Class.

Performance fee

Performance fee benchmark JP Morgan EM Credit Green Bond Diversified Index (Hedged to USD). (As from 15 March 2024 and replacing the previous benchmark "Secured Overnight Financing Rate (SOFR) + 2.50%")

Performance fee mechanism: ESMA compliant Performance Fee Mechanism. The Anniversary Date is 30 June. Exceptionally, the very first performance observation period started on 1 December 2021 and may not end before 30 June 2023.

¹Decreases yearly, reaching zero 4 years after investment. ²Zero after 1 year of investment. ³Decreases yearly, reaching zero 2 years after investment. ⁴Decreases yearly, reaching zero 3 years after investment. ⁵Applies until automatic switching (see page 280)

Emerging Markets Corporate High Yield Bond

Objective and Investment Policy

Objective

Seeks to increase the value of your investment (through income and capital growth), and outperform the benchmark, over the recommended holding period, while achieving an ESG score greater than that of the benchmark

Benchmark

CEMBI Broad Diversified Index. Used for determining financial and ESG outperformance, and for risk monitoring.

Portfolio holdings

The sub-fund is actively managed. It mainly invests in emerging market corporate bonds. These investments are below investment grade and denominated in any OECD currency.

Specifically, the sub-fund invests at least 51% of net asset in the above asset class from issuers that are headquartered, or do most of their business, in emerging markets or that have their credit risk linked to emerging markets. These investments may include the following up to the stated percenateges of net assets:

- perpetual bonds: 50%
- Chinese bonds (via CIBM or Bond Connect): 20%

For the remainig portion of net assets, the sub-fund may invest in other types of bonds, money market instruments, and the following up to the stated percentages of net assets:

- convertible bonds: 25%
- asset- and mortgage-backed securities (ABSs/MBSs): 10%
- commodity-linked instruments: 10%
- contingent convertible bonds (CoCos): 10%
- equities and equity-linked instruments: 10%
- UCITS/UCIs: 10%

Distressed securities and subordinated bonds may represent up to 15% and 30% of net assets, respectively.

The sub-fund may or may not hedge currency risk at the portfolio level, at the discretion of the investment manager, so long as exposure to emerging market currencies is no higher than 25% of net assets.

Derivatives and techniques

The sub-fund uses derivatives to reduce various risks (hedging), manage the portfolio more efficiently, and gain exposure (long or short) to various assets, markets or other investment opportunities such as credit, interest rates and foreign exchange.

The sub-fund intends to use total return swaps and securities financing transactions (see "More about Derivatives and Techniques" section).

Base currency EUR.

Management Process

Strategy

In actively managing the sub-fund, the investment manager uses analysis of market and individual issuers to identify those bonds that appear to offer the best risk-adjusted returns (top-down and bottom-up approach).

The sub-fund is mainly exposed to the issuers of the benchmark, however, the management of the sub-fund is discretionary, and will invest in issuers not included in the benchmark. The sub-fund monitors risk exposure in relation to the benchmark however the extent of deviation from the benchmark is expected to be material.

Sustainability approach

In seeking to outperform the benchmark for environmental, social or governance (ESG) characteristics, the investment manager integrates sustainability risks and opportunities in the investment process. This includes favouring issuers with comparatively higher ESG scores and limiting or prohibiting exposure to issuers with certain controversial behaviors or products.

The sub-fund promotes ESG characteristics pursuant to Article 8 of the Disclosure Regulation.

For more information, see the "Sustainable Investing-Taxonomy Regulation" section and the sub-fund's ESG/sustainability annex.

Investment Manager Amundi (UK) Limited.

Main Risks

See "Risk Descriptions" for more information.

- Commodity-related investments
- Concentration
- Contingent convertible bonds (Cocos)
- Counterparty
- Country risk -- China
- Credit
- Currency
- Default
- Derivatives
- Distressed Securities
- Emerging markets
- Hedging
- High yield

- Interest rate
- Investment fund
- Leverage
- Liquidity
- Management
- Market
- MBS/ABS
- Operational
- Prepayment and extension
- Sustainable InvestmentUse of techniques and
- Use of techniques and instruments

Risk management method Relative VaR.

Risk reference portfolio JP Morgan CEMBI Broad Diversified Non IG Index.

Expected gross leverage 75%.

For further information on leverage please see the section Management And Monitoring Of Global Risk Exposure

See "Investing in the Sub-Funds" for more information.

Recommended for retail investors

- With a basic knowledge of investing in funds and no or limited experience of investing in the Sub-Fund or similar funds.
- Who understand the risk of losing some or all of the capital invested.
- Seeking to increase the value of their investment and provide income over the recommended holding period.

Recommended holding period 4 years.

Timing of transactions Requests received and accepted by 14:00 CET on a Business Day will ordinarily be processed at the NAV for that Valuation Day (D). Settlement occurs not later than D+3

Switching in/out Permitted (Group A).

Main Share Classes and Fees

| Class | Entry charge (Max) | Annual Distribution Fee | CDSC (Max) | Exit charge (Max) | Management Fee (Max) | Performance Fee (Max) | Administration Fee (Max) | Share Class | Management Fee (Max) |
|-------|-----------------------|-------------------------------|---------------|----------------------|-------------------------|--------------------------|-----------------------------|----------------|-------------------------|
| A | 4.50% | None | None | None | 1.45% | 20.00% | 0.33% | A2 | 1.55% |
| В | None | 1.00%5 | $4.00\%^{1}$ | None | 1.45% | 20.00% | 0.33% | | |
| С | None | 1.00%5 | $1.00\%^{2}$ | None | 1.45% | 20.00% | 0.33% | | |
| Е | 4.00% | None | None | None | 1.15% | 20.00% | 0.33% | E2 | 1.30% |
| F | None | None | None | None | 1.80% | 20.00% | 0.33% | F2 | 1.95% |
| G | 3.00% | 0.20% | None | None | 1.30% | 20.00% | 0.33% | G2 | 1.45% |
| I | None | None | None | None | 0.55% | 20.00% | 0.20% | I2 | 0.65% |
| J | None | None | None | None | 0.55% | 20.00% | 0.14% | J2 | 0.65% |
| M | None | None | None | None | 0.55% | 20.00% | 0.20% | M2 | 0.60% |
| P | None | None | None | None | 0.60% | 20.00% | 0.33% | P2 | 0.70% |
| R | None | None | None | None | 0.55% | 20.00% | 0.33% | R2 | 0.65% |
| T | None | 1.00% ⁵ | $2.00\%^{3}$ | None | 1.45% | 20.00% | 0.33% | | |
| U | None | 1.00%5 | $3.00\%^{4}$ | None | 1.45% | 20.00% | 0.33% | | |

Share Classes A2, E2, F2, G2, I2, J2, M2, P2 and R2 Share Classes carry no performance fee and all charges other than management and performance fees remain as shown for the corresponding A, E, F, G, I, J, M, P and R Share Class. ¹Decreases yearly, reaching zero 4 years after investment. ²Zero after 1 year of investment. ³Decreases yearly, reaching zero 2 years after investment. ⁴Decreases yearly, reaching zero 3 years after investment. ⁵Applies until automatic switching (see page 280)

Performance fee

Performance fee benchmark JP Morgan CEMBI Broad Diversified Non IG Index.

Performance fee mechanism: ESMA compliant Performance Fee Mechanism. The Anniversary Date is 30 June. Exceptionally, the very first performance observation period will start on 1 February 2022 and may not end before 30 June 2023.

Emerging Markets Hard Currency Bond

Objective and Investment Policy

Objective

To achieve a combination of income and capital growth (total return).

Investments

The Sub-Fund is a financial product that promotes ESG characteristics pursuant to Article 8 of the Disclosure Regulation.

The Sub-Fund invests mainly in bonds and convertible bonds of governments and companies in emerging countries that are denominated in euro, Swiss franc, pound sterling, US dollar or Japanese yen. Investments may include mortgage-backed securities (MBS) and asset-backed securities (ABS).

Specifically, the Sub-Fund invests at least 50% of net assets in bonds and convertible bonds that are:

- issued or guaranteed by emerging country governments or
- issued by companies that are headquartered, or do substantial business, in emerging countries.

There are no rating constraints on these investments.

The Sub-Fund may invest up to 25% of net assets in bonds issued by companies that are not 100% government-owned.

While complying with the above policies, the Sub-Fund may also invest in other types of bonds and convertible bonds, in money market instruments, in deposits, and in the following up to these percentages of net assets:

- ABSs and MBSs: 20%
- UCITS/UCIs: 10%

The Sub-Fund's exposure to Distressed Securities is limited to 10% of its assets and its exposure to contingent convertible bonds is limited to 10% of its assets.

Benchmark

The Sub-Fund is actively managed by reference to and seeks to outperform (after applicable fees) the JP Morgan EMBI Global Diversified Hedged Euro Index (the "Benchmark") over the recommended holding period. The Sub-Fund is mainly exposed to the issuers of the Benchmark, however, the management of the Sub-Fund is discretionary, and will be exposed to issuers not included in the Benchmark. The Sub-Fund monitors risk exposure in relation to the Benchmark however the extent of deviation from the Benchmark is expected to be material. The Benchmark is a broad market index, which does not assess or include its constituents according to environment characteristics and therefore is not aligned with the environmental characteristics promoted by the Sub-Fund.

Derivatives

The Sub-Fund makes extensive use of derivatives to reduce various risks, for efficient portfolio management and as a way to gain exposure (long or short) to various assets, markets or other investment opportunities (including derivatives which focus on credit, interest rates, and volatility). The Sub-Fund may use derivatives on foreign exchange for hedging only. The Sub-Fund may use credit derivatives (up to 40% of net assets).

Base currency EUR.

Management Process

The investment team analyses interest rate and long-term macroeconomic trends (top-down) to identify the geographic areas that appear likely to offer the best risk-adjusted returns. The investment team then uses both technical and fundamental analysis, including credit analysis, to select issuers and securities (bottom-up) and to construct a highly diversified portfolio.

Further, the Sub-Fund seeks to achieve an ESG score of its portfolio greater than that of the Benchmark.

For more information, see the "Sustainable Investing-Taxonomy Regulation" section and the sub-fund's ESG/sustainability annex.

Investment Manager Amundi (UK) Limited.

Techniques and instruments

Please refer to the section More about Derivatives and Techniques for information regarding the maximum and expected proportions of the Sub-Fund's assets that may be subject to securities financing transactions and total return swaps.

Main Risks

See "Risk Descriptions" for more information. The Sub-Fund may involve above-average volatility and risk of loss.

- Contingent convertible bonds
 Investment fund (Cocos)
- Counterparty
- Credit
- Currency
- Default
- Derivatives
- Distressed Securities
- Emerging markets
- Hedaina
- High Yield
- Interest rate

- Leverage
- Liquidity
- Management
- Market
- MBS/ABS
- Operational
- Prepayment and extension
- Sustainable Investment
- · Use of techniques and instruments

Risk management method Relative VaR.

Risk reference portfolio JP Morgan EMBI Global Diversified Index (hedged to EUR).

Expected gross leverage 1,000%.

See "Investing in the Sub-Funds" for more information.

Recommended for retail investors

- With a basic knowledge of investing in funds and no or limited experience of investing in the Sub-Fund or similar funds.
- Who understand the risk of losing some or all of the capital invested.
- Seeking to increase the value of their investment and provide income over the recommended holding period.

Recommended holding period 3 years.

Timing of transactions Requests received and accepted by 14:00 CET on a Business Day will ordinarily be processed at the NAV for that Valuation Day (D). Settlement occurs not later than D+3

Switching in/out Permitted (Group A).

Main Share Classes and Fees

| Class | Entry charge (Max) | Annual Distrib ution Fee | CDSC (Max) | Exit charge (Max) | Management Fee (Max) | Performance Fee (Max) | Administration Fee (Max) | Share Class | Management Fee (Max) |
|-------|-----------------------|-----------------------------------|---------------|----------------------|-------------------------|--------------------------|-----------------------------|----------------|-------------------------|
| A | 4.50% | None | None | None | 1.20% | 20.00% | 0.33% | A2 | 1.30% |
| В | None | $1.00\%^{5}$ | $4.00\%^{1}$ | None | 1.30% | None | 0.33% | | |
| С | None | $1.00\%^{5}$ | $1.00\%^{2}$ | None | 1.30% | None | 0.33% | | |
| E | 4.00% | None | None | None | 1.05% | 20.00% | 0.33% | E2 | 1.20% |
| F | None | None | None | None | 1.70% | 20.00% | 0.33% | F2 | 1.85% |
| G | 3.00% | 0.20% | None | None | 1.20% | 20.00% | 0.33% | G2 | 1.35% |
| I | None | None | None | None | 0.40% | 20.00% | 0.20% | 12 | 0.50% |
| J | None | None | None | None | 0.40% | 20.00% | 0.14% | J2 | 0.50% |
| M | None | None | None | None | 0.50% | 20.00% | 0.20% | M2 | 0.55% |
| P | None | None | None | None | 0.60% | 20.00% | 0.33% | P2 | 0.70% |
| R | None | None | None | None | 0.50% | 20.00% | 0.33% | R2 | 0.60% |
| T | None | $1.00\%^{5}$ | $2.00\%^{3}$ | None | 1.30% | None | 0.33% | | · |
| U | None | 1.00%5 | 3.00%4 | None | 1.30% | None | 0.33% | | |

Share Classes A2, E2, F2, G2, 12, J2, M2, P2 and R2 Share Classes carry no performance fee and all charges other than management and performance fees remain as shown for the corresponding A, E, F, G, I, J, M, P and R Share Class. ¹Decreases yearly, reaching zero 4 years after investment. ²Zero after 1 year of investment. ³Decreases yearly, reaching zero 2 years after investment. ⁴Decreases yearly, reaching zero 3 years after investment. ⁵Applies until automatic switching (see page 280)

Performance fee

Performance fee benchmark JP Morgan EMBI Global Diversified Hedged Euro Index.

Performance fee mechanism: ESMA compliant Performance Fee Mechanism. The Anniversary Date is 30 June. The very first performance observation period will start on 1 July 2022 and may not end before 30 June 2023.

Emerging Markets Local Currency Bond

Objective and Investment Policy

Objective

Seeks to increase the value of your investment (through income and capital growth), and outperform the benchmark, over the recommended holding period, while achieving an ESG score greater than that of its investment universe.

Benchmark

JP Morgan GBI-EM Global Diversified Index. Used for determining financial outperformance and for risk monitoring.

Portfolio holdings

The sub-fund is actively managed. It mainly invests in corporate and government bonds denominated in emerging market currencies. These investments may be below investment grade.

Specifically, the sub-fund invests at least 51% of net assets in the above asset classes. These investments may include the following up to the stated percentages of net assets:

- perpetual bonds: 50%
- Chinese bonds (via CIBM or Bond Connect): 20%

For the remaining portion of net assets, the sub-fund may invest in other types of bonds, such as those that are not denominated in a local currency, money market instruments and the following up to the stated percentages of net assets:

- bonds with attached warrants: 25%
- convertible bonds: 25%
- asset- and mortgage-backed securities (ABSs/MBSs): 10%
- commodity-linked instruments: 10%
- contingent convertible bonds (Cocos): 10%
- UCITS/UCIs: 10%
- equities and equity-linked instruments: 5%

The sub-fund may invest in below investment grade bonds and subordinated bonds up to 100% and 30% of net assets, respectively. Distressed securities may represent up to 10% of net assets.

The sub-fund may or may not hedge currency risk at the portfolio level, at the discretion of the investment manager.

Derivatives and techniques

The sub-fund uses derivatives to reduce various risks (hedging), manage the portfolio more efficiently, and gain exposure (long or short) to various assets, markets or other investment opportunities such as credit, interest rates and foreign exchange.

The sub-fund intends to use total return swaps and securities financing transactions (see "More about Derivatives and Techniques" section).

Base currency EUR.

Management Process

Strategy

In actively managing the sub-fund, the investment manager uses analysis of markets and individual issuers to identify those bonds that appear to offer the best risk-adjusted returns (top-down and bottom-up approach) and may benefit from increases in the value of local currencies

The Sub-Fund is mainly exposed to the issuers of the Benchmark, however, the management of the Sub-Fund is discretionary, and will invest in issuers not included in the Benchmark. The Sub-Fund monitors risk exposure in relation to the Benchmark however the extent of deviation from the Benchmark is expected to be material.

Sustainability approach

In seeking to outperform the benchmark for environmental, social or governance (ESG) characteristics, the investment manager integrates sustainability risks and opportunities in the investment process. This includes favouring issuers with comparatively higher ESG scores and limiting or prohibiting exposure to issuers with certain controversial behaviors or products.

The sub-fund promotes ESG characteristics pursuant to Article 8 of the Disclosure Regulation.

For more information, see the "Sustainable Investing–Taxonomy Regulation" section and the sub-fund's ESG/sustainability annex.

Investment Manager Amundi (UK) Limited

Main Risks

See "Risk Descriptions" for more information.

- Commodity-related investments
- Contingent convertible bonds (Cocos)
- Counterparty
- Country risk -- China
- Credit
- Currency
- Default
- Derivatives
- Distressed Securities
- Emerging markets
- Hedging
- High yield
- Interest rate

- Investment Fund
- Leverage
- Liquidity
- Management
- Market
- MBS/ABS
- Operational
- Prepayment and extension
- Sustainable Investment
- Use of techniques and instruments

Risk management method Relative VaR.

Risk reference portfolio JP Morgan GBI-EM Global Diversified Index.

Expected gross leverage 250%.

See "Investing in the Sub-Funds" for more information.

Recommended for retail investors

- With a basic knowledge of investing in funds and no or limited experience of investing in the Sub-Fund or similar funds.
- Who understand the risk of losing some or all of the capital invested
- Seeking to increase the value of their investment and provide income over the recommended holding period.

Recommended holding period 4 years.

Timing of transactions Requests received and accepted by 14:00 CET on a Business Day will ordinarily be processed at the NAV for that Valuation Day (D). Settlement occurs not later than D+3

Switching in/out Permitted (Group A).

Main Share Classes and Fees

| Class | Entry charge (Max) | Annual Distribution Fee | CDSC (Max) | Exit charge (Max) | Management Fee (Max) | Performance Fee (Max) | Administration Fee (Max) | Share Class | Management Fee (Max) |
|-------|-----------------------|-------------------------------|---------------|----------------------|-------------------------|--------------------------|-----------------------------|----------------|-------------------------|
| A | 4.50% | None | None | None | 1.35% | 20.00% | 0.33% | A2 | 1.45% |
| В | None | 1.00%5 | $4.00\%^{1}$ | None | 1.20% | None | 0.33% | | |
| С | None | 1.00%5 | $1.00\%^{2}$ | None | 1.20% | None | 0.33% | | |
| Е | 4.00% | None | None | None | 1.15% | 20.00% | 0.33% | E2 | 1.30% |
| F | None | None | None | None | 1.80% | 20.00% | 0.33% | F2 | 1.95% |
| G | 3.00% | 0.20% | None | None | 1.30% | 20.00% | 0.33% | G2 | 1.45% |
| I | None | None | None | None | 0.45% | 20.00% | 0.20% | I2 | 0.50% |
| J | None | None | None | None | 0.45% | 20.00% | 0.14% | J2 | 0.50% |
| M | None | None | None | None | 0.55% | 20.00% | 0.20% | M2 | 0.60% |
| P | None | None | None | None | 0.60% | 20.00% | 0.33% | P2 | 0.70% |
| R | None | None | None | None | 0.50% | 20.00% | 0.33% | R2 | 0.60% |
| T | None | $1.00\%^{5}$ | $2.00\%^{3}$ | None | 1.20% | None | 0.33% | | |
| U | None | $1.00\%^{5}$ | $3.00\%^{4}$ | None | 1.20% | None | 0.33% | | |

Share Classes A2, E2, F2, G2, I2, J2, M2, P2 and R2 Share Classes carry no performance fee and all charges other than management and performance fees remain as shown for the corresponding A, E, F, G, I, J, M, P and R Share Class.

¹Decreases yearly, reaching zero 4 years after investment. ²Zero after 1 year of investment. ³Decreases yearly, reaching zero 2 years after investment. ⁴Decreases yearly, reaching zero 3 years after investment. ⁵Applies until automatic switching (see page 280)

Performance fee

Performance fee benchmark JP Morgan GBI-EM Global Diversified Index.

Performance fee mechanism: ESMA compliant Performance Fee Mechanism. The Anniversary Date is 30 June. Exceptionally, the very first performance observation period will start on 1 February 2022 and may not end before 30 June 2023.

Emerging Markets Short Term Bond

Objective and Investment Policy

Objective

Seeks to increase the value of your investment (through income and capital growth) over the recommended holding period, while achieving an ESG score greater than that of its investment universe.

Benchmark

None.

Portfolio holdings

The sub-fund is actively managed. It mainly invests in emerging market corporate and government bonds and money market instruments. These investments are denominated in any OECD currency and may be below investment grade. Typically, the subfund's average interest rate duration is no more than 3 years.

Specifically, the sub-fund invests at least 51% of net assets in the above asset classes from issuers that are headuartered, or do most of their business, in emerging markets. These investments may include perpetual bonds up to 50% of net assets.

For the remaining portion of net assets, the sub-fund may invest in other types of bonds and money market instruments, such as developed market bonds and money market instruments, and the following up to the stated percentages of net assets:

- bonds with attached warrants: 25%
- convertible bonds: 25%
- asset- and mortgage-backed securities (ABSs/MBSs): 10%
- contingent convertible bonds (CoCos): 10%
- UCITS/UCIs: 10%
- equities and equity-linked instruments: 5%

The sub-fund may invest in below investment grade bonds and subordinated bonds up to 100% and 30% of net assets, respectively. Distressed securities may represent up to 10% of net assets.

The sub-fund may or may not hedge currency risk at the portfolio level, at the discretion of the investment manager, so long as exposure to emerging market currencies is no higher than 25% of net assets.

Derivatives and techniques

The sub-fund uses derivatives to reduce various risks (hedging), manage the portfolio more efficiently, and gain exposure (long or short) to various assets, markets or other investment opportunities such as credit, interest rates and foreign exchange.

The sub-fund inteds to use total return swaps and securities financing transactions (see "More about Derivatives and Techniques" section).

Base currency USD.

Management Process

Strategy

In actively managing the sub-fund, the investment manager uses market analysis and analysis of individual issuers to identify those bonds that appear to offer the best risk-adjusted returns (top-down and bottom-up approach).

Sustainability approach

In seeking to outperform the investment universe for environmental, social or governance (ESG) characteristics, the investment manager integrates sustainability risks and opportunities in the investment process. This includes favouring issuers with comparatively higher ESG scores and limiting or prohibiting exposure to issuers with certain controversial behaviors or products.

The sub-fund promotes ESG characteristics pursuant to Article 8 of the Disclosure Regulation.

For more information, see the "Sustainable Investing–Taxonomy Regulation" section and the sub-fund's ESG/sustainability annex.

Investment Manager Amundi (UK) Limited

Main Risks

See "Risk Descriptions" for more information.

- Concentration
- Contingent convertible bonds (Cocos)
- Counterparty
- Credit
- Currency
- DefaultDerivatives
- Distressed Securities
- Emerging markets
- Hedging
- Interest rate

- Investment Fund
- High yield
- Leverage
- Liquidity
- Management
- Market
- MBS/ABS
- Operational
- Prepayment and extension
- Sustainable Investment
- Use of techniques and instruments

Risk management method Absolute VaR

Expected gross leverage 200%.

See "Investing in the Sub-Funds" for more information.

Recommended for retail investors

- With a basic knowledge of investing in funds and no or limited experience of investing in the Sub-Fund or similar funds.
- Who understand the risk of losing some or all of the capital invested.
- Seeking to increase the value of their investment and provide income over the recommended holding period.

Recommended holding period 4 years.

Timing of transactions Requests received and accepted by 14:00 CET on a Business Day will ordinarily be processed at the NAV for that Valuation Day (D). Settlement occurs not later than D+3

Switching in/out Permitted (Group A).

Main Share Classes and Fees

| Class | Entry charge (Max) | Annual Distribution Fee | CDSC (Max) | Exit charge (Max) | Management Fee(Max) | Performance Fee (Max) | Administration Fee (Max) |
|-------|-----------------------|-------------------------------|---------------|-------------------------|------------------------|--------------------------|-----------------------------|
| A2 | 4,50% | None | None | None | 1.10% | None | 0.33% |
| В | None | 1.00%5 | 4.00%1 | None | 1.10% | None | 0.33% |
| С | None | 1.00%5 | $1.00\%^{2}$ | None | 1.10% | None | 0.33% |
| E2 | 4,00% | None | None | None | 1.10% | None | 0.33% |
| F2 | None | None | None | None | 1.75% | None | 0.33% |
| G2 | 3,00% | 0.20% | None | None | 1.10% | None | 0.33% |
| 12 | None | None | None | None | 0.50% | None | 0.20% |
| J2 | None | None | None | None | 0.50% | None | 0.14% |
| M2 | None | None | None | None | 0.50% | None | 0.20% |
| P2 | None | None | None | None | 0.70% | None | 0.33% |
| R2 | None | None | None | None | 0.60% | None | 0.33% |
| Т | None | 1.00%5 | $2.00\%^{3}$ | None | 1.10% | None | 0.33% |
| U | None | 1.00%5 | $3.00\%^{4}$ | None | 1.10% | None | 0.33% |

¹Decreases yearly, reaching zero 4 years after investment. ²Zero after 1 year of investment. ³Decreases yearly, reaching zero 2 years after investment.

⁴Decreases yearly, reaching zero 3 years after investment. ⁵Applies until automatic switching (see page 280)

Asia Multi-Asset Target Income

Objective and Investment Policy

Objective

Seeks to increase the value of your investment (mainly through income) over the recommended holding period.

Benchmark

None

Portfolio holdings

The sub-fund invests extensively in Asia in a range of asset classes, such as equities, corporate and government bonds. These investments may be made in emerging markets and bond investments may be below investment grade.

Specifically, the sub-fund invests in the above asset classes, with at least 70% of net assets in companies or from issuers that are located, or do most of their business, in Asia. Investments will include equites and bonds each within ranges from 25% to 75% and an expected average exposure of 50% over the recommended holding period. The oscillations within the abvomentioned ranges depend on economic and financial ciclycality considerations, where the equity component dominates during the most risk-friendly phase of the economic and financial cyle, whilst, conversely, the bond component is growing in scale when the economic and financial cycle suggests a more defensive stance. These investments may include the following up to the stated percentages of net assets:

- equity-linked instruments : 20%, including P-notes: 10%

- below investment grade bonds: 25%

- Chinese securities, including via CIBM, Bond Connect or Stock Connect 25%

- subordinated bonds: 25%

- perpetual bonds: 25%

- real estate: 20%

- commodities: 10% - UCITS/UCIs: 10%

- convertible bonds: 5%

- contingent convertible bonds (CoCos): 5%

The sub-fund may hold up to 20% of net assets in money market instruments and deposits for treasury management and for purpose of coping with unusual market conditions.

Non-USD investments may or may not be hedged to the USD at the discretion of the investment manager.

Derivatives and techniques

The sub-fund uses derivatives to reduce various risks (hedging) and costs, and to gain long or short exposure to various assets, markets or other investment opportunities.

The sub-fund intends to use total return swaps and securities financing transactions (see "More about Derivatives and Techniques" section).

Base currency USD.

Management Process

Strategy:

In actively managing the sub-fund, the investment manager uses a combination of four strategies on (i) macro economy which identifies potential income-generating asset allocation trades which best represents the investment manager's view of the world in a base case scenario,, (ii) macro hedging that aims to manage down-side risks arising from alternative scenarios, (iii) satellite strategies that focus on specific and relative value trade ideas and (iv) selection strategies that identify best single security per asset class and specialism, as well as option writing strategies that are used to enhance the income. The process aims to identify the best and highly diversified investments, while implementing a proprietary risk budgeting framework to manage volatility and target a strong risk adjusted performance.

Sustainability approach:

In seeking to achieve an ESG score greater than its investment universe, the investment manager considers sustainability risks and opportunities integral to the investment process. It favors companies with higher ESG characteristics and excludes issuers based on their controversial behavior or products.

SFDR product category: Article 8.

For more information, see "Sustainable Investing-Taxonomy Regulation" section and the sub-fund's ESG/sustainability annex.

Investment Manager Amundi Hong Kong Ltd

Sub-Investment Manager Partially delegated to Amundi Deutschland GmbH

Main Risks

See "Risk Descriptions" for more information.

- Collateral management
- Concentration
- Contingent convertible bonds (Cocos)
- Counterparty
- Country risk China
- Country risk MENA countries
- Credit
- Currency
- Default
- Derivatives
- Emerging markets
- Equity
- Hedging
- High yield
- Interest rate

- Liquidity
- Management
- Market
- Operational
- Perpetual bonds
- Prepayment and extension
- Small and mid-cap stockSustainable Investment
- Use of techniques and
- instrumentsVolatility

Risk management method Commitment

See "Investing in the Sub-Funds" for more information.

Recommended for retail investors

- With a basic knowledge of investing in funds and no or limited experience of investing in the Sub-Fund or similar funds.
- Who understand the risk of losing some or all of the capital invested.
- Seeking to increase the value of their investment and provide income over the recommended holding period.

Recommended holding period 4 years.

Timing of transactions Requests received and accepted by 14:00 CET on a Business Day will ordinarily be processed at the NAV for following Valuation Day (D+1). Settlement occurs not later than D+3

Switching in/out Permitted (Group A).

Main Share Classes and Fees

| Class | Entry charge (Max) | Annual Distribution Fee | CDSC (Max) | Exit charge (Max) | Management Fee(Max) | Performance Fee (Max) | Administration Fee (Max) |
|-------|-----------------------|-------------------------------|---------------|-------------------------|------------------------|--------------------------|-----------------------------|
| A2 | 4,50% | None | None | None | 1.35% | None | 0.33% |
| В | None | 1.00%5 | $4.00\%^{1}$ | None | 1.35% | None | 0.33% |
| С | None | 1.00%5 | $1.00\%^{2}$ | None | 1.35% | None | 0.33% |
| E2 | 4,00% | None | None | None | 1.45% | None | 0.33% |
| F2 | None | None | None | None | 2.00% | None | 0.33% |
| G2 | 3,00% | 0.35% | None | None | 1.45% | None | 0.33% |
| 12 | None | None | None | None | 0.70% | None | 0.20% |
| J2 | None | None | None | None | 0.70% | None | 0.14% |
| M2 | None | None | None | None | 0.70% | None | 0.20% |
| P2 | None | None | None | None | 0.90% | None | 0.33% |
| R2 | None | None | None | None | 0.80% | None | 0.33% |
| Т | None | 1.00%5 | $2.00\%^{3}$ | None | 1.35% | None | 0.33% |
| U | None | 1.00%5 | $3.00\%^{4}$ | None | 1.35% | None | 0.33% |

Decreases yearly, reaching zero 4 years after investment. Zero after 1 year of investment. Decreases yearly, reaching zero 2 years after investment. Decreases yearly, reaching zero 3 years after investment. ⁵Applies until automatic switching (see page 280)

Euro Multi-Asset Target Income

Objective and Investment Policy

Objective

Seeks to increase the value of your investment (mainly through income) over the recommended holding period, while achieving an ESG score greater than that of its investment universe.

Benchmark

None.

Portfolio holdings

The sub-fund is actively managed. It invests in a range of asset classes, such as equities, corporate and government bonds, and money market instruments. The sub-fund may invest anywhere in the world, including emerging markets. These investments are mainly denominated in EUR and bond investments may be below investment grade.

Specifically, the sub-fund invests at least 60% of net assets in EUR-denominated assets and may invest in the following up to the stated percentages of net assets:

- equities: 50%, including equities of non-European companies up to 30%

- convertible bonds: 30%

- commodity-linked instruments : 10%

- equity-linked instruments: 10%

- perpetual bonds: 10%

- real estate investment trusts (REITs): 10%

- UCITS/UCIs: 10%

- special purpose acquisition company (SPACs): 2%

The sub-fund may invest in emerging markets and in below investment grade bonds, each up to 50% of net assets. Subordinated bonds may represent up to 20% of net assets.

The sub-fund may or may not hedge currency risk at the portfolio level, at the discretion of the investment manager.

Derivatives and techniques

The sub-fund uses derivatives to reduce various risks (hedging), manage the portfolio more efficiently, and gain exposure (long or short) to various assets, markets and other investment opportunities such as credit, equities, interest rates and foreign exchange.

The sub-fund intends to use total return swaps (see "More about Derivatives and Techniques" section).

Base currency EUR.

Management Process

Strategy

In actively managing the sub-fund, the investment manager uses macroeconomic and market analysis to flexibly allocate investments across asset classes and geographies. It then uses issuer analysis to identify investments that appear to offer the best risk-adjusted returns (top-down and bottom-up approach).

Sustainability approach

In seeking to outperform the investment universe for environmental, social or governance (ESG) characteristics, the investment manager integrates sustainability risks and opportunities in the investment process. This includes favouring issuers with comparatively higher ESG scores and limiting or prohibiting issuers with certain controversial behaviors or products.

The sub-fund promotes ESG characteristics pursuant to Article 8 of the Disclosure Regulation

For more information, see the "Sustainable Investing–Taxonomy Regulation" section and the sub-fund's ESG/sustainability annex.

Investment Manager Amundi Deutschland GmbH

Main Risks

See "Risk Descriptions" for more information.

- Commodity-related investments
- Counterparty
- Credit
- Currency
- Default
- Derivatives
- Emerging Markets
- Equity
- Hedging
- High yield

- Interest rate
- Investment fund
- Leverage
- Liquidity
- Management
- Market
- Operational
- Prepayment and extension
- Sustainable Investment

Risk management method Absolute VaR.

Expected gross leverage 500%.

See "Investing in the Sub-Funds" for more information.

Recommended for retail investors

- With a basic knowledge of investing in funds and no or limited experience of investing in the Sub-Fund or similar funds.
- Who understand the risk of losing some or all of the capital invested.
- Seeking to increase the value of their investment and provide income over the recommended holding period.

Recommended holding period 4 years.

Timing of transactions Requests received and accepted by 14:00 CET on a Business Day will ordinarily be processed at the NAV for that Valuation Day (D). Settlement occurs not later than D+3

Switching in/out Permitted (Group A).

Main Share Classes and Fees

| Class | Entry charge (Max) | Annual Distribution Fee | CDSC (Max) | Exit charge (Max) | Management Fee(Max) | Performance Fee (Max) | Administration Fee (Max) |
|-----------|-----------------------|-------------------------------|---------------|-------------------------|------------------------|--------------------------|-----------------------------|
| A2 | 4,50% | None | None | None | 1.50% | None | 0.23% |
| В | None | 1.00%5 | $4.00\%^{1}$ | None | 1.50% | None | 0.23% |
| С | None | 1.00%5 | $1.00\%^{2}$ | None | 1.50% | None | 0.23% |
| E2 | 4,00% | None | None | None | 1.50% | None | 0.23% |
| F2 | None | None | None | None | 2.25% | None | 0.23% |
| G2 | 3,00% | 0.30% | None | None | 1.40% | None | 0.23% |
| <u>l2</u> | None | None | None | None | 0.60% | None | 0.15% |
| J2 | None | None | None | None | 0.60% | None | 0.10% |
| M2 | None | None | None | None | 0.70% | None | 0.15% |
| P2 | None | None | None | None | 0.95% | None | 0.23% |
| R2 | None | None | None | None | 0.85% | None | 0.23% |
| T | None | $1.00\%^{5}$ | $2.00\%^{3}$ | None | 1.50% | None | 0.23% |
| U | None | $1.00\%^{5}$ | $3.00\%^{4}$ | None | 1.50% | None | 0.23% |

Decreases yearly, reaching zero 4 years after investment. Zero after 1 year of investment. Decreases yearly, reaching zero 2 years after investment. Decreases yearly, reaching zero 3 years after investment. Sapplies until automatic switching (see page 280)

Global Multi-Asset

Objective and Investment Policy

Objective

Seeks to increase the value of your investment (mainly through capital growth) over the recommended holding period, while achieving an ESG score greater than that of its investment universe.

Benchmark

50% MSCI World All Countries Index and 50% Bloomberg Global Aggregate Index EUR Hedged¹¹. Used for performance comparison.

Portfolio holdings

The sub-fund is actively managed. It invests in a range of asset classes, such as equities, corporate and government bonds, convertible bonds, money market instruments and deposits (with a maximum term of 12 months). The sub-fund may invest anywhere in the world, including emerging markets. Some of these investments may be below investment grade.

Specifically, the sub-fund invests in the above and following asset classes up to the stated percentages of net assets:

- Chinese securities (via Stock Connect, QFI license, CIBM or Bond Connect): 20%

- perpetual bonds: 20%

- commodity-linked instruments: 15%

- equity-linked instruments: 10%

- contingent convertible bonds (CoCos): 10%

- real estate investment trusts (REITs): 10%

- UCITS/UCIs: 10%

- asset- and mortgage-backed securities (ABSs/MBSs): 5%

- special purpose acquisition companies (SPACs): 2%

The sub-fund may invest in emerging markets and below investment grade instruments, each up to 30% of net assets. Subordinated bonds may represent up to 40% of net assets.

The sub-fund may or may not hedge currency risk at portfolio level, at the discretion of the investment manager.

Derivatives and techniques

The sub-fund uses derivatives to reduce various risks (hedging), manage the portfolio more efficiently, and gain exposure (long or short) to various assets, markets or other investment opportunities such as credit, equities, interest rates, foreign exchange and inflation.

The sub-fund intends to use securities financing transactions (see "More about Derivatives and Techniques" section).

Base currency EUR.

Management Process

Strategy

In actively managing the sub-fund, the investment manager uses macroeconomic and market analysis to flexibly allocate investments across asset classes and geographies. It then uses issuer analysis to identify investments that appear to offer the best risk-adjusted returns or superior long-term growth prospects (top-down and bottom-up approach).

The investment manager is not constrained by the benchmark for the construction of the portfolio and makes its own investment decisions.

Sustainability approach

In seeking to outperform the investment universe for environmental, social or governance (ESG) characteristics, the investment manager integrates sustainability risks and opportunities in the investment process. This includes favouring issuers with comparatively higher ESG scores and limiting or prohibiting exposure to issuers with certain controversial behaviors or products.

The sub-fund promotes ESG characteristics pursuant to Article 8 of the Disclosure Regulation.

For more information, see the "Sustainable Investing–Taxonomy Regulation" section and the sub-fund's ESG/sustainability annex.

Investment Manager Amundi Ireland Limited

Sub-Investment Manager Partially delegated to Amundi SGR S.p.A.

Main Risks

See "Risk Descriptions" for more information.

- Commodity-related investments
- Contingent convertible bonds (Cocos)
- Counterparty
- Country risk China
- Credit
- Currency
- Default
- Derivatives
- Emerging Markets
- Equity
- Hedging
- High yield
- Interest rate

- Investment fund
- Leverage
- Liquidity
- Management
- Market
- MBS/ABS
- Operational
- Prepayment and extension
- Sustainable Investment
- Use of techniques and instruments

Risk management method AbsoluteVaR.

Expected gross leverage 200%.

¹¹As from 15 March 2024 and replacing the previous benchmark "60% MSCI World Index; 40% JP Morgan GBI Global Index

See "Investing in the Sub-Funds" for more information.

Recommended for retail investors

- With a basic knowledge of investing in funds and no or limited experience of investing in the Sub-Fund or similar funds.
- Who understand the risk of losing some or all of the capital invested
- Seeking to increase the value of their investment and provide income over the recommended holding period.

Recommended holding period 4 years.

Timing of transactions Requests received and accepted by 14:00 CET on a Business Day will ordinarily be processed at the NAV for that Valuation Day (D). Settlement occurs not later than D+3

Switching in/out Permitted (Group A).

Main Share Classes and Fees

| Class | Entry charge (Max) | Annual Distribution Fee | CDSC (Max) | Exit charge (Max) | Management Fee (Max) | Performance Fee (Max) | Administration Fee (Max) | Share Class | Management Fee (Max) |
|-------|-----------------------|-------------------------------|---------------|----------------------|-------------------------|--------------------------|-----------------------------|----------------|-------------------------|
| A | 4.50% | None | None | None | 1.50% | 20.00% | 0.23% | A2 | 1.70% |
| В | None | 1.00%5 | $4.00\%^{1}$ | None | 1.50% | None | 0.23% | | |
| C | None | $1.00\%^{5}$ | $1.00\%^{2}$ | None | 1.50% | None | 0.23% | | |
| Е | 4.00% | None | None | None | 1.25% | 20.00% | 0.23% | E2 | 1.50% |
| F | None | None | None | None | 2.00% | 20.00% | 0.23% | F2 | 2.25% |
| G | 3.00% | 0.30% | None | None | 1.40% | 20.00% | 0.23% | G2 | 1.65% |
| I | None | None | None | None | 0.50% | 20.00% | 0.15% | I2 | 0.60% |
| J | None | None | None | None | 0.50% | 20.00% | 0.10% | J2 | 0.60% |
| M | None | None | None | None | 0.65% | 20.00% | 0.15% | M2 | 0.70% |
| P | None | None | None | None | 0.80% | 20.00% | 0.23% | P2 | 0.95% |
| R | None | None | None | None | 0.70% | 20.00% | 0.23% | R2 | 0.85% |
| T | None | 1.00%5 | $2.00\%^{3}$ | None | 1.50% | None | 0.23% | | · |
| U | None | 1.00%5 | $3.00\%^{4}$ | None | 1.50% | None | 0.23% | | |

Share Classes A2, E2, F2, G2, I2, J2, M2, P2 and R2 Share Classes carry no performance fee and all charges other than management and performance fees remain as shown for the corresponding A, E, F, G, I, J, M, P and R Share Class.

Performance fee

Performance fee benchmark 50% MSCI World All Countries Index; 50% Bloomberg Global Aggregate Index (EUR Hedged). (As from 15 March 2024 and replacing the previous benchmark "60% MSCI World Index; 40% JP Morgan GBI Global Index")

Performance fee mechanism: ESMA compliant Performance Fee Mechanism. The Anniversary Date is 30 June. Exceptionally, the very first performance observation period will start on 1 February 2022 and may not end before 30 June 2023.

¹Decreases yearly, reaching zero 4 years after investment. Zero after 1 year of investment. Decreases yearly, reaching zero 2 years after investment.

⁴Decreases yearly, reaching zero 3 years after investment. ⁵Applies until automatic switching (see page 280)

Global Multi-Asset Conservative

Objective and Investment Policy

Objective

Seeks to increase the value of your investment (mainly through capital growth) over the recommended holding period, while achieving an ESG score greater than that of its investment universe.

Benchmark

80% Bloomberg Euro Aggregate Bond Index and 20% MSCI World All Countries Index¹². Used for performance comparison.

Portfolio holdings

The Sub-Fund is actively managed. It mainly invests in government and corporate bonds, and money market instruments. The sub-fund invests anywhere in the wolrd, including emerging markets. These investments may be below investment grade.

Specifically, the sub-fund invests at least 51% of net assets in the above asset classes. These investments may include the following up to the stated percentages of net assets:

- convertible bonds: 30%
- perpetual bonds: 30%
- Chinese bonds (via CIBM or Bond Connect): 25%
- contingent convertible bonds (CoCos): 10%
- asset- and mortgage-backed securities (ABSs/ MBSs): 5%

For the remaining portion of net assets, the sub-fund may invest in the following up to the stated percentages of net assets:

- equities: 30%
- commodity-linked instruments: 10%
- equity-linked instruments: 10%
- UCITS/UCIs: 10%
- real estate investment trusts (REITs): 5%
- special purpose acquisition companies (SPACs): 2%

The sub-fund may invest in emerging markets up to 30% of net assets and in below investment grade bonds up to 50% of net assets. Subordinated bonds may represent up to 60% of net assets.

The sub-fund may or may not hedge currency risk at the portfolio level, at the discretion of the investment manager.

Derivatives and techniques

The sub-fund uses derivatives to reduce various risks (hedging), manage the portfolio more efficiently, and gain exposure (long or short) to various assets, markets or other investment opportunities such as credit, equities, interest rates, foreign exchange and inflation.

The sub-fund intends to use securities financing transactions (see "More about Derivatives and Techniques" section).

Base currency EUR.

Management Process

Strategy

In actively managing the sub-fund, the investment manager uses a combination of macroeconomic and market analysis to flexibly allocate investments across asset classes and geographies. It then uses issuer analysis to identify investments that appear to offer the best risk-adjusted returns or superior long-term growth prospects (top-down and bottomup approach).

The investment manager is not constrained by the benchmark for the construction of the portfolio and makes its own investment decisions.

Sustainability approach

In seeking to outperform the investment universe for environmental, social or governance (ESG) characteristics, the investment manager integrates sustainability risks and opportunities in the investment process. This includes favouring issuers with comparatively higher ESG scores and limiting or prohibiting exposure to issuers with certain controversial behaviors or products.

The sub-fund promotes ESG characteristics pursuant to Article 8 of the Disclosure Regulation.

For more information, see the "Sustainable Investing-Taxonomy Regulation" section and the sub-fund's ESG/sustainability annex.

Investment Manager Amundi SGR S.p.A.

Main Risks

See "Risk Descriptions" for more information.

- Commodity-related investments
- Contingent convertible bonds (Cocos)
- Counterparty
- Country risk China
- Credit
- Currency
- Default
- Derivatives
- Emerging Markets
- Equity
- Hedging
- High yield
- Interest rate

- Investment fund
- Leverage
- Liquidity
- Management
- Market
- MBS/ABS
- Operational
- Prepayment and extension
- Sustainable Investment
- Use of techniques and instruments

Risk management method Absolute VaR.

Expected gross leverage 200%.

¹² As from 15 March 2024 and replacing the previous benchmark "80% Bloomberg Global Aggregate Bond Index, 20% MSCI World

See "Investing in the Sub-Funds" for more information.

Recommended for retail investors

- With a basic knowledge of investing in funds and no or limited experience of investing in the Sub-Fund or similar funds.
- Who understand the risk of losing some or all of the capital invested.
- Seeking to increase the value of their investment and provide income over the recommended holding period.

Recommended holding period 4 years.

Timing of transactions Requests received and accepted by 14:00 CET on a Business Day will ordinarily be processed at the NAV for that Valuation Day (D). Settlement occurs not later than D+3

Switching in/out Permitted (Group A).

Main Share Classes and Fees

| Class | Entry charge (Max) | Annual Distribution Fee | CDSC (Max) | Exit charge (Max) | Management Fee (Max) | Performance Fee (Max) | Administration Fee (Max) | Share Class | Management Fee (Max) |
|-------|-----------------------|-------------------------------|---------------|----------------------|-------------------------|--------------------------|-----------------------------|----------------|-------------------------|
| A | 4.50% | None | None | None | 1.25% | 20.00% | 0.23% | A2 | 1.40% |
| В | None | 1.00%5 | $4.00\%^{1}$ | None | 1.25% | 20.00% | 0.23% | | |
| С | None | 1.00%5 | $1.00\%^{2}$ | None | 1.25% | 20.00% | 0.23% | | |
| Е | 4.00% | None | None | None | 0.95% | 20.00% | 0.23% | E2 | 1.15% |
| F | None | None | None | None | 1.80% | 20.00% | 0.23% | F2 | 2.00% |
| G | 3.00% | 0.30% | None | None | 1.15% | 20.00% | 0.23% | G2 | 1.35% |
| I | None | None | None | None | 0.45% | 20.00% | 0.15% | I2 | 0.55% |
| J | None | None | None | None | 0.45% | 20.00% | 0.10% | J2 | 0.55% |
| M | None | None | None | None | 0.50% | 20.00% | 0.15% | M2 | 0.55% |
| P | None | None | None | None | 0.80% | 20.00% | 0.23% | P2 | 0.90% |
| R | None | None | None | None | 0.70% | 20.00% | 0.23% | R2 | 0.80% |
| T | None | $1.00\%^{5}$ | $2.00\%^{3}$ | None | 1.25% | 20.00% | 0.23% | | |
| U | None | 1.00%5 | 3.00%4 | None | 1.25% | 20.00% | 0.23% | | |

Share Classes A2, E2, F2, G2, I2, J2, M2, P2 and R2 Share Classes carry no performance fee and all charges other than management and performance fees remain as shown for the corresponding A, E, F, G, I, J, M, P and R Share Class.

Performance fe

Performance fee benchmark 80% Bloomberg Euro Aggregate Bond Index; 20% MSCI World All Countries Index. As from 15 March 2024 and replacing the previous benchmark "80% Bloomberg Global Aggregate Bond Index, 20% MSCI World Index"

Performance fee mechanism: ESMA compliant Performance Fee Mechanism. The Anniversary Date is 30 June. Exceptionally, the very first performance observation period will start on 1 February 2022 and may not end before 30 June 2023.

¹Decreases yearly, reaching zero 4 years after investment. ²Zero after 1 year of investment. ³Decreases yearly, reaching zero 2 years after investment.

⁴Decreases yearly, reaching zero 3 years after investment. ⁵Applies until automatic switching (see page 280)

Global Multi-Asset Target Income

Objective and Investment Policy

Objective

Seeks to increase the value of your investment (mainly through income) over the recommended holding period, while achieving an ESG score greater than that of its investment universe.

Benchmark

None.

Portfolio holdings

The sub-fund is actively managed. It invests in a range of asset classes, such as equities, corporate and government bonds, and money market instruments. The sub-fund may invest anywhere in the world, including emerging markets. Bond investments may be below investment grade.

Specifically, the sub-fund invests in the above and the following asset classes up to the stated percentages of net assets:

- convertible bonds: 30%
- commodity-linked instruments: 10%
- equity-linked instruments: 10%
- perpetual bonds: 10%
- real estate investment trusts (REITs): 10%
- UCITS/UCIs: 10%
- special purpose acquisition company (SPACs): 2%

The sub-fund may invest in emerging markets and in below investment grade bonds, each up to 50% of net assets. Subordinated bonds may represent up to 20% of net assets.

The sub-fund may or may not hedge currency risk at the portfolio level, at the discretion of the investment manager.

Derivatives and techniques

The sub-fund uses derivatives to reduce various risks (hedging), manage the portfolio more efficiently, and gain exposure (long or short) to various assets, markets or other investment opportunities such as credit, equities, interest rates, foreign exchange and inflation.

The sub-fund intends to use total return swaps (see "More about Derivatives and Techniques" section).

Base currency USD.

Management Process

Strategy

In actively managing the sub-fund, the investment manager uses macroeconomic and market analysis to flexibly allocate investments across asset classes and geographies. It then uses issuer analysis to identify investments that appear to offer the best risk-adjusted returns (top-down and bottom-up approach).

Sustainability approach

In seeking to outperform the investment universe for environmental, social or governance (ESG) characteristics, the investment manager integrates sustainability risks and opportunities in the investment process. This includes favouring issuers with comparatively higher ESG scores and limiting or prohibiting exposure to issuers with certain controversial behaviors or products.

The sub-fund promotes ESG characteristics pursuant to Article 8 of the Disclosure Regulation.

For more information, see the "Sustainable Investing-Taxonomy Regulation" section and the sub-fund's ESG/sustainability annex.

Investment Manager Amundi Deutschland GmbH

Main Risks

See "Risk Descriptions" for more information.

- Commodity-linked investments
- Counterparty
- Credit
- Currency
- Default
- Derivatives
- Emerging Markets
- Equity
- Hedging
- High yield

- Interest rate
- Investment fund
- Leverage
- Liquidity
- Management
- Market
- Operational
- Prepayment and extension
- Sustainable Investment

Risk management method Absolute VaR

Expected gross leverage 450%.

See "Investing in the Sub-Funds" for more information.

Recommended for retail investors

- With a basic knowledge of investing in funds and no or limited experience of investing in the Sub-Fund or similar funds.
- Who understand the risk of losing some or all of the capital invested.
- Seeking to increase the value of their investment and provide income over the recommended holding period.

Recommended holding period 4 years.

Timing of transactions Requests received and accepted by 14:00 CET on a Business Day will ordinarily be processed at the NAV for that Valuation Day (D). Settlement occurs not later than D+3

Switching in/out Permitted (Group A).

Main Share Classes and Fees

| Class | Entry charge (Max) | Annual Distribution Fee | CDSC (Max) | Exit charge (Max) | Management Fee(Max) | Performance Fee (Max) | Administration Fee (Max) |
|-------|-----------------------|-------------------------------|---------------|-------------------------|------------------------|--------------------------|-----------------------------|
| A2 | 4.50% | None | None | None | 1.50% | None | 0.23% |
| В | None | 1.00%5 | $4.00\%^{1}$ | None | 1.50% | None | 0.23% |
| С | None | 1.00%5 | $1.00\%^{2}$ | None | 1.50% | None | 0.23% |
| E2 | 4.00% | None | None | None | 2.25% | None | 0.23% |
| F2 | None | None | None | None | 1.75% | None | 0.23% |
| G2 | 3.00% | 0.30% | None | None | 1.40% | None | 0.23% |
| 12 | None | None | None | None | 0.60% | None | 0.15% |
| J2 | None | None | None | None | 0.60% | None | 0.10% |
| M2 | None | None | None | None | 0.70% | None | 0.15% |
| P2 | None | None | None | None | 0.95% | None | 0.23% |
| R2 | None | None | None | None | 0.85% | None | 0.23% |
| Т | None | 1.00%5 | 2.00%3 | None | 1.50% | None | 0.23% |
| U | None | 1.00%5 | 3.00%4 | None | 1.50% | None | 0.23% |

¹Decreases yearly, reaching zero 4 years after investment. ²Zero after 1 year of investment. ³Decreases yearly, reaching zero 2 years after investment. ⁴Decreases yearly, reaching zero 3 years after investment. ⁵Applies until automatic switching (see page 280)

For a complete list of share classes available, go to www.amundi.lu/amundi-funds

Net Zero Ambition Multi-Asset

Objective and Investment Policy

Objective

To achieve a combination of income and capital growth (total return), while aiming to contribute reducing the carbon footprint of the portfolio.

Investments

The Sub-Fund is a financial product that promotes ESG characteristics pursuant to Article 8 of the Disclosure Regulation.

The Sub-Fund invests in all types of asset classes of issuers from anywhere in the world, including emerging markets and which are aligned with the funds investment objective of having a reduced carbon footprint.

Specifically, the Sub-Fund invests at least 67% of assets in equities, bonds and convertible bonds around the world including in emerging markets

While complying with the above policies, the Sub-Fund may also invest up to these percentages of net assets in:

- money market instruments and deposits: 33%

- asset-backed securities (ABS): 10%

- UCITS/UCIs: 10%

The Sub-Fund's exposure to commodities and real estates is limited each to 10% of net assets.

The Sub-Fund's exposure to contingent convertible bonds is limited to 10% of net assets

The portfolio is constructed in such a way to have a carbon intensity which is aligned with the composite index 50% MSCI ACWI Climate Change Index + 15% MSCI USD IG Climate Change Corporate Bond Index + 25% MSCI EUR IG Climate Change Corporate Bond Index + 5% MSCI USD HY Climate Change Corporate Bond Index + 5% MSCI EUR HY Climate Change Corporate Bond¹³ (the "Composite Index").

The overall modified duration of the portfolio ranges from -2 to +10. There are no ratings, sectors or market capitalization constraints on fixed income investments.

Benchmark

The Sub-Fund is actively managed and seeks to outperform (after applicable fees) the Euro Short Term Rate Index (ESTER) (the "Benchmark") by 5% over the recommended holding period, while offering controlled risk exposure. The Sub-Fund uses the Benchmark a posteriori as an indicator for assessing the Sub-Fund's performance and, as regards the performance fee, as a benchmark used by relevant share classes, for calculating the performance fees. There are no constraints relative to any such Benchmark restraining portfolio construction.

The Composite Index is comprised of broad market indices, which assesses and includes its constituents according to environment characteristics and therefore is aligned with the environmental characteristics (i.e. reduced carbon footprint) promoted by the Sub-Fund

Derivatives

The Sub-Fund makes use of derivatives to reduce various risks, for efficient portfolio management and as a way to gain exposure (long or short) to various assets, markets or other investment opportunities (including derivatives which focus on credit, equities, interest rates and foreign exchange).

Base currency EUR.

Management Process

The Sub-Fund's investment team analyses macroeconomic trends, asset valuations and risk factors attractiveness to identify investment strategies that appear likely to offer the best risk-adjusted returns as well as their ESG, in particular carbon intensity characteristics.

The investment team then constructs a highly diversified portfolio, which can be flexibly adapted to market movements with a view to operating sustainable performance. This may involve taking both strategic and tactical positions as well as arbitrage on any equity, interest rate and currency markets.

The investment objective is attained by aligning the carbon footprint reduction objectives of the fund with the composite index 50% MSCI ACWI Climate Change Index + 15% MSCI USD IG Climate Change Corporate Bond Index + 25% MSCI EUR IG Climate Change Corporate Bond Index + 5% MSCI USD HY Climate Change Corporate Bond Index + 5% MSCI EUR HY Climate Change Corporate Bond Index. (the "Index"). The portfolio carbon footprint intensity is calculated as an asset weighted portfolio average and compared to the asset weighted carbon footprint intensity of the Index As a result, securities with relatively low environmental footprints have a higher probability of being selected in the portfolio compared to securities with relatively high environmental footprints. In addition, the fund excludes companies on the basis of controversial behavior and (or) controversial products in accordance with the Responsible Investment Policy.

Further, the Sub-Fund seeks to achieve an ESG score of its portfolio greater than that of its investment universe.

When analysing ESG score against the universe, the Sub-Fund is compared with the ESG score of its investment universe after 20% of the lowest ESG rated securities have been excluded from the investment universe. For the purpose of this measurement, the investment universe being defined as 50% MSCI ACWI Index + 15% MSCI USD IG Corporate Bond Index + 25% MSCI EUR IG Corporate Bond Index + 5% MSCI EUR HY Corporate Bond Index.

For more information, see the "Sustainable Investing-Taxonomy Regulation" section and the sub-fund's ESG/sustainability annex

Investment Manager Amundi Asset Management.

Sub-Investment Manager Partially delegated to Amundi UK Ltd.

Techniques and instruments

Please refer to the section More about Derivatives and Techniques for information regarding the maximum and expected proportions of the Sub-Fund's assets that may be subject to securities financing transactions and total return swaps.

¹³ The carbon intensity of the portfolio & benchmark are calculated using data provided by one or more external data providers.

Main Risk

See "Risk Descriptions" for more information. The Sub-Fund may involve above-average volatility and risk of loss.

- Contingent convertible bonds (Cocos)
- Counterparty
- Credit
- Currency
- Default
- Derivatives
- Emerging markets

- Leverage
- Liquidity
- Management
- Market
- MBS/ABS
- Operational
- · Prepayment and extension
- Real estate

- Equity
- Hedging
- High Yield
- Interest rate
- Investment fund
- Sustainable Investment
- Volatility
- Use of techniques and instruments

Small and mid-cap stock

Risk management method Absolute VaR.

Expected gross leverage 300%.

For further information on leverage please see the section Management and Monitoring of Global Risk Exposure

Planning Your Investment

See "Investing in the Sub-Funds" for more information.

Recommended for retail investors

- With a basic knowledge of investing in funds and no or limited experience of investing in the Sub-Fund or similar funds.
- Who understand the risk of losing some or all of the capital invested.
- Seeking to increase the value of their investment over the recommended holding period.

Recommended holding period 5 years.

Timing of transactions Requests received and accepted by 14:00 CET on a Business Day will ordinarily be processed at the NAV for that Valuation Day (D). Settlement occurs not later than D+3

Switching in/out Permitted (Group A).

Main Share Classes and Fees

| Class | Entry charge (Max) | Annual Distribution Fee | CDSC (Max) | Exit charge (Max) | Management Fee (Max) | Performance Fee (Max) | Administration Fee (Max) | Share Class | Management Fee (Max) |
|-------|-----------------------|-------------------------------|---------------|----------------------|-------------------------|--------------------------|-----------------------------|----------------|-------------------------|
| A | 4.50% | None | None | None | 1.30% | 20.00% | 0.23% | A2 | 1.50% |
| В | None | 1.00%5 | $4.00\%^{1}$ | None | 1.50% | None | 0.23% | | |
| С | None | 1.00%5 | $1.00\%^{2}$ | None | 1.50% | None | 0.23% | | |
| Е | 4.00% | None | None | None | 1.25% | 20.00% | 0.23% | E2 | 1.50% |
| F | None | None | None | None | 1.90% | 20.00% | 0.23% | F2 | 2.15% |
| G | 3.00% | 0.30% | None | None | 1.30% | 20.00% | 0.23% | G2 | 1.55% |
| I | None | None | None | None | 0.50% | 20.00% | 0.15% | I2 | 0.60% |
| J | None | None | None | None | 0.50% | 20.00% | 0.10% | J2 | 0.60% |
| M | None | None | None | None | 0.65% | 20.00% | 0.15% | M2 | 0.70% |
| P | None | None | None | None | 0.80% | 20.00% | 0.23% | P2 | 0.95% |
| R | None | None | None | None | 0.70% | 20.00% | 0.23% | R2 | 0.85% |
| T | None | $1.00\%^{5}$ | $2.00\%^{3}$ | None | 1.50% | None | 0.23% | | |
| U | None | 1.00%5 | $3.00\%^{4}$ | None | 1.50% | None | 0.23% | | |

Share Classes A2, E2, F2, G2, I2, J2, M2, P2 and R2 Share Classes carry no performance fee and all charges other than management and performance fees remain as shown for the corresponding A, E, F, G, I, J, M, P and R Share Class .

Decreases yearly, reaching zero 4 years after investment. ²Zero after 1 year of investment. ³Decreases yearly, reaching zero 2 years after investment. ⁴Decreases yearly, reaching zero 3 years after investment. ⁵Applies until automatic switching (see page 280)

Performance fee benchmark Euro Short Term Rate Index (ESTER) + 5%.

Performance fee mechanism: ESMA compliant Performance Fee Mechanism. The Anniversary Date is 30 June. The very first performance observation period will start on 1 July 2022 and may not end before 30 June 2023.

Multi-Asset Real Return

Objective and Investment Policy

Objective

To achieve real returns through a combination of capital growth and income.

Investments

The Sub-Fund is a financial product that promotes ESG characteristics pursuant to Article 8 of the Disclosure Regulation.

The Sub-Fund invests mainly in investment-grade debt instruments (bonds and money market instruments), equities and currency products of issuers around the world, including emerging markets.

Specifically, the Sub-Fund may invests up to 100% of net assets in government bonds and money market instruments. It may invest up to 50% of net assets in investment grade corporate bonds, up to 20% of net assets in below-investment-grade corporate bonds and its exposure to equities may range from -10% to +30% of the net assets.

The Sub-Fund may invest up to 20% of net assets in ABSs and MBSs. There are no sectors, market capitalization or currency constraints on these investments. The Sub-Fund may invest up to 2% of its net assets in SPACs.

While complying with the above policies, the Sub-Fund may also invest in deposits, seek exposure to commodities up to 30% of its assets, invest up to 20% of its assets in convertible bonds, up to 10% of its assets in contingent convertible bonds and up to 10% of its assets in UCITS/UCIs.

Benchmark

The Sub-Fund is actively managed and seeks to outperform (after applicable fees) euro inflation, using Euro HICP ex Tobacco (the "Benchmark") as the indicative inflation reference over the recommended holding period. The Sub-Fund uses the Benchmark a posteriori as an indicator for assessing the Sub-Fund's performance. There are no constraints relative to any such Benchmark restraining portfolio construction.

Derivatives

The Sub-Fund makes use of derivatives to reduce various risks, for efficient portfolio management and as a way to gain exposure (long or short) to various assets, markets or other investment opportunities (including derivatives which focus on credit, equities, interest rates and foreign exchange).

Base currency EUR.

Management Process

Depending on inflation regime, the Sub-Fund's investment team actively manages the Sub-Fund in combining global geographic allocation, diversification strategies and a wide range of strategic and tactical positions, including arbitrage among equity, credit, interest rate, volatility and currency markets, in assembling a highly diversified portfolio.

Further, the Sub-Fund seeks to achieve an ESG score of its portfolio greater than that of the Benchmark.

For more information, see the "Sustainable Investing–Taxonomy Regulation" section and the sub-fund's ESG/sustainability annex.

Investment Manager Amundi Asset Management.

Techniques and instruments

Please refer to the section More about Derivatives and Techniques for information regarding the maximum and expected proportions of the Sub-Fund's assets that may be subject to securities financing transactions and total return swaps.

Main Risks

See "Risk Descriptions" for more information. The Sub-Fund may involve above-average volatility and risk of loss.

- Contingent convertible bonds (Cocos)
- Counterparty
- Commodity-Related Investments
- Credit
- Currency
- Default
- Derivatives
- Emerging markets
- Equity
- Hedging
- High Yield
- Interest rate

- Investment fund
- Leverage
- Liquidity
- Management
- Market
- MBS/ABS
- Operational
- Prepayment and extension
- Small and mid-cap stock
- Sustainable Investment
- Volatility
- Use of techniques and instruments

Risk management method Absolute VaR.

Expected gross leverage 300%.

See "Investing in the Sub-Funds" for more information.

Recommended for retail investors

- With a basic knowledge of investing in funds and no or limited experience of investing in the Sub-Fund or similar funds.
- Who understand the risk of losing some or all of the capital invested.
- Seeking to increase the value of their investment over the recommended holding period.

Recommended holding period 3 years.

Timing of transactions Requests received and accepted by 14:00 CET on a Business Day will ordinarily be processed at the NAV for that Valuation Day (D). Settlement occurs not later than D+3

Switching in/out Permitted (Group A).

Main Share Classes and Fees

| Class | Entry charge (Max) | Annual Distribution Fee | CDSC (Max) | Exit charge (Max) | Management Fee (Max) | Performance Fee (Max) | Administration Fee (Max) | Share Class | Management Fee (Max) |
|-------|-----------------------|-------------------------------|---------------|----------------------|-------------------------|--------------------------|-----------------------------|----------------|-------------------------|
| A | 4.50% | None | None | None | 1.00% | 20.00% | 0.23% | A2 | 1.15% |
| В | None | 1.00%5 | $4.00\%^{1}$ | None | 1.15% | None | 0.23% | | |
| С | None | 1.00%5 | $1.00\%^{2}$ | None | 1.15% | None | 0.23% | | |
| Е | 4.00% | None | None | None | 0.95% | 20.00% | 0.23% | E2 | 1.15% |
| F | None | None | None | None | 1.80% | 20.00% | 0.23% | F2 | 2.00% |
| G | 3.00% | 0.30% | None | None | 1.15% | 20.00% | 0.23% | G2 | 1.35% |
| I | None | None | None | None | 0.40% | 20.00% | 0.15% | I2 | 0.50% |
| J | None | None | None | None | 0.40% | 20.00% | 0.10% | J2 | 0.50% |
| M | None | None | None | None | 0.50% | 20.00% | 0.15% | M2 | 0.55% |
| P | None | None | None | None | 0.70% | 20.00% | 0.23% | P2 | 0.80% |
| R | None | None | None | None | 0.60% | 20.00% | 0.23% | R2 | 0.70% |
| T | None | 1.00%5 | $2.00\%^{3}$ | None | 1.15% | None | 0.23% | | |
| U | None | 1.00%5 | $3.00\%^{4}$ | None | 1.15% | None | 0.23% | | |

Share Classes A2, E2, F2, G2, I2, J2, M2, P2 and R2 Share Classes carry no performance fee and all charges other than management and performance fees remain as shown for the corresponding A, E, F, G, I, J, M, P and R Share Class.

Performance fee

Performance fee benchmark Euro Short Term Rate Index (ESTER) + 2.5%.

Performance fee mechanism: ESMA compliant Performance Fee Mechanism. The Anniversary Date is 31 December. The very first performance observation period will start on 1 January 2022 and may not end before 31 December 2022.

¹Decreases yearly, reaching zero 4 years after investment. ²Zero after 1 year of investment. ³Decreases yearly, reaching zero 2 years after investment.

⁴Decreases yearly, reaching zero 3 years after investment. ⁵Applies until automatic switching (see page 280)

Multi-Asset Sustainable Future

Objective and Investment Policy

Objective

Seeks to increase the value of your investment over the recommended holding period, while investing in economic activities that contribute to a Sustainable Future, addressing some of the global challenges in order to achieve sustainable growth.

Investments

The Sub-Fund is a financial product that promotes ESG characteristics pursuant to Article 8 of the Disclosure Regulation.

The Sub-Fund invests mainly in a broad range of securities from around the world and which contribute to a sustainable future, as measured according to the environmental, social and governance challenges indicators. This may include:

- euro denominated investment grade bonds, across the full range of maturities, issued by governments of OECD countries or supranational entities and or corporate entities. At least 10% of the sub-fund's assets are invested in green, social and sustainable bonds, aiming to finance energy transition and social progress and that meet the criteria and guidelines of the Green Bond, Social Bonds and Sustainable Bonds Principles as published by the ICMA:
- inflation linked bonds:
- up to 10% of the sub-fund's assets in contingent convertible bonds;
- up to 40% of the sub-fund's assets in equities.

The contribution of these securities to the sustainable investment objective is measured according to relevant environmental, social and governance challenges indicators as further described below under "Management Process".

Whilst the investment manager aims to invest in ESG Rated securities not all investments of the Sub-Fund will have an ESG rating and in any event such investments will not be more than 10% of the Sub-Fund.

Benchmark

The Sub-Fund is actively managed and uses the MSCI Daily Net Total Return World Euro Index (30%) Bloomberg EuroAgg Total Return Index Value Unhedged EUR Index (70%) Index (the "Benchmark") a posteriori as an indicator for assessing the Sub-Fund's performance and, as regards the performance fee, as a benchmark used by relevant share classes, for calculating the performance fees. There are no constraints relative to any such Benchmark restraining portfolio construction.

Derivatives

The Sub-Fund makes use of derivatives to reduce various risks, for efficient portfolio management and as a way to gain exposure (long or short) to various assets, markets or other investment opportunities (including derivatives which focus on equities).

Base currency EUR.

Management Process

The sustainable investment objective is achieved by investing in companies and issuers, on both global equity and fixed income markets, which contribute to creating a positive long-term environmental or social contribution to a Sustainable Future. The selection of the securities results from a traditional financial analysis coupled with an extra-financial analysis aiming to assess the actual contribution and commitment to a sustainable future.

To achieve its sustainability objective, beyond the application of Amundi Responsible Investment Policy, the Sub-Fund applies supplemental and specific exclusion criteria on companies and public issuers on the basis of controversial activities (including controversial weapons, nuclear weapons and other weapons, tobacco, coal, oil and gas, electricity generation through coal or nuclear or oil or gas, hard liquor, gaming,

genetic engineering, fur and pornography) and controversial behaviour (including child labor, labor and human rights, harmful behavior to the environment, corruption, fraud, death penalty, nuclear power).

The Sub-Fund also excludes any company or issuer exhibiting an ESG rating lower than D, based on Amundi ESG rating scale and its proprietary Best-in-Class approach, aiming to retain only the best half of the initial universe within each sector.

In addition for each issuer, the Sub-Fund uses the following sustainability indicators on the below dimensions considered cumulatively:

- 1. On the environmental dimension: The Fund aims to support the energy and ecological transition by investing in stocks and bonds of companies as well as bonds issued by states and sovereigns entities that are committed to reducing their emissions and promoting the use of renewable energy. As such, the fund only invests in companies that exhibit an Amundi ESG rating of E or above on the energy and ecological transition indicator. Additionally, the fund only invests in states and sovereign entities that effectively implement climate change policies, exhibiting a carbon policy rating of E or above. These scores evaluate the exposure of an issuer to transition risks and its ability to manage such risks. It is built on generic and sector-specific criteria extracted from Amundi's proprietary methodology.
- 2. On the social dimension: The Fund aims to support a socially responsible value chain by committing to invest in stocks and bonds of companies which take into consideration the interests of the company's stakeholders, having a responsible behavior to suppliers or customers and adopting a selection process that considers ESG issues. As such, the fund only invests in companies that exhibit an Amundi ESG rating of E or above on the Socially Responsible Supply Chain criteria. Additionally, the fund only invests in states and sovereign entities implementing social policies related to human rights, social cohesion, human capital and civil rights, that exhibit a social rating of E or above.
- 3. On the governance dimension: The Fund aims to support transparent and fair corporate governance by investing in stocks and bonds of companies that integrate environmental, social and governance factors into their corporate's strategy and their operating procedures of its management bodies while also ensuring that its business is transparent and traceable by publishing an annual sustainable development report and ESG performance. As such, the fund only invests in companies that exhibit an Amundi ESG rating of E or above on the corporate ESG Strategy criteria.
- 4. Finally, based on the UN's Global Compact Principles: The Fund aims to support the respect for human rights by investing in stocks and bonds of companies and states that are committed to complying with the Universal Declaration of Human Rights and subsequently to the International human rights law. As such, the fund only invests in companies and states applying these principles in ruling businesses or nations.

Besides, the fund invests at least 10% of its net assets in green, social and sustainable bonds, aiming to finance energy transition and social progress. Our investment approach relies on ESG criteria and rating identified and monitored by Amundi's ESG analysis team according a proprietary ESG analysis framework. The Sub-Fund's investment universe is represented by the Benchmark reduced by a minimum of 20% due to exclusion of securities with a lower ESG rating. Further, the Sub-Fund seeks to achieve an ESG score of its portfolio greater than that of the Benchmark. The selection of securities through the use of Amundi's ESG rating methodology and, the evaluation of their contribution to environmental or social objectives, aims to avoid adverse impacts of investment decisions on Sustainability Factors associated with the environmental and social nature of the Sub-Fund.

For more information, see the "Sustainable Investing-Taxonomy Regulation" section and the sub-fund's ESG/sustainability annex

Investment Manager Amundi Austria GmbH.

Techniques and instruments

Please refer to the section More about Derivatives and Techniques for

information regarding the maximum and expected proportions of the Sub-Fund's assets that may be subject to securities financing transactions and total return swaps

Main Risks

See "Risk Descriptions" for more information.

- Counterparty
- Contingent convertible bonds
 Interest rate (Cocos)
- Investment fund

- Credit
- Currency
- Default
- Derivatives
- Emerging Markets
- Equity

- Liquidity
- Management
- Market
- Operational
- Prepayment and extension
- Sustainable Investment

Risk management method Commitment

Planning Your Investment

See "Investing in the Sub-Funds" for more information.

Recommended for retail investors

- With a basic knowledge of investing in funds and no or limited experience of investing in the Sub-Fund or similar funds.
- Who understand the risk of losing some or all of the capital
- Seeking to increase the value of their investment over the recommended holding period.

Recommended holding period 4 years.

Timing of transactions Requests received and accepted by 14:00 CET on a Business Day will ordinarily be processed at the NAV for that day (D). Settlement occurs not later than D+3

Switching in/out Permitted (Group A)

Main Share Classes and Fees

| Class | Entry charge (Max) | Annual Distribution Fee | CDSC (Max) | Exit charge (Max) | Management Fee (Max) | Performance Fee (Max) | Administration Fee (Max) | Share Class | Management Fee (Max) |
|-------|--------------------|-------------------------------|---------------|-------------------|-------------------------|--------------------------|-----------------------------|----------------|-------------------------|
| A | 4.50% | None | None | None | 1.20% | 20.00% | 0.23% | A2 | 1.35% |
| В | None | 1.00%5 | $4.00\%^{1}$ | None | 1.35% | None | 0.23% | | |
| С | None | 1.00%5 | $1.00\%^{2}$ | None | 1.35% | None | 0.23% | | |
| Е | 4.00% | None | None | None | 1.00% | 20.00% | 0.23% | E2 | 1.15% |
| F | None | None | None | None | 2.00% | 20.00% | 0.23% | F2 | 2.15% |
| G | 3.00% | 0.25% | None | None | 1.00% | 20.00% | 0.23% | G2 | 1.15% |
| I | None | None | None | None | 0.45% | 20.00% | 0.15% | I2 | 0.55% |
| J | None | None | None | None | 0.45% | 20.00% | 0.10% | J2 | 0.55% |
| M | None | None | None | None | 0.50% | 20.00% | 0.15% | M2 | 0.55% |
| P | None | None | None | None | 0.75% | 20.00% | 0.23% | P2 | 0.85% |
| R | None | None | None | None | 0.65% | 20.00% | 0.23% | R2 | 0.75% |
| T | None | 1.00%5 | $2.00\%^{3}$ | None | 1.35% | None | 0.23% | | |
| U | None | 1.00%5 | 3.00%4 | None | 1.35% | None | 0.23% | | |

Share Classes A2, E2, F2, G2, I2, J2, M2, P2 and R2 Share Classes carry no performance fee and all charges other than management and performance fees remain as shown for the corresponding A, E, F, G, I, J, M, P and R Share Class.

Performance fee

Performance fee benchmark: MSCI Daily Net Total Return World Euro Index (30%) Bloomberg Euro Agg Total Return Index Value Unhedged EUR Index

Performance fee mechanism: ESMA compliant Performance Fee Mechanism. The Anniversary Date is 30 June. Exceptionally, the very first performance observation period will start on 1 February 2022 and may not end before 30 June 2023. For a complete list of share classes available, go to www.amundi.lu/amundi-funds.

Decreases yearly, reaching zero 4 years after investment. ²Zero after 1 year of investment. ³Decreases yearly, reaching zero 2 years after investment.

⁴Decreases yearly, reaching zero 3 years after investment. ⁵Applies until automatic switching (see page 280)

Pioneer Flexible Opportunities

Objective and Investment Policy

Objective

Seeks to increase the value of your investment (through income and capital growth), over the recommended holding period, while achieving an ESG score greater than that of its investment universe.

Benchmark

U.S. CPI Index. Used for performance comparison.

Portfolio holdings

The sub-fund is actively managed. It invests in a range of asset classes, such as equities, corporate and government bonds, and money market instruments . The sub-fund may invest anywhere in the world, including emerging markets.

Specifically, the sub-fund invests in the above and the following asset classes up to the stated percentages of net assets:

- equity-linked instruments: 100%

- asset- and mortgage-backed securities (ABSs/MBSs): 20%

- convertible bonds: 20%

- commodity-linked instruments: 10%

- UCITS/UCIs: 10%

- Chinese securities (via Stock Connect, QFI license, CIBM or Bond Connect): 5%

- contingent convertible bonds (CoCos): 5%

The sub-fund may invest in emerging markets up to 30% of net assets, and in below investment grade assets up to 20% of net assets. Subordinated bonds may represent up to 20% of net assets.

The sub-fund may or may not hedge currency risk at the portfolio level, at the discretion of the investment manager.

Derivatives and techniques

The sub-fund uses derivatives to reduce various risks (hedging), manage the portfolio more efficiently, and gain exposure (long or short) to various assets, markets or other investment opportunities such as credit, equities, interest rates, foreign exchange and inflation.

The sub-fund intends to use total return swaps (see "More about Derivatives and Techniques" section).

Base currency USD.

Management Process

Strategy

In actively managing the sub-fund, the investment manager uses a combination of proprietary quantitative and qualitative macroeconomic analysis to flexibly allocate investments across the most attractive asset classes and geographies (top-down approach).

The investment manager is not constrained by the benchmark for the construction of the portfolio and makes its own investment decisions.

Sustainability approach

In seeking to outperform the investment universe for environmental, social or governance (ESG) characteristics, the investment manager integrates sustainability risks and opportunities in the investment process. This includes favouring issuers with comparatively higher ESG scores and limiting or prohibiting exposure to issuers with certain controversial behaviors or products.

The sub-fund promotes ESG characteristics pursuant to Article 8 of the Disclosure Regulation.

For more information, see the "Sustainable Investing-Taxonomy Regulation" section and the sub-fund's ESG/sustainability annex.

Investment Manager Amundi Asset Management US, Inc.

Main Risks

See "Risk Descriptions" for more information.

- Commodity-related investments
- Concentration
- Contingent convertible bonds (Cocos)
- Counterparty
- Country risk-China
- Credit
- Currency
- Default
- DerivativesEmerging Markets
- Equity
- Hedging
- High yield

- Interest rate
- Investment fund
- Leverage
- Liquidity
 Management
- Management
- Market
- MBS/ABSOperational
- Prepayment and extension
- Sustainable Investment

Risk management method Absolute VaR.

Expected gross leverage 280%.

See "Investing in the Sub-Funds" for more information.

Recommended for retail investors

- With a basic knowledge of investing in funds and no or limited experience of investing in the Sub-Fund or similar funds.
- Who understand the risk of losing some or all of the capital invested.
- Seeking to increase the value of their investment and provide income over the recommended holding period.

Recommended holding period 5 years.

Timing of transactions Requests received and accepted by 14:00 CET on a Business Day will ordinarily be processed at the NAV for that Valuation Day (D). Settlement occurs not later than D+3

Switching in/out Permitted (Group A).

Main Share Classes and Fees

| Class | Entry charge (Max) | Annual Distribution Fee | CDSC (Max) | Exit charge (Max) | Management Fee (Max) | Performance Fee (Max) | Administration Fee (Max) | Share Class | Management Fee (Max) |
|-------|-----------------------|-------------------------------|---------------|----------------------|-------------------------|--------------------------|-----------------------------|----------------|-------------------------|
| A | 4.50% | None | None | None | 1.50% | 20.00% | 0.23% | A2 | 1.70% |
| В | None | 1.00%5 | $4.00\%^{1}$ | None | 1.50% | 20.00% | 0.23% | | |
| C | None | $1.00\%^{5}$ | $1.00\%^{2}$ | None | 1.50% | 20.00% | 0.23% | | |
| Е | 4.00% | None | None | None | 1.15% | 20.00% | 0.23% | E2 | 1.50% |
| F | None | None | None | None | 2.00% | 20.00% | 0.23% | F2 | 2.25% |
| G | 3.00% | 0.30% | None | None | 1.40% | 20.00% | 0.23% | G2 | 1.65% |
| I | None | None | None | None | 0.50% | 20.00% | 0.15% | I2 | 0.60% |
| J | None | None | None | None | 0.50% | 20.00% | 0.10% | J2 | 0.60% |
| M | None | None | None | None | 0.65% | 20.00% | 0.15% | M2 | 0.70% |
| P | None | None | None | None | 0.85% | 20.00% | 0.23% | P2 | 0.95% |
| R | None | None | None | None | 0.75% | 20.00% | 0.23% | R2 | 0.85% |
| T | None | $1.00\%^{5}$ | $2.00\%^{3}$ | None | 1.50% | 20.00% | 0.23% | | |
| U | None | 1.00%5 | $3.00\%^{4}$ | None | 1.50% | 20.00% | 0.23% | | |

Share Classes A2, E2, F2, G2, I2, J2, M2, P2 and R2 Share Classes carry no performance fee and all charges other than management and performance fees remain as shown for the corresponding A, E, F, G, I, J, M, P and R Share Class.

Performance fee

Performance fee benchmark U.S. CPI Index + 300 bps per annum.

Performance fee mechanism: ESMA compliant Performance Fee Mechanism. The Anniversary Date is 30 June. Exceptionally, the very first performance observation period will start on 1 February 2022 and may not end before 30 June 2023.

¹Decreases yearly, reaching zero 4 years after investment. ²Zero after 1 year of investment. ³Decreases yearly, reaching zero 2 years after investment. ⁴Decreases yearly, reaching zero 3 years after investment. ⁵Applies until automatic switching (see page 280)

Income Opportunities

(named "Pioneer Income Opportunities" until 14 March 2024)

Objective and Investment Policy

Objective

Seeks to increase the value of your investment (mainly through income) over the recommended holding period, while achieving an ESG score greater than that of its investment universe.

Benchmark

ICE BofA US 3-Month Treasury Bill Index. Used for performance comparison.

Portfolio holdings

The sub-fund is actively managed. It invests in a range of asset classes, such as equities, corporate and government bonds, and money market instruments. The sub-fund may invest anywhere in the world, including in emerging markets. The bond investments may be below investment grade.

Specifically, the sub-fund invests in the above and the following asset classes up to the stated percentages:

- equity-linked instruments: 100%
- perpetual bonds: 50%
- asset- and mortgage-backed securities (ABSs/MBSs): 20%
- convertible bonds: 20%
- real estate investment trusts (REITs): 20%
- contingent convertible bonds (CoCos): 10%
- UCITS/UCIs: 10%
- Chinese securities (via Stock Connect, QFI license, CIBM or Bond Connect): 5%
- insurance-linked securities: 5%

The sub-fund may invest in below investment grade bonds up to 50% of net assets, and in emerging markets up to 30% of net assets. Subordinated bonds may represent up to 50% of net assets.

The sub-fund may or may not hedge currency risk at the portfolio level, at the discretion of the investment manager.

Derivatives and techniques

The sub-fund uses derivatives to reduce various risks (hedging), manage the portfolio more efficiently, and gain exposure (long or short) to various assets, markets or other investment opportunities such as credit, equities, interest rates and foreign exchange.

The sub-fund intends to use total return swaps (see "More about Derivatives and Techniques" section).

Base currency USD.

Management Process

Strategy

In actively managing the sub-fund, the investment manager uses macroeconomic and market analysis to flexibly allocate investments across asset classes and geographies. The investment manager also uses tactical asset allocation and hedging strategies in an effort to eliminate unintended risks and reduce volatility (top-down and bottom-up approach).

The investment manager is not constrained by the benchmark for the construction of the portfolio and makes its own investment decisions.

Sustainability approach

In seeking to outperform the investment universe for environmental, social or governance (ESG) characteristics, the investment manager integrates sustainability risks and opportunities in the investment process. This includes favouring issuers with comparatively higher ESG scores and limiting or prohibiting exposure to issuers with certain controversial behaviors or products.

The sub-fund promotes ESG characteristics pursuant to Article 8 of the Disclosure Regulation.

For more information, see the "Sustainable Investing–Taxonomy Regulation" section and the sub-fund's ESG/sustainability annex.

Investment Manager Amundi Asset Management US, Inc.,

Main Risks

See "Risk Descriptions" for more information.

- Concentration
- Contingent convertible bonds (Cocos)
- Counterparty
- Country risk China
- Credit
- Currency
- Default
- Derivatives
- Emerging markets
- Equity
- Hedging
- High yield

- Interest rate
- Investment fund
- Leverage
- Liquidity
- Management
- Market
- MBS/ABS
- Operational
- Prepayment and extension
- Real estate
- Sustainable Investment

Risk management method Absolute VaR.

Expected gross leverage 100%.

See "Investing in the Sub-Funds" for more information.

Recommended for retail investors

- With a basic knowledge of investing in funds and no or limited experience of investing in the Sub-Fund or similar funds.
- Who understand the risk of losing some or all of the capital invested.
- Seeking to receive income and as a secondary objective increase the value of their investment over the recommended holding period.

Recommended holding period 4 years.

Timing of transactions Requests received and accepted by 14:00 CET on a Business Day will ordinarily be processed at the NAV for that Valuation Day (D). Settlement occurs not later than D+3

Switching in/out Permitted (Group A).

Main Share Classes and Fees

| Class | Entry charge (Max) | Annual Distribution Fee | CDSC (Max) | Exit charge (Max) | Management Fee (Max) | Performance Fee (Max) | Administration Fee (Max) | Share Class | Management Fee (Max) |
|-------|-----------------------|-------------------------------|---------------|----------------------|-------------------------|--------------------------|-----------------------------|----------------|-------------------------|
| A | 4.50% | None | None | None | 1.30% | 20.00% | 0.23% | A2 | 1.50% |
| В | None | $1.00\%^{5}$ | $4.00\%^{1}$ | None | 1.50% | None | 0.23% | | |
| С | None | 1.00%5 | $1.00\%^{2}$ | None | 1.50% | None | 0.23% | | |
| Е | 4.00% | None | None | None | 1.25% | 20.00% | 0.23% | E2 | 1.50% |
| F | None | None | None | None | 2.00% | 20.00% | 0.23% | F2 | 2.25% |
| G | 3.00% | 0.30% | None | None | 1.40% | 20.00% | 0.23% | G2 | 1.65% |
| I | None | None | None | None | 0.50% | 20.00% | 0.15-% | I2 | 0.60% |
| J | None | None | None | None | 0.50% | 20.00% | 0.10% | J2 | 0.60% |
| M | None | None | None | None | 0.65% | 20.00% | 0.15% | M2 | 0.70% |
| P | None | None | None | None | 0.80% | 20.00% | 0.23% | P2 | 0.95% |
| R | None | None | None | None | 0.70% | 20.00% | 0.23% | R2 | 0.85% |
| T | None | $1.00\%^{5}$ | $2.00\%^{3}$ | None | 1.50% | None | 0.23% | | · |
| U | None | $1.00\%^{5}$ | $3.00\%^{4}$ | None | 1.50% | None | 0.23% | | |

Share Classes A2, E2, F2, G2, I2, J2, M2, P2 and R2 Share Classes carry no performance fee and all charges other than management and performance fees remain as shown for the corresponding A, E, F, G, I, J, M, P and R Share Class.

Performance fee

Performance fee benchmark ICE BofA US 3-Month Treasury Bill Index +3.00%.

Performance fee mechanism: ESMA compliant Performance Fee Mechanism. The Anniversary Date is 30 June. Exceptionally, the very first performance observation period will start on 1 February 2022 and may not end before 30 June 2023.

Decreases yearly, reaching zero 4 years after investment. ²Zero after 1 year of investment. ³Decreases yearly, reaching zero 2 years after investment.

⁴Decreases yearly, reaching zero 3 years after investment. ⁵Applies until automatic switching (see page 280)

Real Assets Target Income

Objective and Investment Policy

Objective

Seeks to increase the value of your investment (mainly through income) over the recommended holding period, while achieving an ESG score greater than that of the benchmark.

Benchmark

15% MSCI AC World REITS Index, 10% MSCI World Food, Beverage and Tobacco Index, 10% MSCI World Materials Index, 10% MSCI World Energy Index, 7.5% MSCI World Transport Infrastructure Index, 7.5% ICE BofA ML U.S. High Yield Index, 5% MSCI World Utility Index, 5% Alerian MLPs Index, 5% iBoxx € Non-Financial Corporate Europe Index, 5% ICE BofA ML Global Governments Inflation-Linked Index, 5% ICE BofA ML Euro High Yield Index, 5% Bloomberg Commodity Total Return Index, 5% Bloomberg Gold Total Return Index.

Used for determining ESG outperformance and for risk monitoring.

Portfolio holdings

The sub-fund is actively managed. It mainly invests in equities and corporate and government bonds anywhere in the world, including emerging markets. Bond investments may be below investment grade.

Specifically, the sub-fund invests at least 51% of net assets in the above asset classes. These investments may include the following up to the stated percentages of net assets:

- equity-linked instruments: 100%, including P-notes up to 10%
- Chinese securities (via Stock Connect, QFI license, CIBM or Bond Connect): 10%
- perpetual bonds: 10%

For the remaining portion of net assets, the sub-fund may invest in deposits, money market instruments, and in the following up to the stated percentages of net assets:

- commodity-linked instruments: 30%
- convertible bonds: 30%
- real estate investment trusts (REITs): 30%
- UCITS/UCIs: 10%

The sub-fund may invest in emerging markets and below investment grade bonds, each up to 100% of net assets. Subordinated bonds may represent up to 20% of net assets.

The sub-fund may or may not hedge currency risk at the portfolio level at the discretion of the investment manager.

Derivatives and techniques

The sub-fund uses derivatives to reduce various risks (hedging), manage the portfolio more efficiently, and gain exposure (long or short) to various assets, markets or other investment opportunities such as credit, interest rates and foreign exchange.

The sub-fund intends to use total return swaps (see "More about Derivatives and Techniques" section).

Base currency USD.

Management Process

Strategy

In actively managing the sub-fund, the investment manager uses a combination of macroeconomic and market analysis to flexibly allocate investments across asset classes and identify opportunities that appear to offer above average income prospects (top-down approach).

The investment manager is not constrained by the benchmark for the construction of the portfolio and makes its own investment decisions.

Sustainability approach

In seeking to outperform the benchmark for environmental, social or governance (ESG) characteristics, the investment manager integrates sustainability risks and opportunities in the investment process. This includes favouring issuers with comparatively higher ESG scores and limiting or prohibiting exposure to issuers with certain controversial behaviors or products.

The sub-fund promotes ESG characteristics pursuant to Article 8 of the Disclosure Regulation.

For more information, see the "Sustainable Investing-Taxonomy Regulation" section and the sub-fund's ESG/sustainability annex.

Investment Manager Amundi Deutschland GmbH.

Main Risks

See "Risk Descriptions" for more information.

- Commodity-related investments
- Counterparty
- Country risk -- China
- Credit
- Currency
- Default
- Derivatives
- Emerging markets
- Equity
- High yield
- Hedging
- Interest rate
- Investment fund

- Leverage
- Liquidity
- Management
- Market
- Operational
- Prepayment and extension
- Real estate
- Sustainable Investment

Risk management method Relative VaR

Risk reference portfolio 15% MSCI AC World REITS Index; 10% MSCI World, Food Beverage and Tobacco Index; 10% MSCI World Materials Index; 10% MSCI World Energy Index; 7.5% MSCI World Transport Infrastructure Index; 7.5% ICE BofA ML U.S. High Yield Index; 5% MSCI World Utility Index; 5% Alerian MLPs Index; 5% iBoxx € Non-Financial Corporate Europe Index; 5% ICE BofA ML Ron-Financial Corporate USA Index; 5% ICE BofA ML Euro High Yield Index; 5% Bloomberg Commodity Total Return Index; 5% Bloomberg Gold Total Return Index.

Expected gross leverage 200%.

See "Investing in the Sub-Funds" for more information.

Recommended for retail investors

- With a basic knowledge of investing in funds and no or limited experience of investing in the Sub-Fund or similar funds.
- Who understand the risk of losing some or all of the capital invested
- Seeking to increase the value of their investment and provide income over the recommended holding period.

Recommended holding period 5 years.

Timing of transactions Requests received and accepted by 14:00 CET on a Business Day will ordinarily be processed at the NAV for that Valuation Day (D). Settlement occurs not later than D+3

Switching in/out Permitted (Group A)

Main Share Classes and Fees

| Class | Entry charge (Max) | Annual Distribution Fee | CDSC (Max) | Exit charge (Max) | Management Fee(Max) | Performance Fee (Max) | Administration Fee (Max) |
|-------|-----------------------|-------------------------------|---------------|-------------------------|------------------------|--------------------------|-----------------------------|
| A2 | 4,50% | None | None | None | 1.50% | None | 0.23% |
| В | None | $1.00\%^{5}$ | $4.00\%^{1}$ | None | 1.50% | None | 0.23% |
| C | None | $1.00\%^{5}$ | $1.00\%^{2}$ | None | 1.50% | None | 0.23% |
| E2 | 4,00% | None | None | None | 2.25% | None | 0.23% |
| F2 | None | None | None | None | 1.75% | None | 0.23% |
| G2 | 3,00% | 0.30% | None | None | 1.40% | None | 0.23% |
| 12 | None | None | None | None | 0.60% | None | 0.15% |
| J2 | None | None | None | None | 0.60% | None | 0.10% |
| M2 | None | None | None | None | 0.70% | None | 0.15% |
| P2 | None | None | None | None | 0.95% | None | 0.23% |
| R2 | None | None | None | None | 0.85% | None | 0.23% |
| Т | None | 1.00%5 | $2.00\%^{3}$ | None | 1.50% | None | 0.23% |
| U | None | 1.00%5 | $3.00\%^{4}$ | None | 1.50% | None | 0.23% |

¹Decreases yearly, reaching zero 4 years after investment. ²Zero after 1 year of investment. ³Decreases yearly, reaching zero 2 years after investment.

For a complete list of share classes available, go to www.amundi.lu/amundi-funds.

⁴Decreases yearly, reaching zero 3 years after investment. ⁵Applies until automatic switching (see page 280)

Target Coupon

Objective and Investment Policy

Objective

To achieve a combination of income and capital growth (total return) the recommended holding period. Specifically, the sub-fund invests as a feeder fund in Amundi Revenus (master fund).

Investments

The master fund and, as a consequence, the sub-fund are financial products that promote ESG characteristics pursuant to Article 8 of the Disclosure Regulation.

The master fund invests mainly in debt instruments (bonds and money market instruments) of all types that are issued by governments or companies around the world and denominated in one of the OECD currencies, with diversification among currencies and equity markets.

Specifically, the Sub-Fund invests at least 85% of net assets in units of the master fund (OR class). The Sub-Fund may invest up to 15% in deposits and derivatives that are used for hedging only.

The master fund

Amundi Revenus is an FCP that is constituted under French law and qualifies as a master fund under Directive 2009/65/EC.

The master fund invests at least 70% of net assets in debt instruments. The master fund may invest in

- below-investment-grade bonds (high-yield bonds),
- subordinated corporate bonds (including contingent convertible bonds up to 50% of net assets) and
- up to 20% of net assets in mortgage-backed securities (MBS) and asset-backed securities (ABS).

The master fund may also invest in equities of companies of all capitalisations and sectors around the world. The master fund's exposure to the equity market may range from 0% to 20% of net assets, and its exposure to the currency market may range from 0% to 100% of net assets.

The master fund may also invest up to 10% of net assets in UCITS/UCIs.

The master fund makes extensive use of derivatives to reduce various risks, for efficient portfolio management and as a way to gain exposure (long or short) to various assets, markets or other investment opportunities (including derivatives which focus on credit). The master fund may enter into temporary acquisitions and sales of securities (repurchase and reverse repurchase agreements).

The amount of the distributed income will be set annually by the management company of the master fund, based on the expected returns of the assets in the portfolio

The Master Fund does not compare its performance to any particular

Base currency (master fund and feeder fund) EUR.

Management Process

The master fund's investment team seeks to exploit yield premiums from a broad investment universe (primarily bonds), using a management approach that is flexible and is based on high-conviction choices. It analyses interest rate and economic trends (top-down) to identify strategies and country and asset class allocations that appear likely to offer the best risk-adjusted returns. The investment team then uses both technical and fundamental analysis, including risk premium and credit analysis, to select securities based on their potential to generate income (bottom-up) and to construct a highly diversified portfolio that can provide a regular return.

Further, the master fund seeks to achieve an ESG score of its portfolio greater than that of its investment universe.

Investment Manager (master fund and feeder fund) Amundi Asset Management.

Techniques and instruments

Please refer to the section More about Derivatives and Techniques for information regarding the maximum and expected proportions of the Sub-Fund's assets that may be subject to securities financing transactions and total return swaps.

Main Risks

See "Risk Descriptions" for more information. The Sub-Fund may involve above-average volatility and risk of loss.

- Concentration
- Contingent convertible bonds (Cocos)
- Counterparty
- Credit
- Currency
- Default
- Derivatives
- Emerging markets
- Equity
- High Yield
- Hedging

 Investment fund Leverage

Interest rate

- Liquidity
- Management
- Market
- MBS/ABS
- Operational
- Prepayment and extension
- Sustainable Investment
- Use of techniques and instruments

Risk management method Absolute VaR.

Expected gross leverage 600%.

See "Investing in the Sub-Funds" for more information.

Recommended for retail investors

- With a basic knowledge of investing in funds and no or limited experience of investing in the Sub-Fund or similar funds.
- Who understand the risk of losing some or all of the capital invested.

Seeking to increase the value of their investment and provide income over the recommended holding period.

Recommended holding period 4 years.

Timing of transactions Requests received and accepted by 14:00 CET on a Business Day will ordinarily be processed at the NAV for that Valuation Day (D). Settlement occurs not later than D+3

Switching in/out Permitted (Group B).

Main Share Classes and Fee

| Class | Entry charge (Max) | Annual Distribution Fee | CDSC (Max) | Exit charge (Max) | Management Fee(Max) | Performance Fee (Max) | Administration Fee (Max) |
|-------|-----------------------|-------------------------------|---------------|-------------------------|------------------------|--------------------------|-----------------------------|
| A2 | 4,50% | None | None | None | 0.90% | None | 0.10% |
| В | None | 1.00%5 | $4.00\%^{1}$ | None | 0.90% | None | 0.10% |
| С | None | 1.00%5 | $1.00\%^{2}$ | None | 0.90% | None | 0.10% |
| E2 | 4,00% | None | None | None | 0.80% | None | 0.10% |
| F2 | None | None | None | None | 1.50% | None | 0.10% |
| G2 | 3,00% | 0.30% | None | None | 0.80% | None | 0.10% |
| 12 | None | None | None | None | 0.45% | None | 0.10% |
| J2 | None | None | None | None | 0.45% | None | 0.10% |
| M2 | None | None | None | None | 0.55% | None | 0.10% |
| P2 | None | None | None | None | 0.65% | None | 0.10% |
| R2 | None | None | None | None | 0.55% | None | 0.10% |
| Т | None | 1.00%5 | $2.00\%^{3}$ | None | 0.90% | None | 0.10% |
| U | None | $1.00\%^{5}$ | 3.00%4 | None | 0.90% | None | 0.10% |

¹Decreases yearly, reaching zero 4 years after investment. ²Zero after 1 year of investment. ³Decreases yearly, reaching zero 2 years after investment.

For a complete list of share classes available, go to $\underline{\text{www.amundi.lu/amundi-funds.}}$

The Sub-Fund supports indirect fees that amounts maximum 0,70%, as charged by underlying UCITS/UCIs or master funds, as applicable

⁴Decreases yearly, reaching zero 3 years after investment. ⁵Applies until automatic switching (see page 280)

Absolute Return Credit

Objective and Investment Policy

Objective

To achieve a positive return in any type of market condition (absolute return strategy).

Investments

The Sub-Fund is a financial product that promotes ESG characteristics pursuant to Article 8 of the Disclosure Regulation.

The Sub-Fund's performance comes mainly from active investment allocation between various strategies applied on debt instruments (bonds and money market instruments) of companies around the world. Investments may include mortgage-backed securities (MBS), asset-backed securities (ABS).

Specifically, the Sub-Fund invests in debt instruments and may also invest up to 30% of net assets in mortgage-backed securities (MBS) and asset-backed securities (ABS). This includes indirect exposure gained through to-be-announced securities (TBA), which is limited to 30% of net assets. There are no rating or currency constraints on these investments. The Sub-Fund seeks to eliminate the effects of most currency exchange differences for investments in non-euro denominated securities (currency hedging).

While complying with the above policies, the Sub-Fund may also invest in deposits and in other types of instruments in the following up to these percentages of net assets:

- convertible bonds: 30%

- UCITS/UCIs: 10%

- equities and equity-linked instruments: 5%

The Sub-Fund's exposure to contingent convertible bonds is limited to 20% of net assets.

Benchmark

The Sub-Fund is actively managed and uses the Euro Short Term Rate Index (ESTER), (the "Benchmark") a posteriori as an indicator for assessing the Sub-Fund's performance and, as regards the performance fee, as a benchmark used by relevant share classes, for calculating the performance fees. There are no constraints relative to any such Benchmark restraining portfolio construction.

Derivatives

The Sub-Fund makes use of derivatives to reduce various risks, for efficient portfolio management and as a way to gain exposure (long or short) to various assets, markets or other investment opportunities (including derivatives which focus on credit, interest rates, foreign exchange and volatility).

Base currency EUR.

Management Process

The investment team analyses credit market fundamentals, valuation levels and trends (top-down) to assess the global credit exposure, geographical and credit segments (High Grade, High Yield, Emerging, Securitized) allocation. The investment team then uses both technical and fundamental analysis, including credit analysis, to select sectors and securities (bottom-up) and to construct a highly diversified portfolio in order to generate performance at all stages of the credit cycle.

Further, the Sub-Fund seeks to achieve an ESG score of its portfolio greater than that of its investment universe.

For more information, see the "Sustainable Investing–Taxonomy Regulation" section and the sub-fund's ESG/sustainability annex.

Investment Manager Amundi (UK) Limited.

Techniques and instruments

Please refer to the section More about Derivatives and Techniques for information regarding the maximum and expected proportions of the Sub-Fund's assets that may be subject to securities financing transactions and total return swaps.

Main Risks

See "Risk Descriptions" for more information. The Sub-Fund may involve above-average volatility and risk of loss.

Bonds (Cocos) risk

Counterparty

Credit

Currency

DefaultDerivatives

Emerging markets

Hedging

High Yield

Interest rate

 Contingent Convertible bonds (Cocos) Investment fund

Leverage

Liquidity

Management

Market

MBS/ABS

Operational

Prepayment and extension

Sustainable Investment

 Use of techniques and instruments

Risk management method Absolute VaR.

Expected gross leverage 300%.

See "Investing in the Sub-Funds" for more information.

Recommended for retail investors

- With a basic knowledge of investing in funds and no or limited experience of investing in the Sub-Fund or similar funds.
- Who understand the risk of losing some or all of the capital invested
- Seeking to increase the value of their investment over the recommended holding period.

Recommended holding period 3 years.

Timing of transactions Requests received and accepted by 14:00 CET on a Business Day will ordinarily be processed at the NAV for that Valuation Day (D). Settlement occurs not later than D+3

Switching in/out Permitted (Group A).

Main Share Classes and Fees

| Class | Entry charge (Max) | Annual Distribution Fee | CDSC (Max) | Exit charge (Max) | Management Fee (Max) | Performance Fee (Max) | Administration Fee (Max) | Share Class | Management Fee (Max) |
|-------|-----------------------|-------------------------------|---------------|----------------------|-------------------------|--------------------------|-----------------------------|----------------|-------------------------|
| A | 4.50% | None | None | None | 0.80% | 15.00% | 0.23% | A2 | 1.05% |
| В | None | 1.00%5 | $4.00\%^{1}$ | None | 0.80% | 15.00% | 0.23% | | |
| C | None | 1.00%5 | $1.00\%^{2}$ | None | 0.80% | 15.00% | 0.23% | | |
| Е | 4.00% | None | None | None | 0.85% | 15.00% | 0.23% | E2 | 0.90% |
| F | None | None | None | None | 1.55% | 15.00% | 0.23% | F2 | 1.75% |
| G | 3.00% | 0.30% | None | None | 0.90% | 15.00% | 0.23% | G2 | 1.10% |
| I | None | None | None | None | 0.40% | 15.00% | 0.15% | I2 | 0.45% |
| J | None | None | None | None | 0.40% | 15.00% | 0.10% | J2 | 0.45% |
| M | None | None | None | None | 0.45% | 15.00% | 0.15% | M2 | 0.50% |
| P | None | None | None | None | 0.60% | 15.00% | 0.23% | P2 | 0.75% |
| R | None | None | None | None | 0.50% | 15.00% | 0.23% | R2 | 0.65% |
| T | None | 1.00%5 | $2.00\%^{3}$ | None | 0.80% | 15.00% | 0.23% | | |
| U | None | $1.00\%^{5}$ | $3.00\%^{4}$ | None | 0.80% | 15.00% | 0.23% | | |

Share Classes A2, E2, F2, G2, I2, J2, M2, P2 and R2 Share Classes carry no performance fee and all charges other than management and performance fees remain as shown for the corresponding A, E, F, G, I, J, M, P and R Share Class.

Performance fee

Performance fee benchmark Euro Short Term Rate Index (ESTER) + 1%

Performance fee mechanism: ESMA compliant Performance Fee Mechanism. The Anniversary Date is 30 June. Exceptionally, the very first performance observation period will start on 1 June 2022 and may not end before 30 June 2023.

¹Decreases yearly, reaching zero 4 years after investment. ²Zero after 1 year of investment. ³Decreases yearly, reaching zero 2 years after investment.

⁴Decreases yearly, reaching zero 3 years after investment. ⁵Applies until automatic switching (see page 280)

Absolute Return Multi-Strategy

Objective and Investment Policy

Objective

Seeks to achieve a positive return in all market conditions, while achieving an ESG score greater than that of its investment universe, over the recomended holding period.

Benchmark

Euro Short Term Rate (ESTER) Index. Used for performance comparison.

Portfolio holdings

The sub-fund is actively managed. It invests in a range of asset classes, such as equities, corporate and government bonds, convertible bonds and money market instruments. The sub-fund may invest anywhere in the world, including emerging markets. These investments are mainly denominated in USD, JPY and European currencies, including EUR, and some of them may be below investment grade.

Specifically, the sub-fund invests in the above and following asset classes up to the stated percentages of net assets:

- equities: 50%, including small-cap up to 25% and equity-linked instruments up to 10%
- convertible bonds: 25%
- perpetual bonds: 20%
- Chinese securities (via Stock Connect, QFI license, CIBM or Bond Connect): 10%
- commodity-linked instruments: 10%
- contingent convertible bonds (CoCos): 10%
- real estate investment trusts (REITs): 10%
- UCITS/UCIs: 10%
- asset- and mortgage-backed securities (ABSs/MBSs): 5%

The sub-fund may invest up to 25% of net assets in aggregate in convertible bonds and CoCos.

The sub-fund may invest in emerging markets up to 100% of net assets and in below investment grade assets up to 50% of net assets. Subordinated bonds may represent up to 30% of net assets.

The sub-fund may or may not hedge currency risk at portfolio level, at the discretion of the investment manager.

Derivatives and techniques

The sub-fund uses derivatives to reduce various risks (hedging), manage the portfolio more efficiently, and gain exposure (long or short) to various assets, markets or other investment opportunities such as credit, equities, interest rates, foreign exchange, volatility and inflation.

The sub-fund intends to use total return swaps and securities financing transactions (see "More about Derivatives and Techniques" section).

Base currency EUR.

Management Process

Strategy

In actively managing the sub-fund, the investment manager uses a combination of macroeconomic and market analysis to build a macro strategy portfolio that is not correlated to any market (top-down approach). The investment manager seeks to generate further returns by taking long, short or a combination of long and short positions on various types of asset classes.

The investment manager is not constrained by the benchmark for the construction of the portfolio and makes its own investment decisions.

Sustainability approach

In seeking to outperform the investment universe for environmental, social or governance (ESG) characteristics, the investment manager integrates sustainability risks and opportunities in the investment process. This includes favouring issuers with comparatively higher ESG scores and limiting or prohibiting exposure to issuers with certain controversial behaviors or products.

The sub-fund promotes ESG characteristics pursuant to Article 8 of the Disclosure Regulation

For more information, see the "Sustainable Investing-Taxonomy Regulation" section and sustainability annex.

Investment Manager Amundi SGR S.p.A

Main Risks

See "Risk Descriptions" for more information.

- Commodity-Related Investments
- Contingent convertible bonds (Cocos)
- Counterparty
- · Country risk -- China
- Credit
- Currency
- Default
- Derivatives
- Emerging markets
- Equity
- Hedging
- High yield
- Interest rate

- Investment fund
- Leverage
- Liquidity
- Management
- Market
- MBS/ABS
- Operational
- Prepayment and extension
- Real estate
- Sustainable Investment
- Use of techniques and instruments

Risk management method Absolute VaR. **Expected gross leverage** 1000%.

The global exposure of the Sub-Fund is monitored by using an absolute VaR approach. The gross leverage assessed is expected to be around 1000%. Where investment strategies are executed using derivatives, they will inevitably create leverage because of the required calculation method i.e. leverage is the sum or gross notional exposure created by the derivatives used. In order to maximise the flexibility the Sub-Fund has to use derivatives to pursue its investment objectives, leverage is not adjusted to take account of any hedging or offsetting trades used to reduce market risk. Therefore the Fund's leverage may indicate the extent of derivatives use required at any point in time to pursue its investment objectives rather than its market risk and its net leverage will be significantly lower. The high level of gross leverage, generated in the management of this Sub-Fund, is mainly the consequence of the extensive use of derivatives which focus on interest rates (duration hedging and duration management particularly for derivative exposure to short-dated maturities); currencies (hedging/cross currency hedging and currency exposure), and, to a lesser extent, credit (hedging and creating synthetic exposure to issuers), volatility (hedging and inflation exposure management), and directional trades as well as efficient portfolio management.

See "Investing in the Sub-Funds" for more information.

Recommended for retail investors

- With a basic knowledge of investing in funds and no or limited experience of investing in the Sub-Fund or similar funds.
- Who understand the risk of losing some or all of the capital invested.
- Seeking to increase the value of their investment over the recommended holding period.

Recommended holding period 4 years.

Timing of transactions Requests received and accepted by 14:00 CET on a Business Day will ordinarily be processed at the NAV for that Valuation Day (D). Settlement occurs not later than D+3

Switching in/out Permitted (Group A)

Main Share Classes and Fees

| Class | Entry charge (Max) | Annual Distribution Fee | CDSC (Max) | Exit charge (Max) | Management Fee (Max) | Performance Fee (Max) | Administration Fee (Max) | Share Class | Management Fee (Max) |
|-------|-----------------------|-------------------------------|---------------|----------------------|-------------------------|--------------------------|-----------------------------|----------------|-------------------------|
| A | 4.50% | None | None | None | 1.20% | 15.00% | 0.23% | A2 | 1.40% |
| В | None | 1.00%5 | $4.00\%^{1}$ | None | 1.20% | 15.00% | 0.23% | | |
| C | None | 1.00%5 | $1.00\%^{2}$ | None | 1.20% | 15.00% | 0.23% | | |
| E | 4.00% | None | None | None | 0.90% | 15.00% | 0.23% | E2 | 1.10% |
| F | None | None | None | None | 1.75% | 15.00% | 0.23% | F2 | 1.95% |
| G | 3.00% | 0.30% | None | None | 1.10% | 15.00% | 0.23% | G2 | 1.30% |
| I | None | None | None | None | 0.55% | 15.00% | 0.15% | I2 | 0.65% |
| J | None | None | None | None | 0.55% | 15.00% | 0.10% | J2 | 0.65% |
| M | None | None | None | None | 0.50% | 15.00% | 0.15% | M2 | 0.55% |
| P | None | None | None | None | 0.80% | 15.00% | 0.23% | P2 | 0.90% |
| R | None | None | None | None | 0.70% | 15.00% | 0.23% | R2 | 0.80% |
| T | None | 1.00%5 | $2.00\%^{3}$ | None | 1.20% | 15.00% | 0.23% | | |
| U | None | 1.00%5 | $3.00\%^{4}$ | None | 1.20% | 15.00% | 0.23% | | |

Share Classes A2, E2, F2, G2, I2, J2, M2, P2 and R2 Share Classes carry no performance fee and all charges other than management and performance fees remain as shown for the corresponding A, E, F, G, I, J, M, P and R Share Class.

Performance fee

Performance fee benchmark the Euro Short Term Rate Index (ESTER) + 0.5%.

Performance fee mechanism: ESMA compliant Performance Fee Mechanism. The Anniversary Date is 30 June. Exceptionally, the very first performance observation period will start on 1 February 2022 and may not end before 30 June 2023.

¹Decreases yearly, reaching zero 4 years after investment. ²Zero after 1 year of investment. ³Decreases yearly, reaching zero 2 years after investment.

⁴Decreases yearly, reaching zero 3 years after investment. ⁵Applies until automatic switching (see page 280)

Absolute Return Global Opportunities Bond

Objective and Investment Policy

Objective

Seeks to achieve a positive return (measured in Euro) in all types of market conditions over the recommended holding period.

Investments

The Sub-Fund is a financial product that promotes ESG characteristics pursuant to Article 8 of the Disclosure Regulation.

The Sub-Fund's performance is derived from active investment allocation between various strategies described below applied on debt instruments of companies around the world, including emerging markets.

In applying these strategies, the Sub-Fund will be mainly invested in any type of bonds, including subordinated bonds, up to 49% of net assets in below investment-grade bonds, up to 15% of its assets in Chinese bonds denominated in local currency (including via Direct CIBM access), up to 20% of net assets in mortgage-backed securities (MBS) and asset-backed securities (ABS) and up to 10% in contingent convertible bonds.

While complying with the above policies the Sub-Fund may invest in convertible bonds, in money market instruments, up to 10% in equities and up to 10% in other UCITS/UCIs.

The Sub-Fund may be exposed up to 10% to eligible indices on loans.

Benchmark

The Sub-Fund is actively managed and uses the Euro Short Term Rate Index, (the "Benchmark") a posteriori as an indicator for assessing the Sub-Fund's performance and, as regards the performance fee, as a benchmark used by relevant share classes, for calculating the performance fees. There are no constraints relative to any such Benchmark restraining portfolio construction.

Derivatives

The Sub-Fund makes extensive use of derivatives to reduce various risks, for efficient portfolio management and as a way to gain exposure (long or short) to various assets, markets or other investment opportunities (including derivatives which focus on credit, interest rates, foreign exchange and inflation).

Base currency EUR

Management Process

The investment manager actively manages the sub-fund by utilising a research-driven approach to identify and capture mispriced risk premia across a global investment universe. Based on a detailed top-down assessment of global market conditions, the sub-fund investment manager implements a dynamic risk allocation process to shift risk across three key investment strategies and also integrates bottom-up idea generation and investment opportunities using sector and asset class expertise. The investment manager uses proprietary risk management tools to assess the risk-reward profile of each trade as well as enabling detailed stress and scenario analyses.

The three key investment strategies the investment process is based on are:

- Alpha Opportunities: non-directional and uncorrelated strategies within a defined market, region, or asset class typically focused on currencies, credit, interest rates, inflation, and emerging markets;
- Dynamic Beta: long and short strategies to capture and maximise thematic and tactical opportunities in the market; and
- Core Income: low turnover strategy mainly seeking to provide yield.

Further, the Sub-Fund seeks to achieve an ESG score of its portfolio greater than that of its investment universe

For more information, see the "Sustainable Investing–Taxonomy Regulation" section and the sub-fund's ESG/sustainability annex.

Investment Manager Amundi SGR S.p.A

Techniques and instruments

Please refer to the section More about Derivatives and Techniques for information regarding the maximum and expected proportions of the Sub-Fund's assets that may be subject to securities financing transactions and total return swaps.

Main Risks

See "Risk Descriptions" for more information.

- Benchmark and Sub-Fund performance
- Collateral management
- Contingent convertible bonds (Cocos)
- Counterparty
- China
- Credit
- Currency
- Default
- Derivatives
- Hedging
- Emerging Markets
- High yield

- Interest Rate
- Investment fund
- Leverage
- Liquidity
- Management
- Market
- MBS/ABS
- Operational
- Prepayment and extension
- Sustainable Investment
- Volatility
- Use of techniques and instruments

Risk management method Absolute VaR

Expected gross leverage 600%.

Planning Your Investment

See "Investing in the Sub-Funds" for more information.

Recommended for retail investors

- With an average knowledge of investing in funds and no or limited experience of investing in the Sub-Fund or similar funds.
- Who understand the risk of losing some or all of the capital invested.
- Seeking to increase the value of their investment over the recommended holding period.

Recommended holding period 3 years.

Timing of transactions Requests received and accepted by 14:00 CET on a Business Day will ordinarily be processed at the NAV for that Valuation Day (D). Settlement occurs not later than D+3

Switching in/out Permitted (Group A)

Main Share Classes and Fees

| | | Annual | | | | | | | |
|-------|--------------|--------------|--------------|-------------|------------|-------------|----------------|-------|------------|
| | Entry charge | Distribution | CDSC | Exit charge | Management | Performance | Administration | Share | Management |
| Class | (Max) | Fee | (Max) | (Max) | Fee (Max) | Fee (Max) | Fee (Max) | Class | Fee (Max) |
| A | 4.50% | None | None | None | 0.80% | 15.00% | 0.23% | A2 | 1.00% |
| В | None | $1.00\%^{5}$ | $4.00\%^{1}$ | None | 0.80% | 15.00% | 0.23% | | |
| С | None | 1.00%5 | $1.00\%^{2}$ | None | 0.80% | 15.00% | 0.23% | | |
| E | 4.00% | None | None | None | 0.70% | 15.00% | 0.23% | E2 | 0.90% |
| F | None | None | None | None | 1.55% | 15.00% | 0.23% | F2 | 1.75% |
| G | 3.00% | 0.30% | None | None | 0.90% | 15.00% | 0.23% | G2 | 1.10% |
| I | None | None | None | None | 0.35% | 15.00% | 0.15% | I2 | 0.40% |
| J | None | None | None | None | 0.35% | 15.00% | 0.10% | J2 | 0.40% |
| M | None | None | None | None | 0.40% | 15.00% | 0.15% | M2 | 0.45% |
| P | None | None | None | None | 0.50% | 15.00% | 0.23% | P2 | 0.60% |
| R | None | None | None | None | 0.40% | 15.00% | 0.23% | R2 | 0.50% |
| T | None | 1.00%5 | $2.00\%^{3}$ | None | 0.80% | 15.00% | 0.23% | | |
| U | None | 1.00%5 | $3.00\%^{4}$ | None | 0.80% | 15.00% | 0.23% | | |

Share Classes A2, E2, F2, G2, I2, J2, M2, P2 and R2 Share Classes carry no performance fee and all charges other than management and performance fees remain as shown for the corresponding A, E, F, G, I, J, M, P and R Share Class.

Performance fee

Performance fee benchmark Euro Short Term Rate Index (ESTER) + 0.5%.

Performance fee mechanism: ESMA compliant Performance Fee Mechanism. The Anniversary Date is 30 June. Exceptionally, the very first performance observation period will start on 1 February 2022 and may not end before 30 June 2023.

For a complete list of share classes available, go to www.amundi.lu/amundi-funds.

Decreases yearly, reaching zero 4 years after investment. ²Zero after 1 year of investment. ³Decreases yearly, reaching zero 2 years after investment.

⁴Decreases yearly, reaching zero 3 years after investment. ⁵Applies until automatic switching (see page 280)

Quantitative Global Absolute Return Bond

(named "Absolute Return Global Opportunities Bond Dynamic" until 14 March 2024)

Objective and Investment Policy

Objective

Seeks to achieve a positive return (measured in U.S. dollar) in all types of market conditions over the recommended holding period while achieving an ESG score greater than its investment universe.

Investments

As from 15 March 2024, although the Sub-Fund typically invests most of its assets in corporate and government bonds and in money market instruments, its performance comes mainly from the implementation of investment strategies that privilege an extensive use of derivatives and focus on currencies, credit, interest rates and volatility. The sub-fund may invest anywhere in the world, including emerging markets.

In implementing these strategies, the sub-fund may invest in, or be exposed to, the following up to the stated percentages of net assets:

- below investment grade investments: 49%
- emerging markets: 20%
- asset- and mortgage-backed securities (ABSs/ MBSs): 10%
- equities: 10%

Any cash that remains uninvested after the Sub-Fund has reached its target exposures in application of the management process is invested in liquid assets such as bonds, money market instruments and deposits to generate complementary income. The Sub-Fund may invest up to 100% of net assets in these liquid assets.

Benchmark

Secured Overnight Financing Rate (SOFR) (the "Benchmark") an index that does not take into account environmental, social and governance (ESG) factors. Used for performance comparison.

The sub-fund is actively managed. The investment manager is not constrained by the benchmark for the construction of the portfolio and makes its own investment decisions.

Derivatives

The Sub-Fund makes extensive use of derivatives to reduce various risks, for efficient portfolio management and as a way to gain exposure (long or short) to various assets, markets or other investment opportunities (including derivatives which focus on credit, interest rates, foreign exchange and volatility).

The sub-fund intends to use securities financing transactions and total return swaps (see "More about Derivatives and Techniques" section).

Base currency USD.

Management Process

Strategy

As from 15 March 2024, the investment manager manages the Sub-Fund following a quantitative-driven approach to identify and capture mispriced risk premia across a global investment universe, through directional, non-directional and uncorrelated strategies within a defined asset class, market or region and typically focused on risk premia from currencies, credit, interest rates and volatility. Based on quantitative systematic signals, the Sub-Fund investment manager implements a dynamic risk allocation process with a proprietary risk management

framework to assess and control the risk-reward profile of the Sub-Fund. Through a dynamic investment approach and flexible allocation across the different asset classes and the different risk premia, the sub-fund aims to deliver enhanced risk adjusted returns.

Sustainability approach:

In seeking to outperform the investment universe for ESG characteristics, the investment manager considers sustainability risks and opportunities integral to the investment process. It favours companies with higher ESG scores and excludes issuers based on their controversial behavior or products.

SFDR product category: Article 8.

For more information, see "Sustainable Investing-Taxonomy Regulation" section and sustainability annex

Investment Manager Amundi (UK) Limited¹⁴.

Main Risks

See "Risk Descriptions" for more information

- Benchmark and Sub-Fund performance
- Collateral Management
- Counterparty
- Credit
- Currency
- Default
- DerivativesEmerging Markets
- Hedging

- HighYield
- Interest RateLeverage
- Liquidity
- Management
- Market
- MBS/ABS
- Operational
- Sustainable Investment
- Volatility
- Use of techniques and instruments

Risk management method Absolute VaR.

The global exposure of the Sub-Fund is monitored by using an absolute VaR. The gross leverage assessed is expected to be around 1500%. Where the investment strategies are executed using derivatives they will inevitably create leverage because of the required calculation method i.e. leverage is the sum or gross notional exposure created by the derivatives used. In order to maximise the flexibility the Sub-Fund has to use derivatives to pursue its investment objectives, leverage is not adjusted to take account of any hedging or offsetting trades used to reduce market risk. Therefore the Fund's leverage may indicate the extent of derivatives use required at any point in time to pursue its investment objectives rather than its market risk and its net leverage will be significantly lower. The high level of gross leverage, generated in the management of this Sub-Fund, is mainly the consequence of the extensive use of derivatives which focus on currencies (hedging/cross currency hedging and currency exposure), credit (hedging and creating synthetic exposure to issuers), interest rates (duration hedging and duration management particularly for derivative exposure to short-dated maturities), volatility (hedging and inflation exposure management), directional trades and as well as efficient portfolio management.

Expected gross leverage 1500%

Planning Your Investment

¹⁴ New Investment Manager as from 15 March 2024.

See "Investing in the Sub-Funds" for more information.

Recommended for retail investors

- With an average knowledge of investing in funds and no or limited experience of investing in the Sub-Fund or similar funds.
- Who understand the risk of losing some or all of the capital invested.
- Seeking to increase the value of their investment over the recommended holding period.

Recommended holding period 4 years.

Timing of transactions Requests received and accepted by 14:00 CET on a Business Day will ordinarily be processed at the NAV for that Valuation Day (D). Settlement occurs not later than D+3

Switching in/out Permitted (Group A)

Main Share Classes and Fees

| Class | Entry charge (Max) | Annual Distribution Fee | CDSC (Max) | Exit charge (Max) | Management Fee(Max) | Performance Fee (Max) | Administration Fee (Max) | Sha Clas | 8 |
|-------|--------------------|-------------------------------|---------------|-------------------------|------------------------|--------------------------|-----------------------------|-------------|---------|
| A | 4.50% | None | None | None | 1.00% | 15% | 0.23% | A2 | 1.20% |
| В | None | $1.00\%^{5}$ | 4.00%1 | None | 1.00% | 15% | 0.23% | | |
| С | None | 1.00%5 | 1.00%2 | None | 1.00% | 15% | 0.23% | | |
| Е | 4.00% | None | None | None | 0.70% | 15% | 0.23% | E2 | 0.90% |
| F | None | None | None | None | 1.55% | 15% | 0.23% | F2 | 1.75% |
| G | 3.00% | 0.30% | None | None | 0.90% | 15% | 0.23% | G2 | 1.10% |
| I | None | None | None | None | 0.40% | 15% | 0.15% | I2 | 0.50% |
| J | None | None | None | None | 0.40% | 15% | 0.10% | J2 | 0.50% |
| M | None | None | None | None | 0.40% | 15% | 0.15% | M2 | 2 0.45% |
| P | None | None | None | None | 0.70% | 15% | 0.23% | P2 | 0.80% |
| R | None | None | None | None | 0.60% | 15% | 0.23% | R2 | 0.70% |
| T | None | $1.00\%^{5}$ | 2,00%3 | None | 1.00% | 15% | 0.23% | | |
| U | None | $1.00\%^{5}$ | 3,00%4 | None | 1.00% | 15% | 0.23% | | |

Share Classes A2, E2, F2, G2, I2, J2, M2, P2 and R2 Share Classes carry no performance fee and all charges other than management and performance fees remain as shown for the corresponding A, E, F, G, I, J, M, P and R Share Class.

Performance fee

Performance fee benchmark Secured Overnight Financing Rate (SOFR) + 1.75%

Performance fee measurement period: ESMA compliant Performance Fee Mechanism. The Anniversary Date is 30 June. Exceptionally, the very first performance observation period will start on 1 February 2022 and may not end before 30 June 2023. For a complete list of share classes available, go to www.amundi.lu/amundi-funds

¹ Decreases yearly, reaching zero 4 years after investment. ²Zero after 1 year of investment. ³Decreases yearly, reaching zero 2 years after investment. ⁴Decreases yearly, reaching zero 3 years after investment. ⁵Applies until automatic switching (see page 280)

Global Macro Bonds & Currencies

Objective and Investment Policy

Objective

To achieve a positive return in any type of market condition (absolute return strategy).

Investments

The Sub-Fund's performance comes mainly from investment allocation between various strategies applied on currencies and debt instruments (bonds and money market instruments) of issuers around the world. Investments may include mortgage-backed securities (MBS) and asset-backed securities (ABS).

Specifically, the Sub-Fund invests in investment-grade debt instruments and up to 15% of net assets in non-rated or below-investment-grade securities (high-yield securities). The Sub-Fund's exposure to MBSs and ABSs is limited to 20% of net assets. This includes indirect exposure gained through to-be-announced securities (TBA), which is limited to 20% of net assets.

While complying with the above policies, the Sub-Fund may also invest in deposits and up to 10% of net assets in UCITS/UCIs.

There are no currency constraints on these investments.

The Sub-Fund's exposure to contingent convertible bonds is limited to 10% of net assets.

Benchmark

The Sub-Fund is actively managed and uses the Euro Short Term Rate Index (ESTER) (the "Benchmark") a posteriori as an indicator for assessing the Sub-Fund's performance and, as regards the performance fee, as a benchmark used by relevant share classes, for calculating the performance fees. There are no constraints relative to any such Benchmark restraining portfolio construction.

Derivatives

The Sub-Fund makes extensive use of derivatives to reduce various risks, for efficient portfolio management and as a way to gain exposure (long or short) to various assets, markets or other investment opportunities (including derivatives which focus on credit, interest rates, foreign exchange, and volatility).

Base currency EUR.

Management Process

The Sub-Fund integrates Sustainability Factors in its investment process and takes into account principal adverse impacts of investment decisions on Sustainability Factors as outlined in more detail in section "Sustainable Investing" of the Prospectus. The investment team uses a wide range of strategic and tactical positions, including arbitrage among volatility, credit, interest rate and currency markets, in assembling a highly diversified portfolio.

Given the Sub-Funds' investment focus, the investment manager of the Sub-Fund does not integrate a consideration of environmentally sustainable economic activities (as prescribed in the Taxonomy Regulation) into the investment process for the Sub-Fund. Therefore, for the purpose of the Taxonomy Regulation, it should be noted that the investments underlying the Sub-Fund do not take into account the EU criteria for environmentally sustainable economic activities.

Investment Manager Amundi (UK) Limited.

Techniques and instruments

Please refer to the section More about Derivatives and Techniques for information regarding the maximum and expected proportions of the Sub-Fund's assets that may be subject to securities financing transactions and total return swaps.

Main Risks

See "Risk Descriptions" for more information. The Sub-Fund may involve above-average volatility and risk of loss.

- Contingent convertible bonds (Cocos)
- Counterparty
- Credit
- Currency
- Default
- Derivatives
- Emerging markets Hedging
- High Yield
- Interest rate

- Investment fund
- Leverage
- Liquidity
- Management
- Market
- MBS/ABS
- Operational
- Prepayment and extension
- Sustainable Investment
- Use of techniques and instruments

Risk management method Absolute VaR.

Expected gross leverage 1500%

For further information on leverage please see the section Management And Monitoring Of Global Risk Exposure

Planning Your Investment

See "Investing in the Sub-Funds" for more information.

Recommended for retail investors

- With a basic knowledge of investing in funds and no or limited experience of investing in the Sub-Fund or similar funds.
- Who understand the risk of losing some or all of the capital invested.
- Seeking to increase the value of their investment over the recommended holding period.

Recommended holding period 3 years.

Timing of transactions Requests received and accepted by 14:00 CET on a Business Day will ordinarily be processed at the NAV for that Valuation Day (D). Settlement occurs not later than D+3

Switching in/out Permitted (Group B).

Main Share Classes and Fees

| Class | Entry charge (Max) | Annual Distribution Fee | CDSC (Max) | Exit charge (Max) | Management Fee (Max) | Performance Fee (Max) | Administration Fee (Max) | Share Class | Management Fee (Max) |
|-------|--------------------------|-------------------------------|---------------|----------------------|-------------------------|--------------------------|-----------------------------|----------------|-------------------------|
| A | 4.50% | None | None | None | 1.00% | 15.00% | 0.23% | A2 | 1.20% |
| В | None | 1.00%5 | $4.00\%^{1}$ | None | 1.00% | 15.00% | 0.23% | | |
| С | None | 1.00%5 | $1.00\%^{2}$ | None | 1.00% | 15.00% | 0.23% | | |
| Е | 4.00% | None | None | None | 0.70% | 15.00% | 0.23% | E2 | 0.90% |
| F | None | None | None | None | 1.55% | 15.00% | 0.23% | F2 | 1.75% |
| G | 3.00% | 0.30% | None | None | 0.90% | 15.00% | 0.23% | G2 | 1.10% |
| I | None | None | None | None | 0.40% | 15.00% | 0.15% | I2 | 0.50% |
| J | None | None | None | None | 0.40% | 15.00% | 0.10% | J2 | 0.50% |
| M | None | None | None | None | 0.40% | 15.00% | 0.15% | M2 | 0.45% |
| P | None | None | None | None | 0.70% | 15.00% | 0.23% | P2 | 0.80% |
| R | None | None | None | None | 0.60% | 15.00% | 0.23% | R2 | 0.70% |
| T | None | 1.00%5 | $2.00\%^{3}$ | None | 1.00% | 15.00% | 0.23% | | |
| U | None | 1.00%5 | $3.00\%^{4}$ | None | 1.00% | 15.00% | 0.23% | | |

Share Classes A2, E2, F2, G2, I2, J2, M2, P2 and R2 Share Classes carry no performance fee and all charges other than management and performance fees remain as shown for the corresponding A, E, F, G, I, J, M, P and R Share Class.

Performance fee

Performance fee benchmark the Euro Short Term Rate Index (ESTER) + 0.75%.

Performance fee mechanism: ESMA compliant Performance Fee Mechanism. The Anniversary Date is 30 June. The very first performance observation period will start on 1 July 2022 and may not end before 30 June 2023.

For a complete list of share classes available, go to www.amundi.lu/amundi-funds.

¹Decreases yearly, reaching zero 4 years after investment. ²Zero after 1 year of investment. ³Decreases yearly, reaching zero 2 years after investment. ⁴Decreases yearly, reaching zero 3 years after investment. ⁵Applies until automatic switching (see page 280)

Global Macro Bonds & Currencies Low Vol

Objective and Investment Policy

Objective

To achieve a positive return in any type of market condition (absolute return strategy).

Investments

The Sub-Fund's performance comes mainly from investment allocation between various strategies applied on currencies and debt instruments (bonds and money market instruments) of issuers around the world. Investments may include mortgage-backed securities (MBS) and asset-backed securities (ABS).

Specifically, the Sub-Fund invests in debt instruments of any issuer. The Sub-Fund's exposure to MBSs and ABSs is limited to 20% of net assets. While complying with the above policies, the Sub-Fund may also invest in deposits and up to 10% of net assets in UCITS/UCIs.

There are no rating or currency constraints on these investments.

The Sub-Fund's exposure to contingent convertible bonds is limited to 10% of net assets.

Benchmark

The Sub-Fund is actively managed and uses the Euro Short Term Rate Index (ESTER) (the "Benchmark") a posteriori as an indicator for assessing the Sub-Fund's performance and, as regards the performance fee, as a benchmark used by relevant share classes, for calculating the performance fees. There are no constraints relative to any such Benchmark restraining portfolio construction

Derivatives

The Sub-Fund makes extensive use of derivatives to reduce various risks, for efficient portfolio management and as a way to gain exposure (long or short) to various assets, markets or other investment opportunities (including derivatives which focus on credit, interest rates, foreign exchange, and volatility).

Base currency EUR.

Management Process

The Sub-Fund integrates Sustainability Factors in its investment process and takes into account principal adverse impacts of investment decisions on Sustainability Factors as outlined in more detail in section "Sustainable Investing" of the Prospectus. The investment team uses a wide range of strategic and tactical positions, including arbitrage among volatility, credit, interest rate and currency markets, in assembling a highly diversified portfolio.

Given the Sub-Funds' investment focus, the investment manager of the Sub-Fund does not integrate a consideration of environmentally sustainable economic activities (as prescribed in the Taxonomy Regulation) into the investment process for the Sub-Fund. Therefore, for the purpose of the Taxonomy Regulation, it should be noted that the investments underlying the Sub-Fund do not take into account the EU criteria for environmentally sustainable economic activities.

Investment Manager Amundi (UK) Limited.

Techniques and instruments

Please refer to the section More about Derivatives and Techniques for information regarding the maximum and expected proportions of the Sub-Fund's assets that may be subject to securities financing transactions and total return swaps.

Main Risks

See "Risk Descriptions" for more information. The Sub-Fund may involve above-average volatility and risk of loss.

- Contingent convertible bonds (Cocos)
- Counterparty
- Credit
- Currency
- Default
- DerivativesEmerging markets
- Hedging
- Interest rate

- Investment fund
- Leverage
- Liquidity
- Management
- Market
- MBS/ABS
- Operational
- Prepayment and extension
- Sustainable Investment
- Use of techniques and instruments

Risk management method Absolute VaR.

Expected gross leverage 1000%

For further information on leverage please see the section Management And Monitoring Of Global Risk Exposure

Planning Your Investment

See "Investing in the Sub-Funds" for more information.

Recommended for retail investors

- With a basic knowledge of investing in funds and no or limited experience of investing in the Sub-Fund or similar funds.
- Who understand the risk of losing some or all of the capital invested
- Seeking to increase the value of their investment over the recommended holding period.

Recommended holding period 1 year.

Timing of transactions Requests received and accepted by 14:00 CET on a Business Day will ordinarily be processed at the NAV for that Valuation Day (D). Settlement occurs not later than D+3

Switching in/out Permitted (Group B).

Main Share Classes and Fees

| | | | Fees for Share | e Transactions | Annual Fees | | | | |
|----------------|----------|-------------------------------|----------------|----------------|------------------|----------------------|-------------|--|--|
| Share Class | Currency | Minimum Initial Investment | Purchase (max) | Switch (max) | Management (max) | Administration (max) | Performance | | |
| | | | | | | | | | |
| AE | EUR | _ | 4.50% | 1.00% | 0.50% | 0.30% | 15% | | |
| ΙE | EUR | USD 500,000 | 2.50% | 1.00% | 0.30% | 0.10% | 15% | | |
| RE | EUR | _ | 4.50% | 1.00% | 0.30% | 0.30% | 15% | | |

Performance fee

Reference for performance fee: the Euro Short Term Rate Index (ESTER). Fee applies only to share class performance that exceeds this reference.

Performance fee mechanism: ESMA compliant Performance Fee Mechanism. The Anniversary Date is 31 December. The very first performance observation period will start on 1 January 2022 and may not end before 31 December 2022.

Other share classes may be available. For a complete list, go to www.amundi.lu/amundi-funds

Absolute Return Forex

Objective and Investment Policy

Objective

To achieve a positive return in any type of market condition (absolute return strategy).

Investments

Although the Sub-Fund typically invests most of its assets in money market instruments and investment-grade bonds, its performance comes mainly from investment allocation between various currency arbitrage strategies. The aim is to capture value from the highly liquid and fluctuating foreign exchange market.

Specifically, the Sub-Fund invests at least 67% of assets in money market instruments and investment-grade bonds that are issued around the world and listed in OECD countries.

While complying with the above policies, the Sub-Fund may also invest in deposits and up to 10% of net assets in UCITS/UCIs.

There are no currency constraints on these investments.

Benchmark

The Sub-Fund is actively managed and uses the Euro Short Term Rate Index (ESTER) (the "Benchmark") a posteriori as an indicator for assessing the Sub-Fund's performance and, as regards the performance fee, as a benchmark used by relevant share classes, for calculating the performance fees. There are no constraints relative to the Benchmark restraining portfolio construction.

Derivatives

The Sub-Fund makes extensive use of derivatives to reduce various risks, for efficient portfolio management and as a way to gain exposure (long or short) to various assets, markets or other investment opportunities (including derivatives which focus on foreign exchange).

Base currency EUR.

Management Process

The Sub-Fund integrates Sustainability Factors in its investment process and takes into account principal adverse impacts of investment decisions on Sustainability Factors as outlined in more detail in section "Sustainable Investing" of the Prospectus. The investment team uses economic research and a combination of fundamental, technical and quantitative models on a 12-month horizon to identify investment opportunities on the foreign exchange market. The investment team then constructs a highly diversified portfolio using a wide range of currency exposure and implementing strategic and tactical positions, including arbitrage among credit, interest rate and currency markets.

Given the Sub-Funds' investment focus, the investment manager of the Sub-Fund does not integrate a consideration of environmentally sustainable economic activities (as prescribed in the Taxonomy Regulation) into the investment process for the Sub-Fund. Therefore, for the purpose of the Taxonomy Regulation, it should be noted that the investments underlying the Sub-Fund do not take into account the EU criteria for environmentally sustainable economic activities.

Investment Manager Amundi (UK) Limited.

Techniques and instruments

Please refer to the section More about Derivatives and Techniques for information regarding the maximum and expected proportions of the Sub-Fund's assets that may be subject to securities financing transactions and total return swaps.

Main Risks

See "Risk Descriptions" for more information. The Sub-Fund may involve above-average volatility and risk of loss.

- Counterparty
- Credit
- Currency
- Default
- DerivativesEmerging markets
- Hedging
- Interest rate

- Investment fund
- Leverage
- Liquidity
- Management
- Market
- Operational
- Prepayment and extension
- Sustainable Investment
- Use of techniques and instruments

Risk management method Absolute VaR.

Expected gross leverage 1200%.

For further information on leverage please see the section Management And Monitoring Of Global Risk Exposure

Planning Your Investment

See "Investing in the Sub-Funds" for more information.

Recommended for retail investors

- With a basic knowledge of investing in funds and no or limited experience of investing in the Sub-Fund or similar funds.
- Who understand the risk of losing some or all of the capital invested.
- Seeking to increase the value of their investment over the recommended holding period.

Recommended holding period 1 year.

Timing of transactions Requests received and accepted by 14:00 CET on a Business Day will ordinarily be processed at the NAV for that Valuation Day (D). Settlement occurs not later than D+3

Switching in/out Permitted (Group B).

Main Share Classes and Fees

| Class | Entry charge (Max) | Annual Distributio n Fee | CDSC (Max) | Exit charge (Max) | Management Fee (Max) | Performance Fee (Max) | Administration Fee (Max) | Share Class | Management Fee (Max) |
|-------|--------------------------|--------------------------------|---------------|----------------------|-------------------------|--------------------------|-----------------------------|----------------|-------------------------|
| A | 4.50% | None | None | None | 0.75% | 15.00% | 0.23% | A2 | 0.90% |
| В | None | $1.00\%^{5}$ | $4.00\%^{1}$ | None | 0.50% | 15.00% | 0.23% | | |
| C | None | 1.00%5 | $1.00\%^{2}$ | None | 0.50% | 15.00% | 0.23% | | |
| Е | 4.00% | None | None | None | 0.40% | 15.00% | 0.23% | E2 | 0.60% |
| F | None | None | None | None | 1.25% | 15.00% | 0.23% | F2 | 1.45% |
| G | 3.00% | 0.30% | None | None | 0.60% | 15.00% | 0.23% | G2 | 0.80% |
| I | None | None | None | None | 0.40% | 15.00% | 0.15% | I2 | 0.50% |
| J | None | None | None | None | 0.40% | 15.00% | 0.10% | J2 | 0.50% |
| M | None | None | None | None | 0.40% | 15.00% | 0.15% | M2 | 0.45% |
| P | None | None | None | None | 0.70% | 15.00% | 0.23% | P2 | 0.80% |
| R | None | None | None | None | 0.65% | 15.00% | 0.23% | R2 | 0.75% |
| T | None | $1.00\%^{5}$ | $2.00\%^{3}$ | None | 0.50% | 15.00% | 0.23% | | |
| U | None | 1.00%5 | $3.00\%^{4}$ | None | 0.50% | 15.00% | 0.23% | | |

Share Classes A2, E2, F2, G2, I2, J2, M2, P2 and R2 Share Classes carry no performance fee and all charges other than management and performance fees remain as shown for the corresponding A, E, F, G, I, J, M, P and R Share Class.

Performance fee

Performance fee benchmark the Euro Short Term Rate Index (ESTER) + 0,5%.

Performance fee mechanism: ESMA compliant Performance Fee Mechanism. The Anniversary Date is 30 June. The very first performance observation period will start on 1 July 2022 and may not end before 30 June 2023.

For a complete list of share classes available, go to www.amundi.lu/amundi-funds.

¹Decreases yearly, reaching zero 4 years after investment. ²Zero after 1 year of investment. ³Decreases yearly, reaching zero 2 years after investment. ⁴Decreases yearly, reaching zero 3 years after investment. ⁵Applies until automatic switching (see page 280)

Multi-Strategy Growth

Objective and Investment Policy

Objective

Seeks to achieve a positive return in excess of cash over a full market cycle and the recommended holding period, while achieving an ESG score greater than that of its investment universe.

Benchmark

Euro Short Term Rate (ESTER) Index. Used for performance comparison.

Porfolio holdings

The sub-fund is actively managed. It invests in a range of asset classes, such as equities, corporate and government bonds, convertible bonds and money market instruments. The sub-fund may invest anywhere in the world, including emerging markets. These investments are mainly denominated in USD, JPY and European currencies, including the EUR. Some of these investments may be below investment grade.

Specifically, the sub-fund invests in the above and following asset classes up to the stated percentages of net assets:

- small cap equities: 50%

- convertible bonds: 25%

- Chinese securities (via Stock Connect, QFI license, CIBM or Bond Connect): 20%

- commodity-linked instruments: 20%

- equity-linked instruments: 20%

- perpetual bonds: 20%

- asset- and mortgage-backed securities (ABSs/MBSs): 10%

- contingent convertible bonds (CoCos): 10%

- real estate investment trusts (REITs): 10%

- UCITS/UCIs: 10%

The sub-fund may invest in emerging markets and below investment grade assets, each up to 50% of net asset. Subordinated bonds may represent up to 30% of net assets.

The sub-fund may or may not hedge currency risk at portfolio level, at the discretion of the investment manager.

Derivatives and techniques

The sub-fund uses derivatives to reduce various risks (hedging), manage the portfolio more efficiently, and gain exposure (long or short) to various assets, markets or other investment opportunities such as credit, equities, interest rates, foreign exchange and inflation.

The sub-fund intends to use total return swaps and securities financing transactions (see "More about Derivatives and Techniques" section).

Base currency EUR

Management Process

Strategy

In actively managing the sub-fund, the investment manager uses macroeconomic and market analysis to build a macro strategy portfolio that is not correlated to any market (top-down approach). The manager seeks to generate further returns by taking long, short or a combination of long and short positions on various types of asset classes.

The investment manager is not constrained by the benchmark for the construction of the portfolio and makes its own investment decisions.

Sustainability approach

In seeking to outperform the investment universe for environmental, social or governance (ESG) characteristics, the investment manager integrates sustainability risks and opportunities in the investment process. This includes favouring issuers with comparatively higher ESG scores and limiting or prohibiting exposure to issuers with certain controversial behaviors or products.

The sub-fund promotes ESG characteristics pursuant to Article 8 of the Disclosure Regulation.

For more information, see the "Sustainable Investing–Taxonomy Regulation" section and the sub-fund's ESG/sustainability annex.

Investment Manager Amundi SGR S.p.A

Main Risks

See "Risk Descriptions" for more information.

Commodity-related investments

 Contingent convertible bonds (Cocos)

Counterparty

· Country risk -- China

Credit

Currency

DefaultDerivatives

Emerging markets

Equity

Hedging

High yield

Interest rate

Investment fund

Leverage

Liquidity

Management

Market

MBS/ABS

Operational

Prepayment and extension

Sustainable Investment

 Use of techniques and instruments

Risk management method Absolute VaR.

Expected gross leverage 1500%.

For further information on leverage please see the section Management And Monitoring Of Global Risk Exposure

Planning Your Investment

See "Investing in the Sub-Funds" for more information.

Recommended for retail investors

- With a basic knowledge of investing in funds and no or limited experience of investing in the Sub-Fund or similar funds.
- Who understand the risk of losing some or all of the capital invested.
- Seeking to increase the value of their investment over the recommended holding period.

Recommended holding period 5 years.

Timing of transactions Requests received and accepted by 14:00 CET on a Business Day will ordinarily be processed at the NAV for that Valuation Day (D). Settlement occurs not later than D+3

Switching in/out Permitted (Group A).

Main Share Classes and Fees

| Class | Entry charge (Max) | Annual Distribution Fee | CDSC (Max) | Exit charge (Max) | Management Fee (Max) | Performance Fee (Max) | Administration Fee (Max) | Share Class | Management Fee (Max) |
|-------|-----------------------|-------------------------------|---------------|----------------------|-------------------------|--------------------------|-----------------------------|----------------|-------------------------|
| A | 4.50% | None | None | None | 1.30% | 15.00% | 0.23% | A2 | 1.60% |
| В | None | 1.00%5 | $4.00\%^{1}$ | None | 1.30% | 15.00% | 0.23% | | |
| С | None | 1.00%5 | $1.00\%^{2}$ | None | 1.30% | 15.00% | 0.23% | | |
| Е | 4.00% | None | None | None | 1.00% | 15.00% | 0.23% | E2 | 1.20% |
| F | None | None | None | None | 1.85% | 15.00% | 0.23% | F2 | 2.05% |
| G | 3.00% | 0.30% | None | None | 1.20% | 15.00% | 0.23% | G2 | 1.40% |
| I | None | None | None | None | 0.60% | 15.00% | 0.15% | I2 | 0.70% |
| J | None | None | None | None | 0.60% | 15.00% | 0.10% | J2 | 0.70% |
| M | None | None | None | None | 0.55% | 15.00% | 0.15% | M2 | 0.60% |
| P | None | None | None | None | 0.85% | 15.00% | 0.23% | P2 | 0.95% |
| R | None | None | None | None | 0.75% | 15.00% | 0.23% | R2 | 0.90% |
| T | None | $1.00\%^{5}$ | $2.00\%^{3}$ | None | 1.30% | 15.00% | 0.23% | | |
| U | None | 1.00%5 | $3.00\%^{4}$ | None | 1.30% | 15.00% | 0.23% | | |

Share Classes A2, E2, F2, G2, I2, J2, M2, P2 and R2 Share Classes carry no performance fee and all charges other than management and performance fees remain as shown for the corresponding A, E, F, G, I, J, M, P and R Share Class.

Performance fee

Performance fee benchmark Euro Short Term Rate Index (ESTER) + 1.5%.

Performance fee mechanism: ESMA compliant Performance Fee Mechanism. The Anniversary Date is 30 June. Exceptionally, the very first performance observation period will start on 1 February 2022 and may not end before 30 June 2023.

For a complete list of share classes available, go to www.amundi.lu/amundi-funds.

¹Decreases yearly, reaching zero 4 years after investment. ²Zero after 1 year of investment. ³Decreases yearly, reaching zero 2 years after investment.

⁴Decreases yearly, reaching zero 3 years after investment. ⁵Applies until automatic switching (see page 280)

Volatility Euro

Objective and Investment Policy

Objective

To achieve a positive return in any type of market condition (absolute return strategy).

Investments

Although the Sub-Fund typically invests most of its assets in money market instruments, its performance comes mainly from investments in Eurozone equity volatility derivatives. The prices of these derivatives vary depending on the anticipated volatility of Eurozone equity markets (volatility measures the dispersion of an asset's returns around its average return).

Specifically, the Sub-Fund invests in exchange-traded options on the Euro Stoxx 50 index that have a one-year average maturity. Any assets that remain uninvested after the Sub-Fund has reached its target volatility exposure are invested in money market instruments. The Sub-Fund may invest up to 100% of net assets in these liquid investments.

While complying with the above policies, the Sub-Fund may also invest up to 10% of net assets in UCITS/UCIs.

Benchmark

The Sub-Fund is actively managed and seeks to outperform (after applicable fees) the the Euro Short Term Rate Index (ESTER) Index + 3% per annum, (the "Benchmark") over the recommended holding period, while offering controlled risk exposure. The Sub-Fund uses the Benchmark a posteriori as an indicator for assessing the Sub-Fund's performance and, as regards the performance fee, as a benchmark used by relevant share classes, for calculating the performance fees. There are no constraints relative to any such Benchmark restraining portfolio construction.

Derivatives

The Sub-Fund makes extensive use of derivatives to reduce various risks, for efficient portfolio management and as a way to gain exposure (long or short) to various assets, markets or other investment opportunities (including derivatives which focus on equities, interest rates, foreign exchange and dividend).

Base currency EUR.

Management Process

The Sub-Fund integrates Sustainability Factors in its investment process and takes into account principal adverse impacts of investment decisions on Sustainability Factors as outlined in more detail in section "Sustainable Investing" of the Prospectus. The investment team analyses market volatility patterns to determine the direction and extent of its volatility exposure: positive exposure when volatility is low and anticipated to rise, negative exposure when volatility is high and anticipated to decline. It also seeks to benefit from short term fluctuations of volatility ("volatility of the volatility").

Given the Sub-Funds' investment focus, the investment manager of the Sub-Fund does not integrate a consideration of environmentally sustainable economic activities (as prescribed in the Taxonomy Regulation) into the investment process for the Sub-Fund. Therefore, for the purpose of the Taxonomy Regulation, it should be noted that the investments underlying the Sub-Fund do not take into account the EU criteria for environmentally sustainable economic activities.

Investment Manager Amundi Asset Management.

Techniques and instruments

Please refer to the section More about Derivatives and Techniques for information regarding the maximum and expected proportions of the Sub-Fund's assets that may be subject to securities financing transactions and total return swaps.

Main Risks

See "Risk Descriptions" for more information. The Sub-Fund may involve above-average volatility and risk of loss.

- Counterparty
- Credit
- Default
- Derivatives
- Equity
- Hedging
- Interest rate

- Investment fund
- Leverage
- Liquidity
- Management
- Market
- Operational
- Sustainable Investment
- Volatility
- Use of techniques and instruments

Risk management method Absolute VaR.

Expected gross leverage 950%.

For further information on leverage please see the section Management And Monitoring Of Global Risk Exposure

Planning Your Investment

See "Investing in the Sub-Funds" for more information.

Recommended for retail investors

- With a basic knowledge of investing in funds and no or limited experience of investing in the Sub-Fund or similar funds.
- Who understand the risk of losing some or all of the capital invested.
- Seeking to increase the value of their investment over the recommended holding period.

Recommended holding period 3 years.

Timing of transactions Requests received and accepted by 14:00 CET on a Business Day will ordinarily be processed at the NAV for that Valuation Day (D). Settlement occurs not later than D+3

Switching in/out Permitted (Group B).

Main Share Classes and Fees

| Class | Entry charge (Max) | Annual Distributio n Fee | CDSC (Max) | Exit charge (Max) | Management Fee (Max) | Performance Fee (Max) | Administration Fee (Max) | Share Class | Management Fee (Max) |
|-------|--------------------------|--------------------------------|---------------|----------------------|-------------------------|--------------------------|-----------------------------|----------------|-------------------------|
| A | 4.50% | None | None | None | 1.20% | 20.00% | 0.23% | A2 | 1.35% |
| В | None | $1.00\%^{5}$ | $4.00\%^{1}$ | None | 1.20% | 20.00% | 0.23% | | |
| C | None | $1.00\%^{5}$ | $1.00\%^{2}$ | None | 1.20% | 20.00% | 0.23% | | |
| Е | 4.00% | None | None | None | 1.10% | 20.00% | 0.23% | E2 | 1.30% |
| F | None | None | None | None | 1.95% | 20.00% | 0.23% | F2 | 2.15% |
| G | 3.00% | 0.30% | None | None | 1.30% | 20.00% | 0.23% | G2 | 1.50% |
| I | None | None | None | None | 070% | 20.00% | 0.15% | I2 | 0.80% |
| J | None | None | None | None | 0.70% | 20.00% | 0.10% | J2 | 0.80% |
| M | None | None | None | None | 0.70% | 20.00% | 0.15% | M2 | 0.75% |
| P | None | None | None | None | 0.80% | 20.00% | 0.23% | P2 | 0.90% |
| R | None | None | None | None | 0.70% | 20.00% | 0.23% | R2 | 0.80% |
| T | None | $1.00\%^{5}$ | $2.00\%^{3}$ | None | 1.20% | 20.00% | 0.23% | | |
| U | None | $1.00\%^{5}$ | $3.00\%^{4}$ | None | 1.20% | 20.00% | 0.23% | | |

Share Classes A2, E2, F2, G2, I2, J2, M2, P2 and R2 Share Classes carry no performance fee and all charges other than management and performance fees remain as shown for the corresponding A, E, F, G, I, J, M, P and R Share Class.

Performance fee

Performance fee benchmark: Euro Short Term Rate Index (ESTER) + 3.00%.

Performance fee mechanism: ESMA compliant Performance Fee Mechanism. The Anniversary Date is 31 December. Exceptionally, the very first performance observation period started on 1 November 2021 and may not end before 31 December 2022.

For a complete list of share classes available, go to www.amundi.lu/amundi-funds

¹Decreases yearly, reaching zero 4 years after investment. ²Zero after 1 year of investment. ³Decreases yearly, reaching zero 2 years after investment.

⁴Decreases yearly, reaching zero 3 years after investment. ⁵Applies until automatic switching (see page 280)

Volatility World

Objective and Investment Policy

Objective

To achieve a positive return in any type of market condition (absolute return strategy).

Investments

Although the Sub-Fund typically invests most of its assets in money market instruments, its performance comes mainly from investments in US, Eurozone and Asian equity volatility derivatives. The prices of these derivatives vary depending on the anticipated volatility of equity markets in those three geographic areas (volatility measures the dispersion of an asset's returns around its average).

Specifically, the Sub-Fund invests in exchange-traded options and variance swaps on indices of the United States, the Eurozone and Asia that have a one-year average maturity. Any assets that remain uninvested after the Sub-Fund has reached its target volatility exposure are invested in money market instruments. The Sub-Fund may invest up to 100% of net assets in these liquid investments.

While complying with the above policies, the Sub-Fund may also invest up to 10% of net assets in UCITS/UCIs.

Benchmark

The Sub-Fund is actively managed and seeks to outperform (after applicable fees) the Secured Overnight Financing Rate (SOFR) + 3 % Index per annum (the "Benchmark") over the recommended holding period, while offering controlled risk exposure. The Sub-Fund uses the Benchmark a posteriori as an indicator for assessing the Sub-Fund's performance and, as regards the performance fee, as a benchmark used by relevant share classes, for calculating the performance fees. There are no constraints relative to any such Benchmark restraining portfolio construction.

Derivatives

The Sub-Fund makes extensive use of derivatives to reduce various risks, for efficient portfolio management and as a way to gain exposure (long or short) to various assets, markets or other investment opportunities (including derivatives which focus on, equities, interest rates, foreign exchange and dividend).

Base currency USD.

Management Process

The Sub-Fund integrates Sustainability Factors in its investment process and takes into account principal adverse impacts of investment decisions on Sustainability Factors as outlined in more detail in section "Sustainable Investing" of the Prospectus. The investment team analyses market volatility patterns to determine the direction and extent of its volatility exposure: positive exposure when volatility is low and anticipated to rise, negative exposure when volatility is high and anticipated to decline. It also seeks to benefit from short term fluctuations of volatility ("volatility of the volatility").

Given the Sub-Funds' investment focus, the investment manager of the Sub-Fund does not integrate a consideration of environmentally sustainable economic activities (as prescribed in the Taxonomy Regulation) into the investment process for the Sub-Fund. Therefore, for the purpose of the Taxonomy Regulation, it should be noted that the investments underlying the Sub-Fund do not take into account the EU criteria for environmentally sustainable economic activities.

Investment Manager Amundi Asset Management.

Sub-Investment Manager Partially delegated to Amundi Japan Ltd.

Techniques and instruments

Please refer to the section More about Derivatives and Techniques for information regarding the maximum and expected proportions of the Sub-Fund's assets that may be subject to securities financing transactions and total return swaps.

Main Risks

See "Risk Descriptions" for more information. The Sub-Fund may involve above-average volatility and risk of loss.

- Counterpart
- Credit
- Currency
- Default
- Derivatives
- Emerging markets
- Equity
- Hedging

- Interest rate
- Investment fund
- Leverage
- Liquidity
- Management
- Market
- Operational
- Sustainable Investment
- Volatility
- Use of techniques and instruments

Risk management method Absolute VaR.

Expected gross leverage 1200%.

For further information on leverage please see the section Management And Monitoring Of Global Risk Exposure

Planning Your Investment

See "Investing in the Sub-Funds" for more information.

Recommended for retail investors

- With a basic knowledge of investing in funds and no or limited experience of investing in the Sub-Fund or similar funds.
- Who understand the risk of losing some or all of the capital invested.
- Seeking to increase the value of their investment over the recommended holding period.

Recommended holding period 3 years.

Timing of transactions Requests received and accepted by 14:00 CET on a Business Day will ordinarily be processed at the NAV for that Valuation Day (D). Settlement occurs not later than D+3

Switching in/out Permitted (Group B).

Main Share Classes and Fees

| Class | Entry charge (Max) | Annual Distributio n Fee | CDSC (Max) | Exit charge (Max) | Management Fee (Max) | Performance Fee (Max) | Administration Fee (Max) | Share Class | Management Fee (Max) |
|-------|--------------------|--------------------------------|---------------|----------------------|-------------------------|--------------------------|-----------------------------|----------------|-------------------------|
| A | 4.50% | None | None | None | 1.20% | 20.00% | 0.23% | A2 | 1.35% |
| В | None | $1.00\%^{5}$ | $4.00\%^{1}$ | None | 1.20% | 20.00% | 0.23% | | |
| C | None | $1.00\%^{5}$ | $1.00\%^{2}$ | None | 1.20% | 20.00% | 0.23% | | |
| Е | 4.00% | None | None | None | 1.10% | 20.00% | 0.23% | E2 | 1.30% |
| F | None | None | None | None | 1.95% | 20.00% | 0.23% | F2 | 2.15% |
| G | 3.00% | 0.30% | None | None | 1.30% | 20.00% | 0.23% | G2 | 1.50% |
| I | None | None | None | None | 0.70% | 20.00% | 0.15% | I2 | 0.80% |
| J | None | None | None | None | 0.70% | 20.00% | 0.10% | J2 | 0.80% |
| M | None | None | None | None | 0.70% | 20.00% | 0.15% | M2 | 0.75% |
| P | None | None | None | None | 0.80% | 20.00% | 0.23% | P2 | 0.90% |
| R | None | None | None | None | 0.70% | 20.00% | 0.23% | R2 | 0.80% |
| T | None | 1.00%5 | $2.00\%^{3}$ | None | 1.20% | 20.00% | 0.23% | | |
| U | None | $1.00\%^{5}$ | $3.00\%^{4}$ | None | 1.20% | 20.00% | 0.23% | | |

Share Classes A2, E2, F2, G2, I2, J2, M2, P2 and R2 Share Classes carry no performance fee and all charges other than management and performance fees remain as shown for the corresponding A, E, F, G, I, J, M, P and R Share Class.

Performance fee

Performance fee benchmark Secured Overnight Financing Rate (SOFR) + 3.00%.

Performance fee mechanism: ESMA compliant Performance Fee Mechanism. The Anniversary Date is 31 December. Exceptionally, the very first performance observation period started on 1 November 2021 and may not end before 31 December 2022.

For a complete list of share classes available, go to www.amundi.lu/amundi-funds.

¹Decreases yearly, reaching zero 4 years after investment. ²Zero after 1 year of investment. ³Decreases yearly, reaching zero 2 years after investment. ⁴Decreases yearly, reaching zero 3 years after investment. ⁵Applies until automatic switching (see page 280)

Protect 90

Objective and Investment Policy

Objective

To provide a participation in financial markets evolution while also providing permanent partial protection of your investment over the recommended holding period. Specifically, the sub-fund is designed to ensure that its share price does not fall below the Floor NAV. The Floor NAV is equal to 90% of the highest NAV reached since the last business day of the preceding month of April.

Investments

The Sub-Fund is a financial product that promotes ESG characteristics pursuant to Article 8 of the Disclosure Regulation.

The Sub-Fund invests around the world in all types of asset classes, allocating between a growth component (diversified higher risk investments) and a conservative component (lower risk investments).

Specifically, the Sub-Fund may invest between 0% and 100% of net assets in equities, bonds, convertible bonds, deposits and money market instruments, and in UCITS/UCIs that may be exposed to a broad range of asset classes, including those named above as well as currencies, emerging markets securities, commodities, real estate, etc.

The Sub-Fund may invest up to 30% of net assets in below investment-grade bonds (high-yield bonds).

A significant drop in the markets, either abrupt or normal, could lead to a decrease, or even the disappearance of the allocation to the growth component in favour of the conservative component. The sub-fund is then said to be "cash-locked", and may remain as such until the next 1st business day of May, when the protection level is reset and the exposure to growth component may be rebuilt.

Benchmark

The Sub-Fund is actively managed, is not managed in reference to a benchmark.

Derivatives

The Sub-Fund makes use of derivatives to reduce various risks, for efficient portfolio management and as a way to gain exposure (long or short) to various assets, markets or other investment opportunities (including derivatives which focus on credit, equities, interest rates, and foreign exchange).

Base currency EUR.

Protection feature

Sub-Fund shareholders benefit from a daily protection of the Floor NAV regardless of their subscription date.

When the protection feature is triggered, the board requests the guarantor to pay to the Sub-Fund the relevant amount due. In the event of a change in laws and regulations (such as new financial or tax obligations for the Sub-Fund or the guarantor), the guarantor is entitled to decrease the relevant amount due in proportion to the decrease of the NAV per share. In such a case, shareholders will be duly informed.

For the determination of the Floor NAV, calculations are rounded down to the second decimal.

The protection is granted by the guarantor to the Sub-Fund and provided for a renewed contract period of five years (beginning from 2 May 2023). This protection subsequently renews automatically for 1-year contract periods. The guarantor can cease offering the protection feature under any of the following circumstances:

- at the end of any contract period with a 3-month notice
- upon a change of investment manager or investment policy that does not receive the prior consent of the guarantor
- upon liquidation of the Sub-Fund

In case of termination or change of the protection feature, shareholders will receive at least one month's advance notice, during which they are able to redeem shares while the protection feature is still in place. In case of liquidation, shareholders are able to redeem shares while still benefiting from the protection feature until the effective liquidation of the Sub-Fund.

Management Process

The investment team pursues a dynamic capital-preservation strategy, in which assets are reallocated constantly between the growth component and the conservative component, depending on the investment team's analysis of market factors.

Further, the Sub-Fund seeks to achieve an ESG score of its portfolio greater than that of its investment universe.

For more information, see the "Sustainable Investing–Taxonomy Regulation" section and the sub-fund's ESG/sustainability annex.

Investment Manager Amundi Asset Management.

Guarantor Amundi S.A.

Techniques and instruments

Please refer to the section More about Derivatives and Techniques for information regarding the maximum and expected proportions of the Sub-Fund's assets that may be subject to securities financing transactions and total return swaps.

Main Risks

See "Risk Descriptions" for more information.

- Counterparty
- Credit
- Currency
- Default
- Defensive stance
- Derivatives
- Emerging markets
- Equity
- Guarantee limitations

- Hedging
- Interest rate
- Investment fund
- Leverage
- Liquidity
- Management
- Market
- Operational
- Prepayment and extension
- Sustainable Investment
- Use of techniques and instruments

Risk management method Commitment.

Planning Your Investment

See "Investing in the Sub-Funds" for more information.

Recommended for retail investors

- With a basic knowledge of investing in funds and no or limited experience of investing in the Sub-Fund or similar funds.
- Who understand the risk of losing some or all of the capital invested.
- Seeking to preserve some or all of the capital invested over the recommended holding period.

Recommended holding period 3 years.

Timing of transactions Requests received and accepted by 14:00 CET on a Business Day will ordinarily be processed at the NAV for that Valuation Day (D). Settlement occurs not later than D+3.

Switching in/out Permitted (Group B).

Main Share Classes and Fees

| Class | Entry charge (Max) | Annual Distributio n Fee | CDSC (Max) | Exit charge (Max) | Management Fee (Max) | Performance Fee (Max) | Administration Fee (Max) |
|-------|-----------------------|--------------------------------|---------------|----------------------|-------------------------|--------------------------|-----------------------------|
| A2 | 4.50% | None | None | None | 1.10% | None | 0.27% |
| G2 | 3.00% | 0.00% | None | None | 1.10% | None | 0.27% |

The Sub-Fund supports indirect fees that amounts maximum 0,50%, as charged by underlying UCITS/UCIs or master funds, as applicable For a complete list of share classes available, go to www.amundi.lu/amundi-funds.

Cash EUR

Type of Money Market Sub-Fund

The Sub-Fund qualifies as a standard variable net asset value MMF Sub-Fund under the MMF Regulation.

Objective and Investment Policy

Objective

To offer returns in line with money markets rates.

Investments

The Sub-Fund is a financial product that promotes ESG characteristics pursuant to Article 8 of the Disclosure Regulation.

The Sub-Fund invests in short term assets and, more precisely, mainly in money market instruments that are denominated in euro or hedged against the euro.

Specifically, the Sub-Fund invests at least 67% of assets in money market instruments (including ABCPs). The Sub-Fund maintains within its portfolio a WAM of 90 days or less.

The Sub-Fund does not invest more than 30% of assets in money market instruments issued or guaranteed by any nation, public local authority within the EU, or an international body to which at least one EU member belongs.

The Sub-Fund may invest up to 10% of net assets in units/shares of other MMFs.

Benchmark

The Sub-Fund is actively managed and seeks to achieve a stable performance in line with the Euribor 3-month rate (the "Benchmark"). The Sub-Fund may use the Benchmark a posteriori as an indicator for assessing the Sub-Fund's performance. There are no constraints relative to the Benchmark restraining portfolio construction.

Derivatives

The Sub-Fund may use derivatives for hedging purposes.

Base currency EUR.

Management Process

The investment team uses both technical and fundamental analysis, including credit analysis, to select issuers and short term private securities (bottom-up) while constructing a high quality portfolio with a strong focus on liquidity and risk management.

Further, the Sub-Fund seeks to achieve an ESG score of its portfolio greater than that of its investment universe.

For more information, see the "Sustainable Investing-Taxonomy Regulation" section and the sub-fund's ESG/sustainability annex.

Investment Manager Amundi Asset Management.

Techniques and instruments

Please refer to the section More about Derivatives and Techniques for information regarding the maximum and expected proportions of the Sub-Fund's assets that may be subject to securities financing transactions and total return swaps.

Main Risks

See "Risk Descriptions" for more information. The Sub-Fund may involve above-average volatility and risk of loss.

- Counterparty
- Credit
- Default
- Derivatives
- Sustainable Investment
- Hedging Interest rate

- Investment fund
- Low interest rate
- Liquidity
- Management
- Market
- Money Market Fund
- Operational
- Use of techniques and instruments

Risk management method Commitment.

Rating The Fund has not solicited an external credit rating for the Sub-Fund

Planning Your Investment

See "Investing in the Sub-Funds" for more information.

Recommended for retail investors

- With a basic knowledge of investing in funds and no or limited experience of investing in the Sub-Fund or similar funds.
- Seeking to preserve some or all of the capital invested over the recommended holding period.

Recommended holding period 1 day to 3 months.

Timing of transactions Requests received and accepted by 14:00 CET on a Business Day will ordinarily be processed at the NAV for that Valuation Day (D). Settlement occurs not later than D+3

Switching in/out Permitted (Group B).

Main Share Classes and Fees

| Class | Entry charge (Max) | Annual Distribution Fee | CDSC (Max) | Exit charge (Max) | Management Fee(Max) | Performance Fee (Max) | Administration Fee (Max) |
|-------|-----------------------|-------------------------------|---------------|-------------------------|------------------------|--------------------------|-----------------------------|
| A2 | 4,50% | None | None | None | 0.75% | None | 0.15% |
| В | None | $1.00\%^{5}$ | $4.00\%^{1}$ | None | 0.75% | None | 0.15% |
| C | None | $1.00\%^{5}$ | $1.00\%^{2}$ | None | 0.75% | None | 0.15% |
| F2 | None | None | None | None | 0.60% | None | 0.15% |
| G2 | 3,00% | None | None | None | 0.50% | None | 0.15% |
| 12 | None | None | None | None | 0.40% | None | 0.15% |
| J2 | None | None | None | None | 0.40% | None | 0.10% |
| M2 | None | None | None | None | 0.20% | None | 0.15% |
| P2 | None | None | None | None | 0.75% | None | 0.15% |
| R2 | None | None | None | None | 0.75% | None | 0.15% |
| Т | None | $1.00\%^{5}$ | $2.00\%^{3}$ | None | 0.75% | None | 0.15% |
| U | None | 1.00%5 | 3.00%4 | None | 0.75% | None | 0.15% |

¹Decreases yearly, reaching zero 4 years after investment. ²Zero after 1 year of investment. ³Decreases yearly, reaching zero 2 years after investment.

For a complete list of share classes available, go to www.amundi.lu/amundi-funds.

⁴Decreases yearly, reaching zero 3 years after investment. ⁵Applies until automatic switching (see page 280)

Cash USD

Type of Money Market Sub-Fund

The Sub-Fund qualifies as a standard variable net asset value MMF Sub-Fund under the MMF Regulation.

Objective and Investment Policy

Objective

To offer returns in line with money markets rates.

Investments

The Sub-Fund is a financial product that promotes ESG characteristics pursuant to Article 8 of the Disclosure Regulation. The Sub-Fund invests in short term assets and, more precisely, mainly in money market instruments that are denominated in US dollar or hedged against the US dollar.

Specifically, the Sub-Fund invests at least 67% of assets in money market instruments (including ABCPs). The Sub-Fund maintains within its portfolio a WAM of 90 days or less.

The Sub-Fund does not invest more than 30% of assets in money market instruments issued or guaranteed by any nation, public local authority within the EU, or an international body to which at least one EU member belongs.

The Sub-Fund may invest up to 10% of net assets in units/shares of other MMFs.

Benchmark

The Sub-Fund is actively managed and seeks to achieve a stable performance in line with the Compounded Effective Federal Funds Rate Index (the "Benchmark" 15). The Sub-Fund may use the Benchmark a posteriori as an indicator for assessing the Sub-Fund's performance. There are no constraints relative to the Benchmark restraining portfolio construction.

Derivatives

The Sub-Fund may use derivatives for hedging purposes.

Base currency USD.

Management Process

The investment team uses both technical and fundamental analysis, including credit analysis, to select issuers and short term private securities (bottom-up) while constructing a high quality portfolio with a strong focus on liquidity and risk management.

Further, the Sub-Fund seeks to achieve an ESG score of its portfolio greater than that of its investment universe.

For more information, see the "Sustainable Investing-Taxonomy Regulation" section and the sub-fund's ESG/sustainability annex

Investment Manager Amundi Asset Management.

Techniques and instruments

Please refer to the section More about Derivatives and Techniques for information regarding the maximum and expected proportions of the Sub-Fund's assets that may be subject to securities financing transactions and total return swaps.

Main Risks

See "Risk Descriptions" for more information. The Sub-Fund may involve above-average volatility and risk of loss.

- Counterparty
- Credit
- Default
- Derivatives
- Sustainable Investment
- Hedging
- Interest rate
- Investment fund

- Low interest rate
- Liquidity
- Management
- Market
- Money Market Fund
- Operational
- Use of techniques and instruments

Risk management method Commitment.

Rating

The Sub-Fund is rated A/f S1 by Fitch, further to a rating solicited and financed by the Investment Manager.

Planning Your Investment

See "Investing in the Sub-Funds" for more information.

Recommended for retail investors

- With a basic knowledge of investing in funds and no or limited experience of investing in the Sub-Fund or similar funds.
- Seeking to preserve some or all of the capital invested over the recommended holding period.

Recommended holding period 1 day to 3 months.

Timing of transactions Requests received and accepted by 14:00 CET on a Business Day will ordinarily be processed at the NAV for that Valuation Day (D). Settlement occurs not later than D+3

Switching in/out Permitted (group C).

Main Share Classes and Fees

| Class | Entry charge (Max) | Annual Distribution Fee | CDSC (Max) | Exit charge (Max) | Management Fee(Max) | Performance Fee (Max) | Administration Fee (Max) |
|-------|-----------------------|-------------------------------|---------------|-------------------------|------------------------|--------------------------|-----------------------------|
| A2 | 4,50% | None | None | None | 0.75% | None | 0.15% |
| В | None | 1.00%5 | $4.00\%^{1}$ | None | 0.75% | None | 0.15% |
| С | None | 1.00%5 | $1.00\%^{2}$ | None | 0.75% | None | 0.15% |
| F2 | None | None | None | None | 0.60% | None | 0.15% |
| G2 | 3,00% | None | None | None | 0.50% | None | 0.15% |
| 12 | None | None | None | None | 0.40% | None | 0.15% |
| J2 | None | None | None | None | 0.40% | None | 0.10% |
| M2 | None | None | None | None | 0.20% | None | 0.15% |
| P2 | None | None | None | None | 0.75% | None | 0.15% |
| R2 | None | None | None | None | 0.75% | None | 0.15% |
| Т | None | 1.00%5 | $2.00\%^{3}$ | None | 0.75% | None | 0.15% |
| U | None | 1.00%5 | $3.00\%^{4}$ | None | 0.75% | None | 0.15% |

¹Decreases yearly, reaching zero 4 years after investment. ²Zero after 1 year of investment. ³Decreases yearly, reaching zero 2 years after investment.

⁴Decreases yearly, reaching zero 3 years after investment. ⁵Applies until automatic switching (see page 280) For a complete list of share classes available, go to www.amundi.lu/amundi-funds.

NOTES ON SUB-FUND COSTS

General The charges you pay as an investor in the sub-fund go to cover sub-fund operating costs, including marketing and distribution costs. These ongoing charges reduce the performance of your investment.

One-off charges taken before or after you invest. These are deducted from your investment or your redemption proceeds, and are paid to sales agents and authorised intermediaries. The fees shown are maximums. To find out the actual fee for a transaction, contact your financial adviser or the transfer agent (see page 291).

Charges taken from the sub-fund over a year These charges are the same for all shareholders of a given share class.

Performance fee This fee is charged only when a share class of a sub-fund outperforms its stated performance fee reference indicator over the performance fee measurement period (and, in the case of Class A3 Shares, higher than their respective High Water Mark). The fee is equal to the performance fee percentage (as stated for each sub-fund and share class) multiplied by the amount of the outperformance.

The reference indicator is, in principle, a replica of the fund except that its portfolio performance is equal to the benchmark performance over the performance fee measurement period.

A High Water Mark is defined as the highest NAV per Share in any preceding period in respect of which a performance fee for the relevant Share was calculated and paid.

The following performance fee mechanism applies:

The ESMA Performance Fee Mechanism (benchmark model)

The calculation of performance fees applies to each concerned share class and on each NAV calculation date. The calculation is based on the comparison (hereafter the "Comparison") between:

- The NAV of each relevant share class (before deduction of the performance fee) and;
- the reference asset (hereafter the "Reference Asset") which represents and replicates the NAV of the relevant share class (before deduction of the performance fee) at the first day of the performance observation period, adjusted by subscriptions/redemptions at each valuation, to which the performance fees benchmark (as stated for each sub-fund and share class) is applied.

As from the date stated in any sub-fund's supplement, the Comparison is carried out over a performance observation period of five years maximum, the anniversary date of which corresponds to the day of the last NAV of the month as stated in the sub-fund description (hereafter the "Anniversary Date"). Any new share class may have a first performance observation period that starts on a specific date as further indicated in any sub-fund description or in https://www.amundi.lu/retail/Local-Content/Footer/Quick-Links/Regulatory-information/Amundi-Funds.

During the life of the share class, a new performance observation period of maximum 5 years starts:

- in the event of payment of the Performance Fees accruals on an Anniversary Date;
- in the event of cumulative underperformance observed at the end of a 5 year period. In this case, any underperformance of more than 5 years will no longer be taken into account during the new performance observation period; conversely, any underperformance generated over the past 5 years will continue to be taken into account.

The Performance Fee will represent a percentage (as stated for each sub-fund and share class) of the difference between the net assets of the share class (before deduction of the performance fee) and the Reference Asset if the following cumulative conditions are met:

- This difference is positive;
- The relative performance of the share class compared to the Reference Asset is positive or nil, since the beginning of the performance observation period. Past underperformances over the last 5 years should be clawed back before any new accrual of performance fee.

An allocation for performance fees will be accrued ("Performance Fees Accruals") in the NAV calculation process.

In the event of redemption during the performance observation period, the portion of Performance Fees Accruals corresponding to the number of Shares redeemed, is definitively acquired to the Management Company and will become payable at the next Anniversary Date.

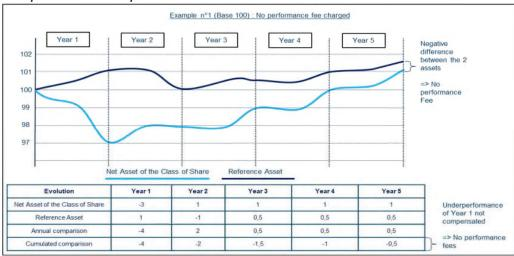
If over the performance observation period, the NAV of each relevant share class (before deduction of the performance fee) is lower than the Reference Asset, the performance fee becomes nil and all Performance Fees Accruals previously booked are reversed. Those reversals may not exceed the sum of the previous Performance Fees Accruals.

Over the performance observation period, all Performance Fees Accruals as defined above become due on the Anniversary Date and will be paid to the Management Company.

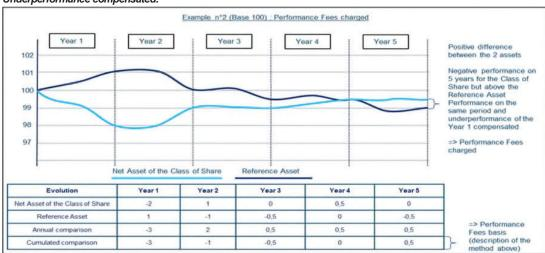
The performance fee is paid to the Management Company even if the performance of the share class over the performance observation period is negative, while remaining higher than the performance of the Reference Asset.

The three examples below illustrate the methodology described for 5 years performance observation periods:

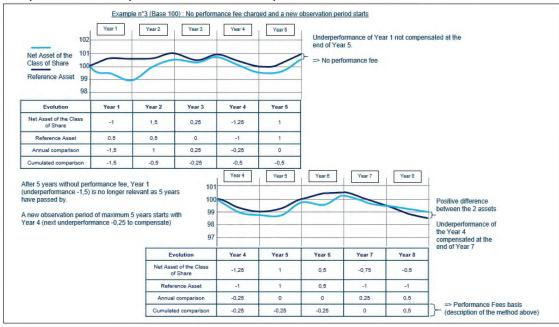
Underperformance not compensated:



Underperformance compensated:



Underperformance not compensated and new observation period starts:



For more details, please refer to the ESMA Guidelines n°34-39-968 on performance fees in UCITS and certain types of AIFs, as modified, and any related Q&A disclosed by ESMA.

Disclosure Regulation

On 18 December 2019, the European Council and European Parliament announced that they had reached a political agreement on the Disclosure Regulation, thereby seeking to establish a pan-European framework to facilitate Sustainable Investment. The Disclosure Regulation provides for a harmonised approach in respect of sustainability-related disclosures to investors within the European Economic Area's financial services sector.

The scope of the Disclosure Regulation is extremely broad, covering a very wide range of financial products (e.g. UCITS funds, alternative investment funds, pension schemes etc.) and financial market participants (e.g. E.U. authorised investment managers and advisers). It seeks to achieve more transparency regarding how financial market participants integrate Sustainability Risks into their investment decisions and consider adverse sustainability impacts in the investment process. Its objectives are to (i) strengthen protection for investors of financial products, (ii) improve the disclosures made available to investors from financial market participants and (iii) improve the disclosures made available to investors regarding the financial products, to amongst other things, enable investors make informed investment decisions.

For the purposes of the Disclosure Regulation, the Management Company meets the criteria of a "financial market participant", whilst the SICAV and each Sub-Fund qualify as a "financial product".

Taxonomy Regulation

The Taxonomy Regulation aims to identify economic activities which qualify as environmentally sustainable (the "Sustainable Activities").

Article 9 of the Taxonomy Regulation identifies such activities according to their contribution to six environmental objectives: (i) Climate change mitigation; (ii) Climate change adaptation; (iii) Sustainable use and protection of water and marine resources; (iv) Transition to a circular economy; (v) Pollution prevention and control; (vi) Protection and restoration of biodiversity and ecosystems.

An economic activity shall qualify as environmentally sustainable where that economic activity contributes substantially to one or more of the six environmental objectives, does not significantly harm any of the environmental objectives ("do no significant harm" or "DNSH" principle) and is carried out in compliance with the minimum safeguards laid down in Article 18 of the Taxonomy Regulation and complies with technical screening criteria that have been established by the European Commission in accordance with the Taxonomy Regulation. The "do no significant harm" principle applies only to those investments underlying the relevant Sub-Funds that take into account the European Union criteria for environmentally sustainable economic activities. The investments underlying the remaining portion of this financial product do not take into account the EU criteria for environmentally sustainable economic activities.

The Sub-Funds identified as Article 8 or Article 9 in their respective Supplements may commit or mayt not commit to invest at the date of this Prospectus, in economic activities that contribute to the following environmental objectives set out in the Article 9 of the Taxonomy Regulation. For more information on Amundi's approach to the Taxonomy Regulation please refer to Annex 1 – ESG Related Disclosures to this Prospectus and to the Amundi ESG Regulatory Statement on www.amundi.lu.

For further details on how a Sub-Fund complies with the requirements of the Disclosure Regulation, the Taxonomy Regulation and the RTS, please refer to the supplement for that Sub-Fund, the annual reports and to Annex 1- ESG Related Disclosures to this Prospectus..

Overview of the Responsible Investment Policy

Since its creation, the Amundi group of companies ("Amundi") has put responsible investment and corporate responsibility as one of its founding pillars, based on the conviction that economic and financial actors have a greater responsibility towards sustainable society and that ESG is a long-term driver of financial performance.

Amundi considers that, in addition to economic and financial aspects, the integration within the investment decision process of ESG dimensions, including Sustainability Factors and Sustainability Risks allows a more comprehensive assessment of investment risks and opportunities.

Integration of Sustainability Risks by Amundi

Amundi's approach to sustainability risks relies on three pillars: a targeted exclusion policy, integration of ESG scores in the investment process and stewardship.

Amundi applies targeted exclusion policies to all Amundi's active investing strategies by excluding companies in contradiction with the Responsible Investment Policy, such as those which do not respect international conventions, internationally recognized frameworks or national regulations.

Amundi has developed its own ESG rating approach. The Amundi ESG rating aims to measure the ESG performance of an issuer, i.e. its ability to anticipate and manage Sustainability Risks and opportunities inherent to its industry and individual circumstances. By using the Amundi ESG ratings, portfolio managers are taking into account Sustainability Risks in their investment decisions.

Amundi ESG rating process is based on the "Best-in-class" approach. Ratings adapted to each sector of activity aim to assess the dynamics in which companies operate.

ESG rating and analysis is performed within the ESG analysis team of Amundi, which is also used as an independent and complementary input into the decision process as further detailed below.

The Amundi ESG rating is an ESG quantitative score translated into seven grades, ranging from A (the best scores universe) to G (the worst). In the Amundi ESG Rating scale, the securities belonging to the exclusion list correspond to a G.

For corporate issuers, ESG performance is assessed globally and at relevant criteria level by comparison with the average performance of its industry, through the combination of the three ESG dimensions:

1. Environmental dimension: this examines issuers' ability to control their direct and indirect environmental impact, by limiting their energy

- consumption, reducing their greenhouse emissions, fighting resource depletion and protecting biodiversity.
- 2. Social dimension: this measures how an issuer operates on two distinct concepts: the issuer's strategy to develop its human capital and the respect of human rights in general.
- 3. Governance dimension: This assesses capability of the issuer to ensure the basis for an effective corporate governance framework and generate value over the long-term.

The methodology applied by Amundi ESG rating uses 38 criteria that are either generic (common to all companies regardless of their activity) or sector specific which are weighted according to sector and considered in terms of their impact on reputation, operational efficiency and regulations in respect of an issuer

To meet any requirement and expectation of Investment Managers in consideration of their sub-funds management process and the monitoring of constraints associated with a specific sustainable investment objective, the Amundi ESG ratings are likely to be expressed both globally on the three E, S and G dimensions and individually on any of the 38 criteria considered. For more information on the 38 criteria considered by Amundi please refer to the Responsible Investment Policy and Amundi ESG Regulatory Statement available on www.amundi.lu.

The Amundi ESG rating also considers potential negative impacts of the issuer's activities on Sustainability (principal adverse impact of investment decisions on sustainability factors, as determined by Amundi) including on the following indicators:

- Greenhouse gas emission and Energy Performance (Emissions and Energy Use Criteria)
- Biodiversity (Waste, recycling, biodiversity and pollution Criteria, Responsible Management Forest Criteria)
- Water (Water Criteria)
- Waste (Waste, recycling, biodiversity and pollution Criteria)
- Social and employee matters (Community involvement and human rights criteria, Employment practices Criteria, Board Structure Criteria, Labour Relations Criteria and Heal and Safety Criteria)
- Human rights (Community involvement & Human Rights Criteria)
- Anti-corruption and anti-bribery (Ethics Criteria)

The way in which and the extent to which ESG analyses are integrated, for example based on ESG scores, are determined separately for each Sub-Fund by the Investment Manager.

Stewardship activity is an integral part of Amundi's ESG strategy. Amundi has developed an active stewardship activity through engagement and voting. The Amundi Engagement Policy applies to all Amundi funds and is included in the Responsible Investment Policy.

More detailed information is included in Amundi's Responsible Investment Policy and in Amundi's ESG Regulatory Statement that are available at www.amundi.lu

Amundi's approach to mitigate Sustainability Risks at Sub-Fund level

The Sub-Funds listed below that have sustainable investment as their objective pursuant to article 9 of the Disclosure Regulation follow a management process that aims to select securities that contribute to an environmental and or social objective, that do not significantly harm any of those objectives and whose issuers follow good governance practices. Selection is based on a framework of research and analysis of financial and ESG characteristics, defined by the portfolio manager with the view to assessing the opportunities and risk, including any adverse sustainability impacts. Further details of the management process applied are set out in the supplement of the relevant Sub-Funds. These sub-funds seek to mitigate Sustainability Risk in applying a targeted exclusion policy, via integration of ESG scores in their investment process and via a stewardship approach.

Euro Corporate Short Term Impact Green Bond

The Sub-Funds listed below are classified pursuant to article 8 of the Disclosure Regulation and aim to promote environmental or social characteristics and to invest in companies that follow good governance practices. In addition to applying the Responsible Investment Policy, these Article 8 Sub-Funds aim to promote such characteristics through increased exposure to sustainable assets gained by seeking to achieve an ESG score of their portfolios greater than of their respective benchmark or investment universe. The ESG portfolio score is the AUM-weighted average of the issuers' ESG score based on Amundi ESG scoring model except Montpensier Global Convertible Bond which is managed according to Montpensier Finance sustainability policy as described in the sub-fund supplement. These sub-funds seek to mitigate Sustainability Risk via a targeted exclusion policy, via integration of ESG scores in their investment process and via a stewardship approach.

ABC-CA China New Energy Absolute Return Credit Absolute Return Multi-Strategy

Absolute Return Global Opportunities Bond

Asia Equity Focus Asia Income ESG Bond Asia Multi-Asset Target Income

Cash EUR Cash USD China Equity China A Shares

Climate Transition Global Equity Emerging Europe Middle East and Africa Emerging Markets Blended Bond

Emerging Markets Bond

Emerging Markets Corporate Bond

Emerging Markets Corporate High Yield Bond Emerging Markets Equity ESG Improvers

Emerging Markets Equity Focus
Emerging Markets Equity Focus ex China

Emerging Markets Green Bond Emerging Markets Hard Currency Bond Emerging Markets Local Currency Bond Emerging Markets Short Term Bond

Emerging World Equity Euro Aggregate Bond Euro Corporate ESG Bond Euro High Yield Bond

Euro High Yield Short Term Bond Euro Multi-Asset Target Income

Euroland Equity

Euroland Equity Dynamic Multi Factors

Euroland Equity Risk Parity Euroland Equity Small Cap European Convertible Bond

European Equity

European Equity Conservative
European Equity Dynamic Multi Factors
European Equity ESG Improvers
European Equity Green Technology
European Equity Risk Parity
European Equity Small Cap
European Subordinated Bond ESG
European Equity Income ESG

European Equity Value Equity Japan Target Global Aggregate Bond Global Ecology ESG

Montpensier Global Convertible Bond

Global Corporate Bond

Global Corporate ESG Improvers Bond

Global Equity

Global Equity Conservative Global Equity Dynamic Multi Factors Global Equity ESG Improvers Global Equity Income ESG Global High Yield Bond

Global High Yield ESG Improvers Bond

Global Multi-Asset

Global Multi-Asset Conservative
Global Multi-Asset Target Income
Global Short Term Bond
Global Subordinated Bond
Income Opportunities
Japan Equity Engagement
Latin America Equity
Multi-Asset Real Retum
Multi-Asset Sustainable Future

Multi-Strategy Growth

Net Zero Ambition Global Equity

Net Zero Ambition Global Corporate Bond Net Zero Ambition Emerging Markets Equity Net Zero Ambition Multi-Asset

Net Zero Ambition Top European Players Net Zero Ambition US Corporate Bond

New Silk Road Optimal Yield

Optimal Yield Short Term Polen Capital Global Growth Pioneer Flexible Opportunities Pioneer Global High Yield Bond

Protect 90

Quantitative Global Absolute Return Bond

Real Assets Target Income

Russian Equity
SBI FM India Equity
Strategic Bond
Strategic Income
Target Coupon
US Bond
US Corporate Bond
US Equity Dividend Growth
US Equity ESG Improvers

US Equity Fundamental Growth US Equity Research US Equity Research Value US High Yield Bond US Pioneer Fund US Short Term Bond

Regarding Sub-Funds or Master funds managed or advised by Montpensier Finance, the sustainability policy applied is Montpensier Finance which has developed a proprietary SRI analysis methodology based on a dual approach:

- An analysis of corporate governance via the proprietary method "MGF Montpensier Governance Flag", which focuses on good corporate
 governance practices, through a methodical, relative and evolving reading grid over time;
- An analysis of companies impact on environment and society via the proprietary "MIA Montpensier Impact Assessment" method, which
 is based on the 17 UN SDGs, grouped according to whether they belong to ecological transition or solidarity transition. Here again, these
 exclusions are methodical, relative and evolving over time.

Montpensier Finance has also developed a Best in Class variant of the Montpensier Impact Assessment (MIA) methodology, especially for funds invested in convertible bonds, which uses the following approach:

An analysis of the contribution of companies to environmental and solidarity-based transitions via the proprietary "MIC - Montpensier Industry Contributor" method, which is based on the 17 UN Sustainable Development Goals (SDGs) using a Best in Class approach. This analysis makes it possible to determine the positioning of companies on environmental and social aspects, taking into account their sector of activity and companies progress. Again, these exclusions are methodical, relative and evolving over time.

For Montpensier M Climate Solutions, Montpensier Finance has developed a specific method based on a convergence between an approach based on companies fundamentals and coherence with identified climate issues, in strict compliance with Greenfin label requirements

FINALLY, IN ACCORDANCE WITH AMUNDI'S RESPONSIBLE INVESTMENT POLICY, THE INVESTMENT MANAGERS OF ALL OTHER SUBFUNDS, NOT CLASSIFIED PURSUANT TO ARTICLE 8 OR 9 OF THE DISCLOSURE REGULATION, SEEKS TO MITIGATE SUSTAINABILITY RIKS IN THEIR INVESTMENT PROCESS VIA A STEWARDSHIP APPROACH AND VIA A TARGETED EXCLUSION POLICY DEPENDING ON THE INVESTMENT STRATEGY AND ASSET CLASSES.

Principal Adverse Impact

Principal Adverse Impacts are negative, material or likely to be material effects on Sustainability Factors that are caused, compounded by or directly linked to investment decisions by the issuer.

Amundi considers PAIs via a combination of approaches: exclusions, ESG rating integrating, engagement, vote, controversies monitoring. For art. 8 and art. 9 Sub-Funds Amundi considers all mandatory PAIs in Annex 1, Table 1 of the RTS applying to the Sub-Fund's strategy and relies on a combination of exclusion policies (normative and sectorial), ESG rating integration into the investment process, engagement and voting approaches.

For all other Sub-Funds not classified pursuant to art. 8 or art. 9 of the Disclosure Regulation Amundi considers a selection of PAIs through its normative exclusion policy and for these funds only indicator n.14 (Exposure to controversial weapons anti-personnel mines, cluster munitions, chemical weapons and biological weapons) of Annex 1, Table 1 of the RTS will be taken into account for these Sub-Funds.

More detailed information on Principal Adverse Impact are included in the Amundi's ESG Regulatory Statement available at www.amundi.lu.

INTEGRATION OF SUSTAINABILITY RISKS AT MASTER SUB-FUND LEVEL

The following feeder sub-funds invest in their respective master funds which have sustainable investment as their objective pursuant to article 9 of the Disclosure Regulation follow a management process that aims to select of securities that contribute to an environmental and or social objective. Selection is based on a framework of research and analysis of financial and ESG characteristics, defined by the portfolio manager with the view to assessing the opportunities and risk, including any adverse sustainability impacts. Further details of the management process applied are set out in the supplement of the relevant Sub-Funds.

- Montpensier Great European Models SRI
- Montpensier M Climate Solutions
- Impact Green Bonds

All investments involve risk. The risks of some of these sub-funds may be comparatively high.

The risk descriptions below correspond to the risk factors named in the information about the sub-funds. To permit the risks to be read properly in connection with any sub-fund's named risks, each risk is described as for an individual sub-fund.

The risk information in this prospectus is intended to give an idea of the main and material risks associated with each sub-fund.

Any of these risks could cause a sub-fund to lose money, to perform less well than similar investments, to experience high volatility (ups and downs in NAV), or to fail to meet its objective over any period of time.

Benchmark and Sub-Fund performance risk Investors should note that any sub-fund whose objective is to outperform a given reference benchmark in adopting an active management process will, at certain points in time, achieve a return close and very similar to the relevant benchmark due to a variety of circumstances that may among other include a narrow investment universe which offers more limited opportunities in terms of securities acquisition compared to those represented in the benchmark, the chosen degree of risk exposure depending on market circumstances or environment, a wide spread portfolio investing in a large number of securities or the current liquidity conditions

Collateral management Counterparty risk arising from investments in OTC financial derivative instruments and securities lending transactions and repurchase agreements is generally mitigated by the transfer or pledge of collateral in favor of the relevant Sub-Fund. However, transactions may not be fully collateralised. Fees and returns due to the Sub-Fund may not be collateralised. If a counterparty defaults, the Sub-Fund may need to sell non-cash collateral received at prevailing market prices. In such a case the Sub-Fund could realise a loss due, inter alia, to inaccurate pricing or monitoring of the collateral, adverse market movements, deterioration in the credit rating of issuers of the collateral or illiquidity of the market on which the collateral is traded. Difficulties in selling collateral may delay or restrict the ability of the Sub-Fund to meet redemption requests.

A Sub-Fund may also incur a loss in reinvesting cash collateral received, where permitted. Such a loss may arise due to a decline in the value of the investments made. A decline in the value of such investments would reduce the amount of collateral available to be returned by the Sub-Fund to the counterparty as required by the terms of the transaction. The Sub-Fund would be required to cover the difference in value between the collateral originally received and the amount available to be returned to the counterparty, thereby resulting in a loss to the Sub-Fund.

Commodity-Related Investments Commodity values can be highly volatile, in part because they can be affected by many factors, such as changes in interest rates, changes in supply and demand, extreme weather, agricultural diseases, trade policies and political and regulatory developments.

Concentration risk To the extent that the sub-fund invests a large portion of its assets in a limited number of industries, sectors, or issuers, or within a limited geographical area, it can be more risky than a fund that invests more broadly.

When a sub-fund invests a large portion of its assets in a particular issuer, industry, type of bond, country or region, or in a series of closely interconnected economies, its performance will be more strongly affected by any business, economic, financial, market or political conditions affecting the area of concentration. This can mean both higher volatility and a greater risk of loss.

Contingent Convertible Bonds (Cocos) risk These include risks related to the characteristics of these almost perpetual securities: Coupon cancellation, partial or total reduction in the value of the security, conversion of the bond into equity, reimbursement of principal and coupon payments "subordinate" to those of other creditors with senior bonds, the possibility to call during life at predetermined levels or to extend the call. These conditions can be triggered, in whole or part, either due to financial ratios at level of the issuer or by discretionary and arbitrary decision of the latter or with the approval of the competent supervisory authority. Such securities are also innovative, yet untested and may therefore be subject to reaction of the market that may not be

anticipated and that may affect their valuation and liquidity. The attractive yield offered by such securities compared to similarly rated debts may be the result of investors' undervalued risk assessment and capacity to face adverse events. Occurrence of any such risks may cause a decrease in the net asset value.

Counterparty risk An entity with which the sub-fund does business (e.g. entering into OTC derivative agreements or efficient portfolio management techniques such as repurchase or securities lending transactions) could become unwilling or unable to meet its obligations to the sub-fund.

Country risk — China In China, it is uncertain whether a court would protect the sub-fund's right to securities it may purchase via the Shanghai-Hong Kong Stock Connect or other programs, whose regulations are untested and subject to change. The structure of these schemes does not require full accountability of some of its component entities and leaves investors such as the sub-fund with relatively little standing to take legal action in China. In addition, the Security exchanges in China may tax or limit short-swing profits, recall eligible stocks, set maximum trading volumes (at the investor level or at the market level) or may otherwise limit or delay trading.

Concerning investments in Chinese debt instruments, many of them do not have rating assigned by international credit agencies. Sub-Funds investing in Chinese debt instruments may therefore make use of internal credit ratings or those from an onshore credit rating agency or both. The internal credit ratings rely on methodologies for the assessment of the credit quality address the profitability, solvency and liquidity, based on specific quantitative and qualitative elements that vary depending on the type of issuers and the type of asset class/instrument. The methodologies take into account quantitative and qualitative indicators that make it possible to assess in a prudent, systematic and permanent manner the reliability of the information and the visibility in the short and medium term for the viability of the issuer and issuances.

The credit appraisal system in China may be considered to be at an early stage of development. The same rating scale may be interpreted differently by different local rating agencies as there is no standard credit rating methodology used in investment appraisal. The ratings assigned may not reflect the actual financial strength of the appraised instrument. Credit ratings assigned by a rating agency should not be considered absolute standards of credit quality and do not evaluate market risks. An issuer's current financial condition may be better or worse than a rating indicates as rating agencies may fail to make timely changes to credit ratings.

Country risk — MENA countries MENA countries may have particularly high levels of emerging market risks. Due to political and economic situation in Middle East and North Africa, markets of MENA countries have a comparatively high-risk of instability that may result from factors such as government or military intervention, or civil unrest. MENA markets may remain closed for days at a time (due to religious celebrations, for instance), and the exact dates of market closure may not be known in advance.

Country risk — Russia Investing in Russia involves particular risks. Risks associated with custody ownership and counterparties are higher than in EU Members States. For example, Russian custodial institutions may not have adequate insurance to cover losses due to theft, destruction or default. The Russian securities market may also suffer from impaired efficiency and liquidity, which may exacerbate price volatility and market disruptions.

Those Russian Transferable Securities and Money Market Instruments that are not listed on stock exchanges or traded on a Regulated Market (within the meaning of the 2010 Law), are limited to 10% of the assets of any given Sub-Fund. However, the Russian Trading System and the Moscow Interbank Currency Exchange are recognised as Regulated Markets, and thus investments in Transferable Securities and Money Market Instruments that are listed or traded on those markets are not limited to 10% of the assets of the relevant Sub-Funds. This does not mean they are free from the risks mentioned in the previous paragraph, or from a generally higher degree of risk than, for example, comparable European or US securities.

Credit risk A bond or money market security could lose value if the issuer's financial health deteriorates.

If the financial health of the issuer of a bond or money market security weakens, or if the market believes it may weaken, the value of the bond or money market security may fall. The lower the credit quality of the debt, the greater the credit risk.

In some cases an individual issuer could go into default (see "Default risk"), even though ordinary conditions prevail in the general market.

Custody risk Assets of the Funds are safe kept by the Depositary and Shareholders are exposed to the risk of the Depositary not being able to fully meet its obligation to restitute in a short time frame all of the assets of the Funds in the case of bankruptcy of the Depositary. Securities of the Funds will normally be identified in the Depositary's books as belonging to the Funds and segregated from other assets of the Depositary which mitigates but does not exclude the risk of nonrestitution in case of bankruptcy. However, no such segregation applies to cash which increases the risk of non-restitution of cash in case of bankruptcy. The Depositary does not keep all the assets of the Funds itself but uses a network of sub-depositaries which are not necessarily part of the same group of companies as the Depositary. Shareholders are exposed to the risk of bankruptcy of the sub-depositaries, to the extent that the Depositary may face difficulties ensuring the restitution of the securities to the Fund in all or in part or a timely manner. The Funds may invest in markets which custodial and/or settlement systems are not fully developed and is thus exposed to additional risks.

Currency risk Changes in currency exchange rates could reduce investment gains or increase investment losses, in some cases significantly.

Exchange rates can change rapidly and unpredictably, and it may be difficult for the sub-fund to unwind its exposure to a given currency in time to avoid losses

Derivatives risk Certain derivatives could behave unexpectedly or could expose the sub-fund to losses that are significantly greater than the cost of the derivative.

Derivatives in general are highly volatile and do not carry any voting rights. The pricing and volatility of many derivatives (especially credit default swaps) may diverge from strictly reflecting the pricing or volatility of their underlying reference(s). In difficult market conditions, it may be impossible or unfeasible to place orders that would limit or offset the market exposure or losses created by certain derivatives.

Distressed Securities Some of the Sub-Funds may hold securities, which are Distressed Securities or, may, in accordance with their respective investment policies, invest in Distressed Securities. Distressed Securities involve significant risk. Such investments are highly volatile and are made, when the investment manager believes, the investment will yield an attractive return based on the level of discount on price compared to perceived fair value of the security, or where there is a prospect of the issuer making a favorable exchange offer or plan of reorganisation. There can be no assurances that an exchange offer or reorganisation will occur or that any securities or other assets received will not have a lower value or income potential than anticipated at the time of investment. In addition, a significant period may pass between the time at which the investment in Distressed Securities is made and the time that any such exchange, offer or plan of reorganisation is completed. Distressed Securities may frequently not produce income while they are outstanding and there will be significant uncertainty as to whether fair value will be achieved or whether any exchange offer or plan of reorganisation will be completed. There may be a requirement for a Sub-Fund bear certain expenses which are incurred to protect and recover its investment in Distressed Securities, or which arise in the course of negotiations surrounding any potential exchange or plan of reorganisation. Furthermore, constraints on investment decisions and actions with respect to Distressed Securities due to tax considerations may affect the return realised on Distressed Securities A Sub-Fund's investments in Distressed Securities may include issuers with substantial capital needs or negative net worth or issuers that are, have been or may become, involved in bankruptcy or reorganisation proceedings. A Sub-Fund may be required to sell its investment at a loss or hold its investment pending bankruptcy proceedings.

Exchange-traded derivatives While exchange-traded derivatives are generally considered lower-risk than OTC derivatives, there is still the risk that a suspension of trading in derivatives or in their underlying

assets could make it impossible for the sub-fund to realise gains or avoid losses, which in turn could cause a delay in handling redemptions of shares. There is also a risk that settlement of exchange-traded derivatives through a transfer system may not happen when or as expected.

Default risk The issuers of certain bonds could become unable to make payments on their bonds

Defensive stance risk The more the current NAV gets close to the guaranteed NAV, the more the sub-fund seeks to preserve capital by reducing or eliminating its exposure to dynamic investments and by investing in more conservative investments. This reduces or eliminates the sub-fund's ability to benefit from any future value increases.

Emerging markets risk Emerging markets are less established than developed markets and therefore involve higher risks, particularly market, liquidity, currency risks and interest rate risks, and the risk of higher volatility.

Reasons for this higher risk may include:

- political, economic, or social instability
- fiscal mismanagement or inflationary policies
- unfavorable changes in regulations and laws and uncertainty about their interpretation
- failure to enforce laws or regulations, or to recognise the rights of investors as understood in developed markets
- excessive fees, trading costs or taxation, or outright seizure of assets
- rules or practices that place outside investors at a disadvantage
- incomplete, misleading, or inaccurate information about securities issuers
- lack of uniform accounting, auditing and financial reporting standards
- manipulation of market prices by large investors
- arbitrary delays and market closures
- fraud, corruption and error

Emerging markets countries may restrict securities ownership by outsiders or may have less regulated custody practices, leaving the subfund more vulnerable to losses and less able to pursue recourse.

In countries where, either because of regulations or for efficiency, the sub-fund uses depository receipts (tradable certificates issued by the actual owner of the underlying securities), P-notes or similar instruments to gain investment exposure, the sub-fund takes on risks that are not present with direct investment. These instruments involve counterparty risk (since they depend on the creditworthiness of the issuer) and liquidity risk, may trade at prices that are below the value of their underlying securities, and may fail to pass along to the sub-fund some of the rights (such as voting rights) it would have if it owned the underlying securities directly

To the extent that emerging markets are in different time zones from Luxembourg, the sub-fund might not be able to react in a timely fashion to price movements that occur during hours when the sub-fund is not open for business.

For purposes of risk, the category of emerging markets includes markets that are less developed, such as most countries in Asia, Africa, South America and Eastern Europe, as well as countries that have successful economies but may not offer the same level of investor protection as exists in, for example, Western Europe, the US and Japan.

Equity risk Equities can lose value rapidly, and typically involve higher risks than bonds or money market instruments.

If a company goes through bankruptcy or a similar financial restructuring, its equities may lose most or all of their value.

Guarantee limitations risk The sub-fund's guarantee may not cover all of your investment, may extend only for a limited amount of time and may be altered at defined reset points.

Hedging risk Any attempts to hedge (reduce or eliminate certain risks) may not work as intended, and to the extent that they do work, they will generally eliminate potentials for gain along with risks of loss.

Any measures that the sub-fund takes that are designed to offset specific risks may work imperfectly, may not be feasible at times, or may fail completely. To the extent that no hedge exists, the sub-fund or share class will be exposed to all risks that the hedge would have protected against.

The sub-fund may use hedging within its portfolio. With respect to any designated share classes, the sub-fund may hedge either the currency exposure of the class (relative to the currency exposure(s) of the relevant portfolio or reference currency). Hedging involves costs, which reduce investment performance.

High Yield risk: The high yield debt securities involve special considerations and risks, including the risks associated with international investing generally, such as currency fluctuations, the risks of investing in countries with smaller capital markets, limited liquidity, price volatility and restrictions on foreign investment.

Investment in high yield debt securities is subject to risks of interest rate, currency, market, credit and security. Compared to investment-grade bonds (as defined for the relevant sub-fund), the high yield bonds are normally lower-rated securities and will usually offer higher yields to compensate for the reduced creditworthiness or increased risk of default that these securities carry.

Interest rate risk When interest rates rise, bond values generally fall. This risk is generally greater the longer the maturity of a bond investment. Investment fund risk As with any investment fund, investing in the sub-fund involves certain risks an investor would not face if investing in markets directly:

- the actions of other investors, in particular sudden large outflows of cash, could interfere with orderly management of the sub-fund and cause its NAV to fall
- the investor cannot direct or influence how money is invested while it is in the sub-fund
- the sub-fund's buying and selling of investments may not be optimal for the tax efficiency of any given investor
- the sub-fund is subject to various investment laws and regulations that limit the use of certain securities and investment techniques that might improve performance; to the extent that the sub-fund decides to register in jurisdictions that impose narrower limits, this decision could further limit its investment activities
- because the sub-fund is based in Luxembourg, any protections that would have been provided by other regulators (including, for investors outside Luxembourg, those of their home regulator) may not apply
- because sub-fund shares are not publicly traded, the only option for liquidating shares is generally redemption, which could be subject to delays and any other redemption policies set by the sub-fund
- to the extent that the sub-fund invests in other UCITS / UCIs, it may incur a second layer of investment fees, which will further erode any investment gains
- to the extent that the sub-fund uses efficient portfolio management techniques, such as securities lending, repurchase transactions and reverse repurchase transactions as well as TRS, and in particular if it reinvests collateral associated with these techniques, the sub-fund takes on counterparty, liquidity, legal, custody (e.g. absence of the assets' segregation) and operational risks, which can have an impact on the performance of the sub-fund concerned. To the extent that related parties (companies of the same group as the management company or as the investment manager or as the sub-investment manager) may intervene as either counterparty or agent (or in any other role) in efficient portfolio management operations, and in particular in securities lending operations, a potential conflict of interest risk may arise. The Management Company is responsible for managing any conflict that might arise and avoid that such conflicts negatively impact shareholders. All the revenues arising from repurchase transactions and stock lending transactions shall be returned to the relevant sub-fund following the deduction of any direct and indirect operational costs and fees. Such direct and indirect operational costs and fees, which shall not include hidden revenue, shall include fees and expenses payable to agents or counterparties at normal commercial rates. Amundi group policy for prevention and management of conflicts of interest is available on the website of Amundi (http://www.amundi.com).
- the investment manager or its designees may at times find their obligations to the sub-fund to be in conflict with their obligations to other investment portfolios they manage (although in such cases, all portfolios will be dealt with equitably)

Legal risk The use of efficient portfolio management techniques and financial derivative instruments involves legal risks. The characterization of a transaction or a party's legal capacity to enter into it could render the financial contract unenforceable and the insolvency or bankruptcy of a counterparty could pre-empt otherwise enforceable contract rights.

Leverage risk The sub-fund's net exposure above the sub-fund net asset value makes its share price more volatile.

Liquidity risk Any security could become hard to value or to sell at a desired time and price. Liquidity risk could affect the sub-fund's ability to repay repurchase proceeds by the deadline stated in the prospectus. To the extent that the sub-fund uses derivatives to increase its net exposure to any market, rate, basket of securities or other financial reference source, fluctuations in the price of the reference source will be amplified at the sub-fund level

Low interest rate risk When interest rates are low, the yield on money market instruments and other short-term investments may not be enough to cover the sub-fund's management and operating costs, leading to a decline in the value of the sub-fund.

Management risk The sub-fund's management team may be wrong in its analysis, assumptions, or projections.

This includes projections concerning industry, market, economic, demographic, or other trends.

Market risk Prices of many securities change continuously, and can fall based on a wide variety of factors.

Examples of these factors include:

- · political and economic news
- government policy
- changes in technology and business practices
- changes in demographics, cultures and populations
- natural or human-caused disasters
- weather and climate patterns
- · scientific or investigative discoveries
- costs and availability of energy, commodities and natural resources

The effects of market risk can be immediate or gradual, short-term or long-term, narrow or broad.

In particular, commodity market risk may experience significant, sudden price variations that have a direct effect on the valuation of shares and securities that equate to the shares in which a sub-fund may invest and/or indices that a sub-fund may be exposed to.

Moreover, the underlying assets may evolve in a markedly different way from traditional securities markets (equity markets, bond markets etc.)

MBS / ABS risk Mortgage-backed and asset-backed securities (MBSs and ABSs) typically carry prepayment and extension risk and can carry above-average liquidity, credit and interest rate risks.

MBSs (a category that includes collateralised mortgage obligations, or CMOs) and ABSs represent an interest in a pool of debt, such as credit card receivables, auto loans, student loans, equipment leases, home mortgages and home equity loans.

When interest rates fall, these securities are often paid off early, as the mortgage-holders and other borrowers refinance the debt underlying the security. When interest rates rise, the borrowers of the underlying debt tend not to refinance their low-interest debt.

MBSs and ABSs also tend to be of lower credit quality than many other types of debt securities. To the extent that the debts underlying an MBS or ABS go into default or become uncollectable, the securities based on those debts will lose some or all of their value. MBS and ABS include two types: agency or non-agency. Agency MBS and ABS are issued by government or government-sponsored enterprises, while non-agency MBS and ABS are created by private entities. Agency MBS and ABS typically entail less credit and default risk compared to non-agency MBS and ABS

Money Market Fund Risk A Money Market Fund differs from an investment in deposits. A Money Market Fund is not a guaranteed investment and the principal invested in any Money Market Fund is capable of fluctuation. As a consequence, the risk of loss of the principal is to be borne by the Shareholders. Finally, the Fund does not rely on external support for guaranteeing the liquidity of any MMF or stabilising the NAV per unit or share.

Operational risk In any country, but especially in emerging markets,

there could be losses due to errors, service disruptions or other failures, as well as fraud, corruption, electronic crime, instability, terrorism or other irregular events. Operational risks may subject the sub-fund to errors affecting valuation, pricing, accounting, tax reporting, financial reporting, and trading, among other things. Operational risks may go undetected for long periods of time, and even if they are detected it may prove impractical to recover prompt or adequate compensation from those responsible

OTC derivatives Because OTC derivatives are in essence private agreements between the sub-fund and one or more counterparties, they are less highly regulated than market-traded securities. OTC derivatives carry greater counterparty risk and liquidity risk, and it may be more difficult to force a counterparty to honor its obligations to the sub-fund. The list of counterparty's contracts will be available in the annual report. This counterparty default risk is limited by the regulatory OTC derivatives counterparty limits. Mitigation techniques aiming to limit this risk are used, such as collateral policy or resets in contracts for difference.

If a counterparty ceases to offer a derivative that the sub-fund had been planning on using, the sub-fund may not be able to find a comparable derivative elsewhere and may miss an opportunity for gain or find itself unexpectedly exposed to risks or losses, including losses from a derivative position for which it was unable to buy an offsetting derivative. Because it is generally impractical for the SICAV to divide its OTC derivative transactions among a wide variety of counterparties, a decline in the financial health of any one counterparty could cause significant losses. Conversely, if any sub-fund experiences any financial weakness or fails to meet an obligation, counterparties could become unwilling to do business with the SICAV, which could leave the SICAV unable to operate efficiently and competitively.

Perpetual bonds risk Bonds without a maturity date and typically callable at pre-determined date(s). It cannot be assumed that the perpetual bond will be called on call date(s). The investor may not receive return of principal as expected on a given call date or indeed at any date. Perpetual bonds may be exposed to additional liquidity risk in certain market conditions. The liquidity for such investments in stressed market environments may be limited, negatively impacting the price they may be sold at, which in turn may negatively impact the Fund's performance.

Prepayment and extension risk Any unexpected behavior in interest rates could hurt the performance of callable debt securities (securities whose issuers have the right to pay off the security's principal before the maturity date).

When interest rates fall, issuers tend to pay off these securities and reissue new ones at lower interest rates. When this happens, the sub-fund may have no alternative but to reinvest the money from these prepaid securities at a lower rate of interest ("prepayment risk").

At the same time, when interest rates rise, borrowers tend not to prepay their low-interest mortgages. This may lead the sub-fund to receiving below-market yields until interest rates fall or the securities mature ("extension risk"). It can also mean that the sub-fund must either sell the securities at a loss or forgo the opportunity to make other investments that may turn out to have performed better.

The prices and yields of callable securities typically reflect the assumption that they will be paid off at a certain point before maturity. If this prepayment happens when expected, the sub-fund generally will not suffer any adverse effects. However, if it happens substantially earlier or later than expected, it can mean that the sub-fund effectively overpaid for the securities. Other factors as well can affect when or if an individual security is prepaid, including the presence or absence of any optional redemption and mandatory prepayment features, the default rate of the underlying assets and the nature of any turnover in the underlying

Prepayment and extension considerations can also affect the sub-fund's duration, increasing or decreasing sensitivity to interest rates in undesired ways. In some circumstances, the failure of rates to rise or fall when anticipated could cause prepayment or extension risks as well.

Real estate investments risk Real estate and related investments can be hurt by any factor that makes an area or individual property less valuable.

Specifically, investments in real estate holdings or related businesses or securities (including interests in mortgages) can be hurt by natural disasters, economic declines, overbuilding, zoning changes, tax increases, population or lifestyle trends, environmental contamination,

defaults on mortgages, failures of management, and other factors that may affect the market value or cash flow of the investment.

Use of techniques and instruments:

- Repurchase and reverse repurchase transactions risk The entering by a sub-fund into repurchase and reverse repurchase transactions involves certain risks and there can be no assurance that the objective sought to be obtained from such use will be achieved. Investors must notably be aware that (1) in the event of the failure of the counterparty with which cash of a sub-fund has been placed there is the risk that collateral received may yield less than the cash placed out, whether because of inaccurate pricing of the collateral, adverse market movements, a deterioration in the credit rating of issuers of the collateral, or the illiquidity of the market in which the collateral is traded; that (2) (i) locking cash in transactions of excessive size or duration, (ii) delays in recovering cash placed out, or (iii) difficulties in realising collateral, may restrict the ability of the sub-fund to meet payment obligations arising from sale requests, security purchases or, more generally, reinvestment. Reinvestment of the cash collateral received in connection with repurchase transactions involves risks associated with the type of investments made and the risk that the value on return of the reinvested cash collateral may decline below the amount owed to the counterparties, and may create a leverage effect which will be taken into account for the calculation of the Fund's global exposure. The use of repurchase transactions also involves legal risks. The characterization of a transaction or a party's legal capacity to enter into it could render the financial contract unenforceable and the insolvency or bankruptcy of a counterparty could pre-empt otherwise enforceable contract rights. The use of repurchase transactions also involves operational risk, i.e. the risk of losses due to errors, service disruptions or other failures, as well as fraud, corruption, electronic crime, instability, terrorism or other irregular events in the settlement and accounting process. A sub-fund entering into repurchase transactions may also be exposed to custody risk, i.e. the risk of loss on assets held in custody in the event of a custodian's (or sub-custodian's) insolvency, negligence, fraud, poor administration or inadequate recordkeeping.
- Securities lending risk Loaned securities may not be returned or returned in a timely manner in the event of a default, bankruptcy or insolvency of the borrower, and rights to the collateral may be lost if the lending agent defaults. Should the borrower of securities fail to return securities lent by a sub-fund, there is a risk that the collateral received may be realised at a value lower than the value of the securities lent out, whether due to inaccurate pricing of the collateral, adverse market movements in the value of the collateral, a deterioration in the credit rating of the issuer of the collateral, or the illiquidity of the market in which the collateral is traded. A sub-fund may reinvest the cash collateral received from borrowers. Reinvestment of the cash collateral received in connection with securities lending transactions involves risks associated with the type of investments made and the risk that the value on return of the reinvested cash collateral may decline below the amount owed to the counterparties, and may create a leverage effect which will be taken into account for the calculation of the Fund's global exposure. Delays in the return of securities on loan may restrict the ability of the sub-fund to meet delivery obligations under security sales or payment obligations arising from redemption requests. Securities lending also carries operational risks such as the nonsettlement of instructions associated with securities lending. Such operational risks are managed by means of procedures, controls and systems implemented by the securities lending agent and the Management Company. The use of securities lending transactions also involves legal risks. The characterization of a transaction or a party's legal capacity to enter into it could render the financial contract unenforceable and the insolvency or bankruptcy of a counterparty could pre-empt otherwise enforceable contract rights. The use of securities lending transactions also involves operational risk, i.e. the risk of losses due to errors, service disruptions or other failures, as well as fraud, corruption, electronic crime, instability, terrorism or other irregular events in the settlement and accounting process. A sub-fund entering into securities lending transactions may also be exposed to custody risk, i.e. the risk of loss on assets held in custody in the event of a custodian's (or sub-custodian's) insolvency, negligence, fraud, poor administration or inadequate recordkeeping.

Small and mid-cap stock risk Stocks of small and mid-size companies can be more volatile than stocks of larger companies.

Small and mid-size companies often have fewer financial resources, shorter operating histories, and less diverse business lines, and as a result can be at greater risk of bankruptcy or other long-term or permanent business setbacks. Initial public offerings (IPOs) can be highly volatile and can be hard to evaluate because of a lack of trading history and relative lack of public information.

Sustainable Investment Risk

The Investment Manager considers the principal adverse impact of investment decisions on Sustainability Factors when making investments on behalf of the Sub-Funds. As indicated in the relevant supplement certain Sub-Funds may also be established with either (i) investment policies that seek to promote environmental and social characteristics or (ii) a Sustainable Investment objective. In managing the Sub-Funds and in selecting the assets which the Sub-Fund shall invest in, the Investment Manager applies Amundi's Responsible Investment Policy.

Certain Sub-Funds may have an investment universe that focuses on investments in companies that meet specific criteria including ESG scores and relate to certain sustainable development themes and demonstrate adherence to environmental, social and corporate governance practices. Accordingly, the universe of investments of such Sub-Funds may be smaller than that of other funds. Such Sub-Funds may (i) underperform the market as a whole if such investments underperform the market and/or (ii) underperform relative to other funds that do not utilize ESG criteria when selecting investments and/or could cause the Sub-Fund to sell for ESG related concerns investments that both are performing and subsequently perform well.

Exclusion or disposal of securities of issuers that do not meet certain ESG criteria from the Sub-Fund's investment universe may cause the Sub-Fund to perform differently compared to similar funds that do not have such a responsible investment policy and that do not apply ESG screening criteria when selecting investments.

Sub-Funds will vote proxies in a manner that is consistent with the relevant ESG exclusionary criteria, which may not always be consistent with maximising the short-term performance of the relevant issuer. Further information relating to Amundi's ESG voting policy may be found in the Amundi's Responsible Investment Policy available at www.amundi lu

The selection of assets may rely on a proprietary ESG scoring process that relies partially on third party data. Data provided by third parties may be incomplete, inaccurate or unavailable and as a result, there is a risk that the Investment Manager may incorrectly assess a security or issuer.

Volatility risk Changes in the volatility patterns of relevant markets could create sudden and/or material changes in the sub-fund's share price.

MANAGEMENT AND MONITORING OF GLOBAL RISK EXPOSURE

The Management Company uses a risk-management process, approved and supervised by its board, that enables it to monitor and measure the overall risk profile of each sub-fund. Risk calculations are performed every trading day.

There are three possible risk measurement approaches, as described below. The Management Company chooses which approach each sub-fund will use, based on the sub-fund's investment strategy. Where a sub-fund's use of derivatives is mostly for hedging and efficient portfolio management purposes, the commitment method is usually used. Where a sub-fund may use derivatives extensively, Absolute VaR is usually used, unless the sub-fund is managed with respect to a benchmark, in which case Relative VaR is used.

The board can require a sub-fund to use an additional approach (for reference only, however, not for purposes of determining compliance), and can change the approach if it believes the current method no longer adequately expresses the sub-fund's overall market exposure.

Approach Description

Absolute Value-at-Risk (Absolute VaR)

The sub-fund seeks to estimate the maximum loss it could experience in a month (meaning 20 trading days), and requires that 99% of the time, the sub-fund's worst outcome is no worse than a 20% decline in net asset value.

Relative Value-at-Risk (Relative VaR)

The sub-fund seeks to estimate the maximum loss it could experience beyond the estimated maximum loss of a benchmark (typically an appropriate market index or combination of indexes). The sub-fund calculates the amount that, with 99% certainty, is the limit for how much the sub-fund could underperform the benchmark over a month (20 trading days). The absolute VaR of the sub-fund cannot exceed twice that of the benchmark.

Commitment

By using the Commitment Approach for the calculation of the global exposure, each financial derivative instrument position is converted into the market or notional value of an equivalent position in the underlying asset of that derivative. Embedded derivatives and leverage linked to EPM techniques are also considered in the calculation. Netting and hedging arrangements may be taken into account. In accordance with the 2010 Law, the global exposure of a Sub-Fund using the Commitment Approach must not exceed 100% of that Sub-Fund's NAV.

Any sub-fund that uses the Absolute or Relative VaR approaches must also calculate its expected gross leverage, which is stated in "Sub-Fund Descriptions". Under certain circumstances, gross leverage might exceed this percentage. This percentage of leverage might not reflect adequately the risk profile of the Sub-Funds and should be read in conjunction with the investment policy and objectives of the sub-funds. Gross leverage is a measure of total derivative usage and is calculated as the sum of the notional exposure of the derivatives used, without any netting that would allow opposite positions to be considered as cancelling each other out. As the calculation neither takes into account whether a particular derivative increases or decreases investment risk, nor takes into account the varying sensitivities of the notional exposure of the derivatives to market movements, this may not be representative of the actual level of investment risk within a sub-fund. The mix of derivatives and the purposes of any derivative's use may vary with market conditions.

For purposes of compliance and risk monitoring, any derivatives embedded in transferable securities or money market instrument count as derivatives, and any exposure to transferable securities or money market instruments gained through derivatives (except for index-based derivatives) counts as investment in those securities or instruments.

Derivatives contracts carry significant counterparty risk. Although the sub-funds use various techniques to mitigate exposure to counterparty risk, this risk is still present and could affect investment results. Counterparties used by the SICAV are identified in the annual report.

BENCHMARK DISCLOSURE

For a complete list of benchmarks currently referred to in this Prospectus and (i) provided by benchmark administrators who are availing of the transitional arrangements afforded under Regulation (EU) 2016/1011 of the European Parliament and of the Council of 8 June 2016 on indices used as benchmarks in financial instruments and financial contracts or to measure the performance of investment funds (the "Benchmark Regulation") and accordingly do not appear on the register of administrators and benchmarks maintained by ESMA pursuant to article 36 of the Benchmark Regulation or (ii) provided by benchmark administrators mentioned in the register referred to in article 36 of the Benchmarks Regulation as administrator authorised pursuant to article 34 of the Benchmarks Regulation, go to www.amundi.lu/Amundi-Funds.

The Management Company has adopted a written plan setting out actions, which it will take with respect to the sub-funds in the event that any benchmark materially changes or ceases to be provided (the "Contingency Plan"), as required by article 28(2) of the Benchmark Regulation. A copy of the Contingency Plan may be obtained, free of charge, and upon request at the registered office of the Company and the Management Company.

GENERAL INVESTMENT POLICIES

Each sub-fund, and the SICAV itself, must comply with all applicable EU and Luxembourg laws and regulations, as well as certain circulars, technical standards and other requirements. This section presents, in synthesised form, the portfolio management requirements of the 2010 law, the main law governing the operation of a UCITS, the MMF Regulation, governing the operation of the MMF Sub-Funds as well as the ESMA requirements for risk monitoring and management. In case of any discrepancy the law itself (which is in French) would prevail.

In the case of any detected violation of the 2010 law or, if applicable the MMF Regulation the appropriate sub-fund(s) must comply with the relevant policies a priority in its securities trades and management decisions, taking due account of the interests of its shareholders. Except where noted, all percentages and restrictions apply to each sub-fund individually.

RULES RELATED TO SUB-FUNDS OTHER THAN MMF SUB-FUNDS

General rules on investment policies

Unless otherwise mentioned in a particular Sub-Fund's description and always subject to all applicable investment limitations described in the below sections, the following principles will apply to the Sub-Funds:

- small capitalization is defined as representing a capital of maximum 2 billion EUR or the equivalent amount in another currency;
- Use of Deposits (excluding deposits at sight) and money market instruments: any Sub-Fund may hold up to 20% of net assets in money market

instruments and deposits for treasury needs and for coping with unusual markets conditions;

When referred to in any Sub-Fund's investment policy:

- Any reference to a geographic area or the nationality of a security refers to the geographic zone or the country where the company or issuer is headquartered or do most of its business;
- Chinese securities: refers to securities that are subject to an investment program and/or regime (China Interbank Bond Market (CIBM), Bond Connect, QFI, Shanghai Hong-Kong Stock Connect and Shenzhen-Hong Kong Stock Connect) in the People Republic of China,
- Bonds: may include eligible bonds with attached warrants, loan participation notes (LPNs), and sukuk;
- Distressed securities: means that the Sub-Fund is allowed to actively invest in distressed securities; .
- Equities: may include common equities and preferred equities, unless otherwise provided in a particular Sub-Fund's description;
- Government bonds: may include supranational bonds;
- Commodity-linked instruments: exposure achieved through Exchange-Traded Commodities (ETCs) or derivatives on eligible commodity indices;
- Real Estate Investment Trusts exposure achieved through closed-ended real estate investment trusts (REITs)

Permitted securities and transactions

The table below describes the types of securities and transactions that are allowable to any UCITS under the 2010 law. Most sub-funds set limits that are more restrictive in one way or another, based on their investment objectives and strategy. No sub-fund will make use of the investments described in Rows 6 and 9 except as described in "Sub-Fund Descriptions". A sub-fund's usage of a security or technique must be consistent with its investment policies and restrictions. A sub-fund that invests or is marketed in jurisdictions outside the EU may be subject to further requirements (not described here) from regulators in those jurisdictions.

Except in exceptionally unfavourable market conditions where a temporary breach of the 20% limit is required by the circumstances and justified having regard to the interests of the shareholders, sub-funds of the Company may hold up to 20% of their net assets in ancillary liquid assets (as defined in point 8 of the table below), in order to cover current or exceptional payments, or for the time necessary to reinvest in eligible assets or for a period of time strictly necessary in case of unfavourable market conditions.

A sub-fund does not need to comply with investment limits when exercising subscription rights, so long as any violations are corrected as described above.

| · | , , , | o , |
|---|--|--|
| Security / Transaction | Requirements | |
| Transferable securities and money market instruments | Must be listed or dealt on an official stock exchange in an eligible state, or must trade in a regulated market in an eligible state that operates regularly, is recognised, and is open to the public. | Recently issued securities must pledge to seek a listing on a stock exchange or regulated market in an eligible state and must receive it within 12 months of issue. |
| Money market instruments that do not meet the requirements in row 1. | Must be subject (either at the securities level or the issuer level) to investor protection and savings regulation and also must meet one of the following criteria: • issued or guaranteed by a central, regional or local authority or a central bank of a EU member, the European Central Bank, the European Investment Bank, the EU, an international authority to which at least one EU nation belongs, a sovereign nation, or in the case of a federation, a federal state • issued by an issuer or undertaking whose securities qualify under row 1 above • issued or guaranteed by an issuer that is subject to EU prudential supervision rules or to other prudential rules the CSSF accepts as equivalent | Can also qualify if issuer belongs to a category recognized by the CSSF, is subject to investor protections that are equivalent to those described directly at left, and meets one of the following criteria: • issued by a company with at least EUR 10 million in capital and reserves that publishes annual account • issued by an entity dedicated to financing a group of companies at least one of which is publicly listed • issued by an entity dedicated to financing securitisation vehicles that benefit from a banking liquidity line |
| 3. Units of UCITS or UCIS that are not linked to the SICAV ¹ | Must be authorized by an EU member or by a state that the CSSF considers to have equivalent laws and adequate cooperation between authorities. Must issue annual and semi-annual financial reports. Must be limited by constitutional documents to investing no more than 10% of assets in other UCITS or UCIs. | Must be subject either to EU regulatory supervision and investor protections for a UCITS or to equivalent of those outside the EU (especially regarding asset segregation, borrowing, lending, and uncovered sales of transferable securities and money market instruments). |
| 4. Units of UCITS or UCIS that are linked to the SICAV ¹ | Must meet all requirements in row 3. The UCITS/UCI cannot impose any charges for buying, switching or redeeming units. | The prospectus of any sub-fund with substantial investments in other UCITS/UCIs must state maximum management fees for the sub-fund itself and for UCITS/UCIs it intends to hold. |
| 5. Units of other sub- funds of the SICAV | Must meet all requirements in rows 3 and 4. The target sub-fund cannot invest, in turn, in the acquiring sub-fund (reciprocal ownership). At the time of investment, the target sub-fund must not have more than 10% of its assets in any other sub-fund. | The acquiring sub-fund surrenders all voting rights in units it acquires. The units do not count as assets of the acquiring subfund for purposes of minimum asset thresholds. Adhering to these requirements exempts the SICAV from the requirements of the Law of 10 August 1915. |

| 6. Real estate and commodities, including precious metals | Investment exposure is allowed only through transferable securities, derivatives, or other allowable types of investments. | The SICAV may directly purchase real estate or other tangible property that is directly necessary to its business. Ownership of precious metals or commodities, directly or through certificates, is prohibited. |
|--|--|---|
| 7. Credit institution deposits | Deposits (with the exclusion of bank deposits at sight) which must be able to be withdrawn on demand and must not have a maturity longer than 12 months. | Institutions either must be headquartered in an EU Member State or, if not, subject to EU prudential rules or to other prudential rules the CSSF accepts as equivalent. |
| 8. Ancillary liquid assets | Bank deposits at sight that are accessible at any time. | |
| 9. Derivatives and equivalent cash-settled instruments | Underlying investments or reference indicators must be those described in rows 1, 2, 3, 4, 6 and 7, or must be indices, interest rates, forex rates or currencies. In all cases, these investments or indicators, and any investments they deliver, must be within scope for the sub-fund's non-derivative investments. Total exposure cannot exceed 100% of sub-fund assets. | OTC derivatives must meet all of the following criteria: be in categories approved by the CSSF have reliable daily valuations that are accurate and independent be able to be sold, liquidated or otherwise closed at fair value at any time be with counterparties that are subject to prudential supervision have risk profiles that can adequately be measured not exceed 10% of the sub-fund assets when the counterpart is a credit institution or 5% with other counterparts. |
| 10. Transferable securities and money market instruments that do not meet the requirements in rows 1, 2, 6 and 7 | Limited to 10% of sub-fund assets. | |
| 11. Securities lending and borrowing, repurchase agreements and reverse repurchase agreements | The volume of transactions must not interfere with a sub-fund's pursuit of its investment policy or its ability to meet redemptions. | The cash collateral from the transactions must be invested in high-quality, short term investments. Lending or guaranteeing loans to third parties for any other purposes is prohibited. |
| 12. Borrowing | Except for back-to-back loans used for acquiring foreign currencies, all loans must be temporary and are limited to 10% of sub-fund's net assets. | |

¹ A UCITS/UCI is considered to be linked to the SICAV if both are managed or controlled by the same or affiliated management companies, or if the SICAV directly or indirectly holds more than 10% of capital or voting rights of the UCITS/UCI·

Diversification requirements

To ensure diversification, a sub-fund cannot invest more than a certain amount of its assets in one body or one category of securities. For purposes of this table and the next, a "body" means an individual company, except for the limits in the "In aggregate" column, which are monitored at the group or consolidated level. These diversification rules do not apply during the first six months of a sub-fund's operation.

| | Maximum investment/exposure, as a % of sub-fund assets | | |
|--|--|--|--|
| Category of securities | In any one i | ssuer In aggregate | Other |
| A. Transferable securities and money market instruments issued or guaranteed by an any nation, a public local authority within the EU, or an international body to which at least one EU member belongs. | 35%** | | A sub-fund may invest up to 100% in as few as six issues if it is investing in accordance with the principles of risk spreading and the sub-fund invests no more than 30% in any one issue |
| B. Bonds subject to certain legally defined investor protections* and issued by a credit institution domiciled in the EU** | 25% | | 80% in bonds from all issuers or bodies in whose a sub-fund has invested more than 5% of assets. |
| C. Any transferable securities and money market instruments other than those described in rows A and B above. | 10%*** | 35% | 20% in all companies within a single issuer 40%, in aggregate, in all issuers or bodies in which a sub-fund has invested more than 5% of its assets. |
| D. Credit institution deposits | 20% | 20% | |
| E. OTC derivatives with a counterparty that is a credit institution as defined in row 7 (previous table) | 10% exposure | | |
| F. OTC derivatives with any other counterparty | 5% exposure | | |
| G. Units of UCITS or UCIs as defined in rows 3 and 4 (previous table). | 20% | With no specific statement of policy, 10%; with a statement, 30% in UCI, 100% in UCITS | UCI compartments whose assets are segregated are each considered a separate UCI. Assets held by the UCITS/UCIs do not count for purposes of complying with rows A - F of this table. |

^{*} Bonds must invest the proceeds from their offerings to maintain full liability coverage and to give priority to bond investor repayment in case of issuer bankruptcy.

^{**} Not applicable to MMF Sub-Fund

^{***} For index-tracking sub-funds, increases to 20%, so long as the index is a published, sufficiently diversified index that is adequate as a benchmark for its market and is recognised by the CSSF. This 20% increases to 35% (but for one issuer only) in exceptional circumstances, such as when the security is highly dominant in the regulated market in which it trades.

Limits to prevent significant influence

These limits, which apply at the SICAV level, except in respect of the MMF Sub-Funds, are intended to prevent the SICAV from the risks that could arise for it and the issuer if the SICAV were to own a significant percentage of a given security or issuer.

Category of securities Maximum ownership, as a % of the total value of the securities issue

| Securities carrying voting rights | Less than would allow the SICAV significant management influence | _ |
|---|--|--|
| Non-voting securities of any one issuer | 10% | |
| Debt securities of any one issuer | 10% | These limits can |
| Money market securities of any one issuer | 10% | be disregarded at purchase if not calculable at that |
| Shares of any one UCITS or UCI | 25% | time. |

These rules do not apply to:

- securities described in row A (previous table)
- shares of EU funds that represent the only way a sub-fund can invest in the EU fund's home country and that comply with the applicable articles of the 2010 Law

Feeder Funds

The SICAV can create sub-funds, other than MMF Sub-Funds, that qualify as a master fund or a feeder fund. It can also convert existing sub-funds into feeder funds, or switch any feeder fund to a different master fund. The rules below apply to any sub-fund that is a feeder fund.

| Security | Investment Requirements | Other Terms and Requirements |
|---|----------------------------|---|
| Units of the master fund | At least 85% of assets. | |
| Derivatives and ancillary liquid assets | Up to 15% of assets. | Derivatives must only be used for hedging. In measuring derivatives exposure, the sub-fund must combine its own direct exposure with the exposure created by the master fund. |

The master fund and feeder fund must have the same business days, share valuation days and, unless otherwise disclosed in the table hereafter, the same financial year:

| Feeder Funds | | Master Funds | | | |
|--|---------|---|-------------|--|--|
| Financial year | | Financial Year | | | |
| Amundi Funds Montpensier M Climate Solutions | 30 June | Montpensier M Climate Solutions | 31 December | | |
| Amundi Funds Montpensier Great European Models SRI | 30 June | Montpensier Great European Models SRI | 31 December | | |
| Amundi Funds Impact Green Bonds | 30 June | Amundi Responsible Investing – Impact Green Bonds | 31 May | | |

The cut-off times for order processing must be coordinated so that orders for shares of the feeder fund can be processed and the resulting orders for shares of the master fund can be placed before the master fund's cut-off time of the same day.

Rules related to MMF SUB-FUNDS

The SICAV can create MMF sub-funds that qualify as standard variable net asset value MMF Sub-Funds as per the MMF Regulation. It can also convert existing sub-funds into MMF Sub-Funds or any MMF Sub-Fund to a different sub-fund's type.

Shareholders of MMF Sub-Fund should be made aware that the rules set under MMF Regulation in such regulation regarding notably permitted securities or transaction and portfolio diversification partially differ from those disclosed in the 2010 Law, notably as regards permitted assets, diversification rules and the use of financial derivative instruments.

Except (i) in exceptionally unfavourable market conditions where a temporary breach of the 20% limit is required by the circumstances and justified having regard to the interests of the shareholders, sub-funds of the Company may hold up to 20% of their net assets in ancillary liquid assets (as defined in point 7 of the table below), in order to cover current or exceptional payments, or for the time necessary to reinvest in eligible assets or for a period of time strictly necessary in case of unfavourable market conditions MMF Sub-Funds' permitted securities and transactions

The table below describes the types of financial instruments that are allowable to any MMF Sub-Fund under the MMF Regulation.

Security / Transaction

2. Money

row 1.

instruments

requirements

do not meet the

Requirements

Valuation

whenever

possible.

otherwise

otherwise

mark-to-market

mark-to-model

1. Eligible money market instruments

market

that

Must be listed or dealt on an official stock exchange in an eligible state, or must trade in a regulated market in an eligible state that operates regularly, is recognised, and is open to the public.

Must be subject (either at the issue or the issuer level) to regulation for the purpose of protecting investors and savings, and provided that they

- issued or guaranteed by a central, regional or local authority or a central bank of a EU member, the European Central Bank, the EU, the European Investment Bank, a non-Member State or, in the case of a Federal State, by one of the members making up the federation, or by a public international body to which one or more Member States belong.
- issued by an issuer or undertaking whose securities qualify under row 1 above, or
- issued or guaranteed by an issuer that is subject to EU prudential supervision rules or to other prudential rules the CSSF accepts as equivalent.

Can also qualify if issuer belongs to a category recognized by the CSSF, is subject to investor protections that are equivalent to those described directly at left, and meets one of the following criteria:

- issued by a company with at least EUR 10 million in capital and reserves that publishes annual account and
- issued by an entity dedicated to financing a group of companies at least one of which is publicly listed or by an entity dedicated to financing securitisation vehicles that benefit from a banking liquidity line

Money market instruments including financial instruments issued or guaranteed separately or jointly by the European Union, the national, regional and local administrations of the Member States or their central banks, the European Central Bank, the European Investment Bank, the European Investment Fund, the European Stability Mechanism, the European Financial Stability Facility, a central authority or central bank of a third country, the International Monetary Fund, the International Bank for Reconstruction and Development, the Council of Europe Development Bank, the European Bank for Reconstruction and Development, the Bank for International Settlements or any other relevant international financial institution or organisation to which one or more Member States belong.

mark-to-market whenever possible, at mark-to-model

Must display one of the following alternative characteristics:

- legal maturity at issuance of 397 days or less;
- · residual maturity of 397 days or less;
- residual maturity until the legal redemption date of less than or equal to two (2) years. provided that the time remaining until the next interest rate reset date is 397 days or less (floating-rate money-market instruments and fixed-rate money-market instruments hedged by a swap arrangement shall be reset to a money market rate or index).

Money market instruments issued or guaranteed by the European Union, a central authority or central bank of a Member State, the European Central Bank, the European Investment Bank, the European Stability Mechanism or the European Financial Stability Facility are not subject to the Internal Credit Quality Assessment Procedure described section "Internal Credit Quality

under Assessment Procedure applicable for MMF Sub-Funds".

3. Units or shares of

Only short-term MMFs and standard MMFs authorised under the MMF Regulation and:

- no more than 10 % of the assets of the targeted MMF are able, according to the targeted MMF's rules or instruments of incorporation, to be invested in aggregate in units or shares of other MMFs;
- the targeted MMF does not hold Shares in the MMF Sub-Fund and shall not invest in the MMF Sub-Fund during the period in which the MMF Sub-Fund holds units or shares in it.

Where the targeted MMF is managed, whether directly or under a delegation, by the same manager as that of the MMF Sub-Fund or by any other company to which the manager of the MMF Sub-Fund is linked by common management or control¹, or by a substantial direct or indirect holding, the manager of the targeted MMF, or that other company, is prohibited from charging subscription or redemption fees on account of the investment by the MMF Sub-Fund in the units or shares of the targeted MMF.

net asset value issued by the targeted MMF

4. Reverse Repurchase agreements

The assets received shall be money market instruments in rows 1. and 2, shall not be sold, reinvested, pledged or otherwise transferred and shall be sufficiently diversified and issued entities independent from and expected not to display a high correlation with the performance of the counterparty.

Securitisations and ABCPs shall not be received by the Fund as part of a reverse repurchase agreement.

The market value of the assets received is at all times at least equal to the value of the cash paid out.

The full amount of cash must be recallable at any time on either an accrued basis or a mark-to-market basis

On a temporary basis only, for no more than

management purposes and not for investment

The counterparty receiving assets transferred by the Fund as collateral under the repurchase

seven working days, only for liquidity

purposes

Cash received as part of repurchase agreement may also be invested (but shall not otherwise be invested in other eligible assets, transferred or otherwise reused) in liquid transferable securities or money market instruments other than those under rows 1. and 2. and assets received as part of reverse repurchase agreement may be liquid transferable securities or money market instruments other than those under rows 1. and 2.. provided that these assets are issued or guaranteed by the EU, a central authority or central bank of a EU Member State, the European Central Bank, the European Investment Bank, the European Stability Mechanism or the European Financial Stability Facility or issued or guaranteed by a central authority or central bank of a third country.

Assets received as collateral must be subject to an haircut policy in full compliance with the provisions of the Commission Delegated Regulation (EU) 2018/990 of 10 April 2018 amending and supplementing Regulation (EU) 2017/1131 of the European Parliament and of the Council with regard to simple, transparent and standardised (STS) securitisations and asset-backed commercial papers (ABCPs), requirements for assets received as part of reverse repurchase agreements and credit quality assessment methodologies.

mark-to-market whenever possible, at mark-to-model otherwise

deemed to be

deemed to be

the full amount

thereof, unless in

any case the

same is unlikely

to be paid or received in full,

in which case the

shall be arrived

at after making

such discount as

the Board may

such case to

reflect the true

thereof

value

consider

appropriate

value thereof

agreement is prohibited from selling, investing, pledging or otherwise transferring those assets without the Fund's prior consent.

The cash received may be placed on deposits and may not exceed 10 %.

The Fund must have the right to terminate the agreement at any time upon giving prior notice of no more than two working days.

6. Credit institution deposits

5. Repurchase

agreements

Must be able to be repayable on demand or is able to be withdrawn at any time and must not have a maturity longer than 12 months (with the exclusion of bank deposits at sight).

Institutions either must be headquartered in an EU Member State or, if not, subject to EU prudential rules or to other prudential rules considered equivalent.

the full amount thereof, unless in any case the same is unlikely to be paid or received in full. in which case the value thereof shall be arrived at after making such discount as the Board may consider appropriate in such case to reflect the true value thereof

7. Ancillary assets

liquid Bank any

Bank deposits at sight that are accessible at any time.

8. Derivatives

Must be dealt in on a regulated market as referred to in row 1 or OTC and all of the following conditions are fulfilled:

- the underlying of the derivative instrument consists of interest rates, foreign exchange rates, currencies or indices representing one of those categories;
- the derivative instrument serves only the purpose of hedging the interest rate or exchange rate risks inherent in other investments of the Fund;
- the counterparties to OTC derivative transactions are institutions subject to prudential regulation and supervision and belonging to the categories approved by the competent authority of the Fund;
- the OTC derivatives are subject to reliable and verifiable valuation on a daily basis and can be sold, liquidated or closed by an offsetting transaction at any time at their fair value at the Fund's initiative.

Assets received as collateral are subject to CSSF circulars 14/592.

The assets other than cash received as collateral shall be assets in rows 1 to 3, shall not be sold, reinvested, pledged or otherwise transferred and shall be sufficiently diversified and issued entities independent from and expected not to display a high correlation with the performance of the counterparty. Cash received as collateral may only be placed on deposits or invested in money market instruments or short term MMFs compliant with MMF Regulation. Assets received as collateral are subject to the haircut policy described in the collateral policy of the SICAV which is available on the website

at www.amundi.com.

mark-to-market whenever possible, at mark-to-model otherwise

Securitisations and/or ABCPs

Must be sufficiently liquid and consist of any of the following having a legal maturity at issuance or a residual maturity of 2 years or less and the time remaining until the next interest rate reset date is 397 days or less:

- a securitization qualifying as a "Level 2B asset" within the meaning of Article 13 of the Commission Delegated Regulation (EU) 2015/61,
- an ABCP issued by an ABCP program which fulfilled the requirements stated in Article 11 of the MMF Regulation
- a simple, transparent and standardized (STS) ABCP or securitization

In respect of a securitization, must be an amortising instrument and have a WAL of two (2) years or less.

mark-to-market whenever possible, at mark-to-model otherwise

Other assets than those under above rows 1. to 9., short selling, borrowing or cash lending, direct or indirect exposure to equity or commodities, including via derivatives, certificates representing them, indices based on them, or any other means or instrument that would give an exposure to them and securities lending agreements or securities borrowing agreements, or any other agreement that would encumber the assets of the MMF Sub-Fund are not allowed.

A targeted MMF is considered to be linked to the Fund if both are managed or controlled by the same or affiliated management companies, or if the Fund directly or indirectly holds more than 10% of capital or voting rights of the targeted MMF.

MMF Sub-Fund's diversification and concentration limitsTo ensure diversification, any MMF Sub-Fund is subject to the following diversification rules.

| | Maximum investment/exposure, as a % of sub-fund assets | | | | | | |
|--|--|----------------------------|---|--|--|--|--|
| Category of securities | In any one issuer | In aggregate | Other | | | | |
| A. Money market instruments issued or guaranteed separately or jointly by the European Union, the national, regional and local administrations of the Member States or their central banks, the European Central Bank, the European Investment Bank, the European Investment Bank, the European Investment Fund, the European Stability Mechanism, the European Financial Stability Facility, a central authority or central bank of an OECD country, the People's Republic of China, Hong-Kong and/or Singapore, the International Monetary Fund, the International Bank for Reconstruction and Development, the Council of Europe Development Bank, the European Bank for Reconstruction and Development, the Bank for International Settlements, or any other relevant international financial institution or organisation to which one or more Member States belong. | | | Up to 100%, upon authorisation of the CSSF and provided the MMF Sub-Fund - holds securities from at least six different issues by the issuer, - limits the investment in money market instruments from the same issue to a maximum of 30 % of its assets | | | | |
| B. Money market instruments, securitisations and ABCPs issued by the same body issued by the same body | 5% | | Derogation: a VNAV MMF Sub-Fund may invest up to 10 % provided that the total value of such money market instruments, securitisations and ABCPs held in each issuing bodies in each of which it invests more than 5 % of its assets does not exceed 40 % of the value of its assets. Aggregate exposure to securitisations and ABCP up to 20% (15% for non STS ones). | | | | |
| C. Credit institution deposits made with the same credit institution | 10% | 15% in a single body | | | | | |
| D. OTC derivatives with any other counterparty | 5% | | | | | | |
| E. Units or shares of MMFs | 5% in a single targeted MMF | | Maximum 17,5% in aggregate in targeted MMFs. Where 10 % or more are invested in targeted MMF, the Sub-Fund shall disclose the maximum level of the management fees that may be charged to the MMF Sub-Fund itself and to the other MMFs in which it invests and the annual report shall indicate the maximum proportion of management fees charged to the MMF Sub-Fund itself and to the other MMFs in which it invests. | | | | |
| F. bonds issued by a single credit institution having its registered office a Member State and which is subject, by law, to special public supervision designed to protect bond-holders. | 10% | | Sums deriving from the issue of these bonds must be invested in assets which, during the whole period of validity of such bonds, are capable of covering claims attaching to the bonds and which, in the event of failure of the issuer, would be used on a priority basis for the reimbursement of the principal and payment of the accrued interest. When a MMF Sub-Fund invests more than 5 % of its assets in such bonds issued by a single issuer, the total value of those investments shall not exceed 40 % of the value of the assets of the Fund. | | | | |
| G. bonds issued by a single credit institution where the requirements set out in point (f) of Article 10(1) or point (c) of Article 11(1) of the Delegated Regulation (EU) 2015/61 are met. | 20% | in such bo | MF Sub-Fund invests more than 5 % of its assets nds issued by a single issuer, the total value of stments shall not exceed 60 % of the value of the re Fund. | | | | |

H. Reverse Repurchase Agreement

Received assets: exposure to a given issuer up to 15%, except where those assets take the form of money market instruments that fulfil the requirements of the 100% derogation under row 1;

Aggregate amount of cash provided to the same counterparty up to 15 %.

Companies which are included in the same group for the purposes of consolidated accounts, as defined in Directive 2013/34/EU on the annual financial statements, consolidated financial statements and related reports of certain types of undertakings, or in accordance with recognised international accounting rules are regarded as a single body for the purpose of calculating the limits above.

A MMF or MMF Sub-Fund shall be regarded as a separate MMF for the purpose of calculating the limits above.

A MMF Sub-Fund may not hold any voting rights which would enable it to exercise significant influence over the management of an issuing body. Moreover, A MMF Sub-Fund may hold no more than 10 % of the money market instruments, securitisations and ABCPs issued by a single body. This limit is waived as regards money market instruments issued or guaranteed by the European Union, national, regional and local administrations of the Member States or their central banks, the European Central Bank, the European Investment Bank, the European Investment Fund, the European Stability Mechanism, the European Financial Stability Facility, a central authority or central bank of a third country, the International Monetary Fund, the International Bank for Reconstruction and Development, the Council of Europe Development Bank, the European Bank for Reconstruction and Development, the Bank for International Settlements, or any other relevant international financial institution or organisation to which one or more Member States belong.

Portfolio rules for standard MMF Sub-Funds

A standard MMF Sub-Fund shall comply on an ongoing basis with all of the following requirements:

- its portfolio is to have at all times a WAM of no more than 6 months;
- its portfolio is to have at all times a WAL of no more than 12 months, subject to the second and third subparagraphs;
- at least 7,5 % of its assets are to be comprised of daily maturing assets, reverse repurchase agreements which can be terminated by giving prior notice
 of one working day or cash which can be withdrawn by giving prior notice of one working day. A standard MMF Sub-Fund is not to acquire any asset
 other than a daily maturing asset when such acquisition would result in that MMF Sub-Fund investing less than 7,5 % of its portfolio in daily maturing
 assets:
- at least 15 % of its assets are to be comprised of weekly maturing assets, reverse repurchase agreements which can be terminated by giving prior notice of five working days. A standard MMF Sub-Fund is not to acquire any asset other than a weekly maturing asset when such acquisition would result in that MMF Sub-Fund investing less than 15 % of its portfolio in weekly maturing assets:
- for the purpose of the calculation referred to above, money market instruments or units or shares of other MMFs may be included within the weekly maturing assets up to 7,5 % of its assets provided they are able to be redeemed and settled within five working days.

For the purposes of the second point above, when calculating the WAL for securities, including structured financial instruments, a standard MMF Sub-Fund shall base the maturity calculation on the residual maturity until the legal redemption of the instruments. However, in the event that a financial instrument embeds a put option, a standard MMF Sub-Fund may base the maturity calculation on the exercise date of the put option instead of the residual maturity, but only if all of the following conditions are fulfilled at all times:

- the put option is able to be freely exercised by that Standard MMF Sub-Fund at its exercise date;
- the strike price of the put option remains close to the expected value of the instrument at the exercise date;
- the investment strategy of that standard MMF Sub-Fund implies that there is a high probability that the option will be exercised at the exercise date.

By way of derogation, when calculating the WAL for securitisations and ABCPs, a standard MMF Sub-Fund may instead, in the case of amortising instruments, base the maturity calculation on one of the following:

- the contractual amortisation profile of such instruments;
- the amortisation profile of the underlying assets from which the cash-flows for the redemption of such instruments result.

If the limits referred to above are exceeded for reasons beyond the control of the MMF Sub-Fund or as a result of the exercise of subscription or redemption rights, that MMF Sub-Fund shall adopt as a priority objective the correction of that situation, taking due account of the interests of its Shareholders.

A standard MMF Sub-Fund shall not take the form of a public debt CNAV MMF Sub-Funds or a LVNAV MMF Sub-Funds.

Internal Credit Quality Assessment Procedure applicable tor MMF Sub-Funds

Description of the purpose of the procedure

The Management Company bears final responsibility for the establishment, implementation and constant application of an internal credit quality assessment procedure for determining the credit quality of money markets instruments, securitisations and ABCPs which characteristics have been defined as follows:

The purpose of the internal credit quality assessment procedure is to establish the principles and methodologies that must be applied systematically to determine the investable quality of credits for the Company, in accordance with the MMF Regulation. The procedure specifies the process by which inter alia deteriorating credits should be monitored in order to avoid keeping credits that may default.

The internal credit quality assessment procedure has been defined by the Credit Risk Committee under the responsibility of the Management Company. The Credit Risk Committee is held at Amundi group level and is independent from the investment teams.

An independent credit analysis and limits management team operating under the responsibility of the Management Company, at Amundi group level and based in Paris (France) implements the methodologies that are applicable to all the key stages of the investment cycle: collection of information, analyses

and assessments of the credit quality, recommendations for validation by the Credit Risk Committee, monitoring of the credits as validated by the Committee, specific monitoring of deteriorating credits and alert cases, management of cases in breach of limits.

The methodologies are reviewed and validated as many times as necessary and at least once a year, in order to adapt them to the current portfolio and to external conditions. In case of change of methodologies, all affected internal credit assessments are reviewed as soon as possible in compliance with the MMF Regulation.

Credits eligible for the money market funds are reviewed at least once a year, and as many times as required by developments impacting the credit quality.

Description of the inputs for the credit quality assessment

The methodologies for the assessment of the credit quality address the profitability, solvency and liquidity, based on specific quantitative and qualitative elements that vary depending on the type of issuers (national, regional or local administrations, financial corporations, and non-financial corporations), and the type of asset class/instrument (unrated, securitized, covered, subordinated, etc.).

The methodologies take into account quantitative and qualitative indicators that make it possible to assess in a prudent, systematic and permanent manner the reliability of the information and the visibility in the short and medium term for the viability of the issuer (both from an intrinsic point of view and in the context in which the issuer operates) and issuances.

The relevant criteria that are used for the analysis vary depending on the types of issuers and their sectors of activity. The following elements are taken into account:

- quantitative indicators, such as reported operating and financial data, are analyzed not only at accounts closing, but also in trend over time, and reassessed if necessary, in order to estimate the profitability, solvency, risk of failure and liquidity ratios that are considered to be as representative as possible;
- qualitative indicators, such as access to funding, operational and business management, strategy, governance, reputation, are evaluated in terms of their consistency, credibility or viability in the short and medium term as well as in the light of the macroeconomic and financial market situation;
- the short term nature of the asset/instrument.
- for structured financial instruments, the operational and counterparty risk inherent within the structured financial transaction and, in case of exposure to securitisations, the credit risk of the issuer, the structure of the securitisation and the credit risk of the underlying assets.

The sources of information are of sufficient, multiple, up-to-date and reliable quality, based on an efficient system, consisting of:

- at the source: annual reports and publications on the issuers' sites, presentations of issuers in the context of bilateral meetings (one-on-ones) or road shows.
- in the market: verbal or written presentations by rating agencies, internal/external sell-side research, or media/public information.

Description of the credit quality assessment methodology

The assessment of the credit quality gives rise to a recommendation indicating a level of risk-code and a limit per management desk. The risk codes represent the varying levels of credit quality, the scale ranging from 1 (solid) to 6 (low). In case of developments and events affecting the quality of the credits adversely to varying degree of seriousness, the risk-codes are downgraded accordingly, to the bottom of risk-code 4, risk-code 5, or 6. There is no mechanistic reliance on external ratings. A new credit quality assessment is undertaken whenever there is a material change that could have an impact on the existing assessment of the issuer and instrument, as further required and governed under relevant regulation issued by ESMA.

The limits are determined according to the credit quality, the size of the issuer and the share in the consolidated debt of the issuer.

The Credit Risk Committee is convened every month, and if necessary, at any time on an ad hoc basis, and validates the credit recommendations that must be pre-validated by the Head in charge of the credit risk analysis and limits management.

The Credit Risk Committee is chaired by the Deputy General Manager of Amundi group and in his absence by the Head of Risk of Amundi group. The Committee is also composed of the permanent members who are the Heads (and in their absence, their alternates) of the supervised business lines, including the Money Market, Compliance and Audit business lines, and managers of the Risk Management and Credit Analysis within the Risk business line.

Credit recommendations validated by the Credit Risk Committee are communicated to the Management Company that shall review and validate them at adequate frequency. Divergence on any recommendation shall be communicated to the Credit Risk Committee and Head in charge of the credit risk analysis and limits management for consideration of the Management Company's opinion.

If case of breach, the relevant procedure applies in order to regularize the situation:

- either by an immediate sale of the assets in breach, to comply with the limits,
- either by an extinguishing management of the assets in breach which is then followed in excess, if justified,
- or by increasing the limit absorbing the excess, if justified.

These decisions must be recorded in writing in accordance with Article 7 of the Delegated Regulation (EU) 2018/990.

Liquidity management and KYC

The Investment Manager of any MMF Sub-Fund consistently applies liquidity management procedures for assessing the capacity of any MMF Sub-Fund to maintain an adequate level of liquidity under consideration of the liquidity profiles of the relevant sub-fund's various assets and the fund concentrations and flow volatilities anticipated on basis of shareholders' related know you customer information (that includes various elements like their size, any correlation between them and past behaviors) and other liabilities impacting the Sub-Fund's assets.

TYPES OF DERIVATIVES THE SUB-FUNDS MAY USE

A derivative is a financial contract whose value depends on the performance of one of more reference assets (such as a security or basket of securities, an index or an interest rate). Always consistent with its investment policy, each Sub-Fund may invest in any type of financial derivative instrument. (for MMF Sub-Funds, refer to "Rules related to MMF Sub-funds" on page 254.) These may include the following types currently making up the most common derivatives:

- currency forwards (including non-deliverable forwards), currency options currency swaps, equity swaps, futures contracts, interest rate swaps, inflation-linked swaps, interest rate swaps options, options on futures contracts, contracts for difference, volatility futures, variance swaps, warrants.
- TRS are contracts where one party transfers to another party the total performance of a reference assets, including all interest, fee income, market gains or losses, and credit losses. The maximum and expected exposure of the Sub-Funds' assets to TRS are disclosed in the Prospectus. In certain circumstances these proportions may be higher.
- credit derivatives, such as credit default swaps are contracts where a bankruptcy, default, or other "credit event" triggers a payment from one party to the other
- TBA derivatives (forward contracts on a generic pool of mortgages.
 Overall characteristics of this pool is specified but the exact securities to be delivered to the buyer are determined 2 days before delivery, rather than at the time of the original trade)
- structured financial derivatives, such as credit-linked and equitylinked securities
- contracts for difference are contracts whose value is based on the difference between two reference measurements such as a basket of securities

Futures are generally exchange-traded. All other types of derivatives are generally OTC. For any index-linked derivatives, the index provider determines the rebalancing frequency.

The Sub-Fund will, at any given time, be capable of meeting all its payment and delivery obligations incurred by transactions involving derivatives.

PURPOSES OF DERIVATIVES USE

Consistent with its investment policy, a sub-fund other than a MMF Sub-Fund may use derivatives for hedging against various types of risk, for efficient portfolio management or to gain exposure to certain investments or markets

Feeder sub-funds may invest up to 15% in derivatives for hedging only. MMF sub-funds may use derivatives only for the purpose of hedging the interest rate or exchange rate risk inherent in other investment of the relevant MMF sub-fund.

Currency hedging A sub-fund may engage in direct hedging (taking a position in a given currency that is in the opposite direction from the position created by other portfolio investments) and in cross-hedging (reducing the effective exposure to one currency while increasing the effective exposure to another).

Currency hedging can be done at the sub-fund level and at the share class level (for share classes that are hedged to a different currency than the sub-fund's base currency).

When a sub-fund holds assets that are denominated in multiple currencies, there is a greater risk that currency fluctuations will in practice not be fully hedged.

Interest rate hedging For interest rate hedging, the sub-funds typically use interest rate futures, interest rate swaps, writing call options on interest rates or buying put options on interest rates.

Credit risk hedging A sub-fund can use credit default swaps to hedge the credit risk of its assets. This includes hedges against the risks of specific assets or issuers as well as hedges against securities or issuers to which the sub-fund is not directly exposed.

Duration hedging seeks to reduce the exposure to interest rates

parallel shifts along the curves. Such hedging can be done at the subfund level and at the share class level (for DH share classes). Duration hedged share classes are no longer available for subscription

At the share class level, this technique aims to cover the duration of the Vreference benchmark of the sub-fund.

Efficient portfolio management The sub-funds other than MMF Sub-Funds can use any allowable derivative for efficient portfolio management. Efficient portfolio management includes cost reduction, cash management, the orderly maintenance of liquidity and related practices (for instance, maintaining 100% investment exposure while also keeping a portion of assets liquid to handle redemptions of shares and the buying and selling of investments). Efficient portfolio management does not include any activities that create leverage at the overall portfolio level.

Gaining exposure The sub-funds, other than MMF Sub-Funds, can use any allowable derivative as a substitute for direct investment, that is, to gain investment exposure to any security, market, index, rate, or instrument that is consistent with the sub-fund's investment objective and policy. This exposure may exceed the one than would be obtained through direct investment in that position (leverage effect).

A sub-fund can also sell a credit default swap as a way of gaining a specific credit exposure. Selling a credit default swap could generate large losses if the issuer or security on which the swap is based experiences a bankruptcy, default or other "credit event".

TECHNIQUES AND INSTRUMENTS ON SECURITIES FINANCING TRANSACTIONS

Consistent with its investment policy each sub-fund may use the techniques and instruments on securities financing transactions described in this section. MMF Sub-Funds are subject to specific constraints as further described under the "Rules related to MMF Sub-Funds"

Each sub-fund must ensure that it is able at all times to meet its redemption obligations towards shareholders and its delivery obligations toward counterparties.

No sub-fund may sell, pledge, or give as security any securities received through these contracts.

Securities lending and borrowing

In securities lending and borrowing transactions, a lender transfers securities or instruments to a borrower, subject to a commitment that the borrower will return equivalent securities or instruments on a future date or when requested by the lender. Securities and instruments that may be subject to lending include equities, bonds, money market instruments and exchange-traded funds. Through such transactions, a sub-fund other than a MMF Sub-Fund may lend securities or instruments with any counterparty that is subject to prudential supervision rules considered by the CSSF as equivalent to those prescribed by EU law.

A sub-fund other than a MMF Sub-Fund may lend portfolio securities either directly or through one of the following:

- a standardised lending system organised by a recognised clearing institution
- a lending system organised by a financial institution that specializes in this type of transaction

The borrower must provide a guarantee, in the form of collateral, that extends throughout the loan period and is at least equal to the global valuation of the securities lent, plus the value of any haircut considered appropriate in light of the collateral quality.

Each sub-fund other than a MMF Sub-Fund may borrow securities only in exceptional circumstances, such as:

- when securities that have been lent are not returned on time
- when, for an external reason, the sub-fund could not deliver securities when obligated to

Reverse repurchase and repurchase agreement transactions

Under these transactions, the sub-fund respectively buys or sells securities and has either the right or the obligation to sell back or buy back (respectively) the securities at a later date and a specific price. A sub-fund may enter into repurchase agreements only with

counterparties that are subject to prudential supervision rules considered by the CSSF as equivalent to those prescribed by EU law.

The securities and counterparties allowed for these operations must comply with CSSF circulars 08/356 (for sub-funds other than MMF Sub-Funds) and circular 14/592 and the MMF Regulation for MMF Sub-Funds.

Acceptable Collateral

As part of OTC Derivative transactions (including Total Return Swaps) and temporary purchases and sales of securities, the sub-fund other than MMF Sub-Funds may receive securities and cash as a guarantee (collateral). For MMF Sub-Funds related rules on acceptable collateral, refer to the "Rules related to MMF Sub-Funds".

Any collateral received other than cash should be of high quality, highly liquid and traded on a regulated market or multilateral trading facility with transparent pricing in order that it can be sold quickly at a price that is close to pre-sale valuation.

It should be sufficiently diversified in terms of country, markets, issue and issuers and shall not entail on an aggregate basis an exposure to a given issuer for more than 20 %* of its Net Asset Value (* 30% for specific issuers in accordance with CSSF circular 14/592).

Securities received as collateral, in compliance with and as listed in the CSSF circular 08/356 (for sub-funds other than MMF Sub-Funds) and CSSF circular 14/592 must adhere to the criteria defined by the Management Company. They must be:

- liquid;
- transferable at any time;
- diversified in compliance with the relevant sub-fund's eligibility, exposure and diversification rules;
- issued by an issuer that is not an entity of the counterparty or its group and it is expected not to display a high correlation of the performance of the counterparty.

For bonds, securities will also be issued by high-quality issuers located in the OECD whose minimum rating may be AAA to BBB- on Standard & Poor's rating scale or with a rating deemed equivalent by the Management Company. Bonds must have a maximum maturity of 50 years.

Cash collateral received should only be (i) placed on deposit with entities prescribed in Article 41 1) (f) of the 2010 Law, (ii) invested in high-quality government bonds, (iii) used for the purpose of reverse repo transactions provided the transactions are with credit institutions subject to prudential supervision and the concerned Sub-Fund is able to recall at any time the full amount of cash on accrued basis, (iv) invested in short-term money market funds as defined in the MMF Regulation

These criteria are detailed in a Risks policy which can be viewed on the website at www.amundi.com and may be subject to change, especially in the event of exceptional market circumstances.

The assets received as collateral are held in custody by the Depository.

Valuation of collateral

Collateral received is valuated daily at market price (mark-to-market).

Haircuts may be applied to the collateral received (which depends on the type and sub-types of collaterals), taking into account credit quality, price volatility and any stress-test results. Haircuts on debt securities are namely based on the type of issuer and the duration of these securities. Higher haircuts are used for equities.

Margin calls are in principle made daily unless stipulated otherwise in a framework agreement covering these transactions if it has been agreed with the counterparty to apply a trigger threshold.

The collateral policy of the SICAV is made available to investor on the website at $\underline{www.amundi.com}$.

Reinvestment of cash provided as guarantee

Any cash provided as a guarantee can only be reinvested in keeping with CSSF circular 08/356 (for sub-funds other than MMF Sub-Funds) and CSSF circular 14/592.

Any other assets provided as a guarantee will not be be sold, re-invested or pledged

For MMF Sub-Funds related rules on reinvestment of cash, refer to the "Rules related to MMF Sub-funds".

Costs and fees

The net revenues (that represent the gross revenues minus the direct and indirect operational costs and fees) achieved from techniques and instruments on securities financing transactions remain with the relevant sub-fund. Direct and indirect operational costs and fees may be deducted from the gross revenues delivered to the sub-fund. These costs represent 35% of the gross revenues and are paid to Amundi Intermediation for its role as securities' lending agent. Out of the 35% it receives, Amundi Intermediation, covers its own fees and costs and shall pay any relevant direct fee and cost (including 5% to CACEIS Bank acting as collateral agent). For repurchase transactions, all revenues remain with the funds, and standard transaction costs of 0.005% on gross value of the transaction are separately charged Such direct fees and costs are determined in accordance with market practice and consistent with the current market levels. The remaining 65% of the gross revenue goes to the Fund.

As of the prospectus date, Amundi Intermediation acts as Securities Lending Agent. It is in charge of counterparty selection and best execution. The Custodian, Caceis Bank, Luxembourg Branch acts as collateral manager. Both Amundi Intermediation and Caceis Bank, Luxembourg Branch are related parties to the Management Company, Amundi Luxembourg S.A.. The counterparties with whom securities lending transactions are entered will be detailed in the Annual Report of the Fund.

Counterparties

Counterparties are selected through a strict selection process. Counterparties analysis is based on credit risk analysis based on financial risk analysis (such as but not limited to earnings analysis, profitability evolution, structure of balance sheet, liquidity, capital requirement), and operational risk (such as but not limited to country, activity, strategy, business model viability, risk management and management track record).

The selection:

- only concerns financial institutions of OECD countries (without any legal status criteria) whose minimum rating ranges between AAA to BBB- by Standard and Poor's, at the moment of transaction's, or considered to be equivalent by the Management Company according its own criteria and
- is made from among reputable financial intermediaries on the basis of multiple criteria related to the provision of research services (fundamental financial analysis, company information, value added by partners, solid basis for recommendations, etc.) or execution services (access to market information, transaction costs, execution prices, good transaction settlement practices, etc.).

In addition, each of the counterparties retained will be analysed using the criteria of the Risk Department, such as country, financial stability, rating, exposure, type of activity, past performance, etc.

The selection procedure, implemented annually, involves the different parties of the front office and support departments. The brokers and financial intermediaries selected through this procedure will be monitored regularly in accordance with the Execution Policy of the Management Company.

As of the prospectus date, Amundi Intermediation acts as securities lending agent and as executing platform for repurchase transactions and reverse repurchase transactions. It is in charge of counterparty selection and best execution. The Depositary, Caceis Bank, Luxembourg Branch, acts as collateral manager and performs the settlement of securities lending transactions. Both Amundi Intermediation and Caceis Bank, Luxembourg Branch are related parties to the Management Company, Amundi Luxembourg S.A. Such transactions may be executed with related parties, belonging to Credit Agricole Group such as Crédit Agricole CIB, CACEIS, Credit Agricole S.A. and other entities. The counterparties with whom securities lending transactions and/or reverse repurchase agreement are entered will be detailed in the annual report of the SICAV.

LIMITATIONS ON EXPOSURE TO DERIVATIVES

For as long as may be necessary to comply with Taiwanese regulations, each of the following Sub-Funds intends to limit its investments (total commitments taken and premiums paid) in derivatives (including derivatives used for hedging and netting purposes), to 40% of its net asset value:

US Short Term Bond
US Bond
Strategic Income
US High Yield Bond
Pioneer Global High Yield Bond
Emerging Markets Bond
Euroland Equity
Net Zero Ambition Top European Players
European Equitiy Small Cap
US Pioneer Fund
US Equity Research
Emerging Europe Middle East and Africa
Global Ecology ESG
Euro High Yield Bond
European Equity Conservative

Use of securities financing transactions and total return swaps

The sub-funds will not use buy-sell back transactions, sell-buy back transactions, securities borrowing and margin lending transactions in the meaning of Regulation (EU) 2015/2365 of the European Parliament and of the Council of 25 November 2015 on transparency of securities financing transactions and of reuse (SFTR) and the MMF Sub-Funds will not use any other EPM techniques than those provided in table under section "MMF Sub-Fund permitted securities and transactions".

As précised in the below table, the sub-funds use securities financing transactions and total return swaps on continuous basis and/or temporary basis for following purposes:

When used for efficient portfolio management (indicated below with "EPM"), techniques and instruments on securities financing transactions are helping to meet any investment objective, for example to achieve exposure to assets while limiting costs, reducing risks, offer combined investments and/or facilitate the access to the market in a timely manner. For example, total return swaps may be used to gain exposure and benefit from the returns on a reference asset without purchasing the asset directly.

When used for **cash management (indicated below with "Cash Manag.")**, securities financing transactions are used as a treasury management tool, to facilitate a cost efficient flow of cash with the objective to contribute to a complementary financing of its investment strategies (repurchase agreements) or to affect temporary excess of cash while optimizing revenues (reverse repurchase agreements).

When used to generate additional income (indicated below with "Add Income"), securities financing transactions such as securities lending operations contribute to generate additional income and/or to offset costs.

By way of illustration in reference to the table below, the use of techniques and instruments on securities financing transactions by any sub-fund may be guided by market circumstances or specific opportunities which are less predictable. Estimate percentages are therefore absent in limited cases or, when present, are more likely to fluctuate over time due to following circumstances:

- Strong variations are affecting those sub-funds that enter into securities lending, reverse repurchase and repurchase agreements in the context of opportunities that generate additional income, are likely to be guided by isolated and / or specific needs of counterparties and which frequency may be inconstant.
- The volume of use of those techniques with a view to optimizing revenues (indicated with "Revenues opt.") is likely to be impacted downwards when interest rates are low and upwards when getting higher:
- When considered for cash management purpose in case of important movements of subscription and redemption, the use of reverse repurchase and repurchase agreements are fluctuating depending on the occurrence of the latter and estimated percentages are therefore not adequately reflecting a constantly varying volume of use.

Also and subject to the above in case of combined use, a sub-fund that indicates a continuous use of a given technique or instrument, is generally considering them as part of a permanent program and/or as a component of the deployed management process and will have estimates less likely to fluctuate (although at times the sub-funds may not have any outstanding trades in its books)

| SUB-FUNDS | | Repo | Reverse repo | Sec Lending | TRS |
|-----------------------|----------------|------------------|--------------|-------------|-----|
| | | EQUITY SUB- | FUNDS | | |
| | | Global/ Regional | / Country | | |
| | Estimates | - | - | - | - |
| CLIMATE TRANSITION | Max | - | - | - | - |
| GLOBAL EQUITY | Frequency | - | - | - | - |
| | Purpose of use | - | | - | - |
| | Estimates | - | - | 20% | - |
| | Max | - | - | 50% | - |
| EUROLAND EQUITY | Frequency | - | - | Temporary | - |
| | Purpose of use | - | | Add. income | - |
| | Estimates | - | - | 20% | - |
| EUROLAND EQUITY SMALL | Max | - | - | 50% | - |
| CAP | Frequency | - | - | Temporary | - |
| | Purpose of use | - | | Add. income | - |
| | Estimates | - | - | 20% | - |
| EUROPEAN EQUITY | Max | - | - | 50% | - |
| EUROPEAN EQUITY | Frequency | - | - | Temporary | - |
| | Purpose of use | - | | Add. Income | - |
| EUROPEAN EQUITY ESG | Estimates | - | - | 5% | - |
| IMPROVERS | Max | - | - | 20% | - |

| SUB-FUNDS | | Repo | Reverse repo | Sec Lending | TRS |
|----------------------------------|----------------|------|--------------|-------------|-----|
| | F | | | Townson | |
| | Frequency | - | - | Temporary | - |
| | Purpose of use | - | | Add. income | - |
| | Estimates | - | - | 25% | - |
| EUROPEAN EQUITY GREEN TECHNOLOGY | Max | - | - | 90% | - |
| TECHNOLOGY | Frequency | - | - | Temporary | - |
| | Purpose of use | - | T . | Add. income | - |
| | Estimates | - | - | 20% | - |
| EUROPEAN EQUITY VALUE | Max | - | - | 50% | - |
| | Frequency | - | - | Temporary | - |
| | Purpose of use | - | I | Add. income | - |
| | Estimates | - | - | 5% | - |
| EUROPEAN EQUITY INCOME ESG | Max | - | - | 20% | - |
| INCOIVIE ESG | Frequency | - | - | Temporary | - |
| | Purpose of use | - | T | Add. income | - |
| | Estimates | - | - | 5% | - |
| EUROPEAN EQUITY SMALL | Max | - | - | 20% | - |
| CAP | Frequency | - | - | Temporary | - |
| | Purpose of use | - | | Add. income | - |
| | Estimates | - | - | 5% | - |
| EQUITY JAPAN TARGET | Max | - | - | 20% | - |
| | Frequency | - | - | Temporary | - |
| | Purpose of use | - | | Add. income | - |
| | Estimates | - | - | 20% | - |
| GLOBAL ECOLOGY ESG | Max | - | - | 50% | - |
| GEODINE ECOLOGY ESO | Frequency | - | - | Temporary | - |
| | Purpose of use | - | | Add. income | - |
| | Estimates | - | - | 20% | - |
| GLOBAL EQUITY ESG | Max | - | - | 50% | - |
| IMPROVERS | Frequency | - | - | Temporary | - |
| | Purpose of use | - | | Add. income | - |
| | Estimates | - | - | - | |
| NET ZERO AMBITION | Max | - | - | - | - |
| GLOBAL EQUITY | Frequency | - | - | - | - |
| | Purpose of use | - | | - | |
| | Estimates | - | - | 5% | - |
| GLOBAL EQUITY INCOME | Max | - | - | 20% | - |
| ESG | Frequency | - | - | Temporary | - |
| | Purpose of use | - | | Add. income | - |
| | Estimates | - | - | - | - |
| MONTPENSIER GREAT | Max | - | - | - | - |
| EUROPEAN MODELS SRI | Frequency | - | - | - | - |
| | Purpose of use | - | | - | - |
| | Estimates | - | - | - | - |

| SUB-FUNDS | | Repo | Reverse repo | Sec Lending | TRS |
|------------------------------|----------------|-----------------|---------------|-------------|-----|
| | Max | | - | | - |
| MONTPENSIER M CLIMATE | Frequency | - | _ | _ | - |
| SOLUTIONS | Purpose of use | _ | | - | - |
| | Estimates | | _ | 5% | - |
| | Max | - | - | 20% | - |
| GLOBAL EQUITY | | | | | |
| | Frequency | - | - | Temporary | - |
| | Purpose of use | - | <u> </u> | Add. income | |
| | Estimates | - | - | - | - |
| US EQUITY DIVIDEND GROWTH | Max | - | - | - | - |
| GROWIN | Frequency | - | - | - | - |
| | Purpose of use | - | I | - | - |
| | Estimates | - | - | 5% | - |
| US EQUITY ESG IMPROVERS | Max | - | - | 20% | - |
| | Frequency | - | - | Temporary | - |
| | Purpose of use | - | | Add. income | - |
| | Estimates | - | - | - | - |
| US EQUITY FUNDAMENTAL | Max | - | - | - | - |
| GROWTH | Frequency | - | - | - | - |
| | Purpose of use | - | | - | - |
| | Estimates | - | - | - | - |
| LIC FOLUTY DECEADOL | Max | - | - | - | - |
| US EQUITY RESEARCH | Frequency | - | - | - | - |
| | Purpose of use | - | | - | - |
| | Estimates | - | - | - | - |
| US EQUITY RESEARCH | Max | - | - | - | - |
| VALUE | Frequency | - | - | - | - |
| | Purpose of use | - | l | - | - |
| | Estimates | - | - | - | - |
| POLEN CAPITAL GLOBAL | Max | - | - | - | - |
| GROWTH | Frequency | - | - | - | - |
| | Purpose of use | - | l | - | - |
| | Estimates | - | - | 20% | - |
| NET ZERO AMBITION TOP | Max | - | - | 50% | - |
| EUROPEAN PLAYERS | Frequency | - | - | Temporary | - |
| | Purpose of use | | | Add. income | - |
| | Estimates | - | _ | | - |
| | Max | - | - | - | - |
| US PIONEER FUND | | | - | - | |
| | Frequency | - | - | | - |
| | Purpose of use | | - Name - Inch | - | - |
| | E-21 : | Asia / Emerging | Ī | | |
| ABC-CA CHINA NEW | Estimates | - | - | 5% | - |
| ENERGY | Max | - | - | 20% | - |
| | Frequency | - | - | Temporary | - |

| SUB-FUNDS | | Repo | Reverse repo | Sec Lending | TRS |
|------------------------|----------------|------|--------------|-------------|-----------|
| | | | | | |
| | Purpose of use | - | | Add. Income | - |
| | Estimates | - | - | 5% | 5% |
| | Max | - | - | 20% | 25% |
| ASIA EQUITY FOCUS | Frequency | - | - | Temporary | Temporary |
| | Purpose of use | - | | Add. income | EPM |
| | Estimates | - | - | 5% | 5% |
| CHINA A SHARES | Max | - | - | 20% | 25% |
| CHINA A SHAKES | Frequency | - | - | Temporary | Temporary |
| | Purpose of use | - | | Add. income | EPM |
| | Estimates | - | - | 5% | - |
| CHINA EQUITY | Max | - | - | 20% | - |
| CHINA EQUITI | Frequency | - | - | Temporary | - |
| | Purpose of use | - | | Add. income | - |
| | Estimates | - | - | 5% | - |
| EMERGING EUROPE | Max | - | - | 20% | - |
| MIDDLE EAST AND AFRICA | Frequency | - | - | Temporary | - |
| | Purpose of use | - | | Add. Income | - |
| | Estimates | - | - | 10% | 5% |
| EMERGING MARKETS | Max | - | - | 25% | 25% |
| EQUITY ESG IMPROVERS | Frequency | - | - | Temporary | Temporary |
| | Purpose of use | - | | Add. Income | EPM |
| | Estimates | - | - | 10% | - |
| EMERGING MARKETS | Max | - | - | 25% | - |
| EQUITY FOCUS | Frequency | - | - | Temporary | - |
| | Purpose of use | - | | Add. Income | - |
| | Estimates | | | 10% | - |
| EMERGING MARKETS | Max | | | 25% | - |
| EQUITY FOCUS EX CHINA | Frequency | | | Temporary | - |
| | Purpose of use | - | | Add. Income | - |
| | Estimates | - | - | 5% | - |
| EMERGING WORLD EQUITY | Max | - | - | 20% | - |
| EWERGING WORLD EQUITY | Frequency | - | - | Temporary | - |
| | Purpose of use | - | | Add. Income | - |
| | Estimates | - | - | 5% | - |
| LATINI AMERICA FOLUTV | Max | - | - | 20% | - |
| LATIN AMERICA EQUITY | Frequency | - | - | Temporary | - |
| | Purpose of use | - | | Add. Income | - |
| | Estimates | - | - | 5% | - |
| EQUITY MENA | Max | - | - | 20% | - |
| LQUITT IVIENA | Frequency | - | - | Temporary | - |
| | Purpose of use | - | | Add. Income | - |
| JAPAN EQUITY | Estimates | - | - | 5% | - |
| ENGAGEMENT | Max | - | - | 20% | - |

| SUB-FUNDS | | Repo | Reverse repo | Sec Lending | TRS |
|---------------------------------------|--------------------------|----------|--------------|------------------------|-----------|
| | Frequency | - | - | Temporary | - |
| | Purpose of use | - | | Add. Income | - |
| | Estimates | - | - | 5% | - |
| JAPAN EQUITY VALUE | Max | - | - | 20% | - |
| JAFAN EQUITI VALUE | Frequency | - | - | Temporary | - |
| | Purpose of use | - | | Add. Income | - |
| | Estimates | - | - | 10% | - |
| NET ZERO AMBITION EMERGING MARKETS | Max | - | - | 25% | - |
| EQUITY | Frequency | - | - | Temporary | - |
| | Purpose of use | - | | Add. Income | - |
| | Estimates | - | - | 5% | 5% |
| | Max | - | - | 10% | 25% |
| NEW SILK ROAD | Frequency | - | - | Temporary | Temporary |
| | Purpose of use | - | l . | Add. Income | EPM |
| | Estimates | - | - | 5% | - |
| | Max | - | - | 20% | - |
| RUSSIAN EQUITY | Frequency | - | - | Temporary | - |
| | Purpose of use | - | l | Add. Income | - |
| | Estimates | - | - | - | - |
| | Max | - | - | - | - |
| SBI FM INDIA EQUITY | Frequency | - | - | - | - |
| | Purpose of use | - | | - | - |
| | <u> </u> | Smart Be | eta | | |
| | Estimates | - | - | 20% | - |
| FUDOLAND FOLUTV | Max | - | - | 50% | - |
| EUROLAND EQUITY DYNAMIC MULTI FACTORS | Frequency | - | - | Temporary | - |
| | Purpose of use | - | | Add. Income | - |
| | Estimates | - | _ | 20% | - |
| FURNIAND FOURTY DISK | Max | - | - | 50% | - |
| EUROLAND EQUITY RISK PARITY | Frequency | - | - | Temporary | - |
| | Purpose of use | | | Add. Income | - |
| | Estimates | - | - | 20% | - |
| | Max | - | - | 50% | - |
| EUROPEAN EQUITY CONSERVATIVE | Frequency | - | - | Temporary | - |
| | Purpose of use | _ | | Add. Income | - |
| | Estimates | - | - | 20% | - |
| | Max | - | - | 50% | - |
| EUROPEAN EQUITY DYNAMIC MULTI FACTORS | | - | - | | - |
| | Frequency Purpose of use | - | | Temporary Add. Income | - |
| | | - | _ | | - |
| | Estimates | | | 20% | |
| EUROPEAN EQUITY RISK PARITY | Max | - | - | 50% | - |
| | Frequency | - | - | Temporary | - |
| | Purpose of use | - | | Add. Income | - |

| SUB-FUNDS | | Repo | Reverse repo | Sec Lending | TRS | | |
|---|----------------|---------------------|----------------------|-------------|-----------|--|--|
| | | | | | | | |
| | Estimates | - | - | 20% | - | | |
| GLOBAL EQUITY | Max | - | - | 50% | - | | |
| CONSERVATIVE | Frequency | - | - | Temporary | - | | |
| | Purpose of use | - | | Add. Income | - | | |
| | Estimates | - | - | 20% | - | | |
| GLOBAL EQUITY DYNAMIC | Max | - | - | 50% | - | | |
| MULTI FACTORS | Frequency | - | - | Temporary | - | | |
| | Purpose of use | - | | Add. Income | - | | |
| | | BOND SUB-F | UNDS | | | | |
| Convertible Bonds | | | | | | | |
| | Estimates | - | - | 10% | - | | |
| EUROPEAN CONVERTIBLE BOND | Max | - | - | 20% | - | | |
| | Frequency | - | - | Temporary | - | | |
| | Purpose of use | - | | Add. Income | - | | |
| | Estimates | - | - | - | - | | |
| MONTPENSIER GLOBAL CONVERTIBLE BOND | Max | - | - | - | - | | |
| | Frequency | - | - | - | - | | |
| | Purpose of use | - | | - | - | | |
| | | Euro Bor | nds | | | | |
| | Estimates | 5% | 5% | 10% | - | | |
| EURO AGGREGATE BOND | Max | 20% | 20% | 20% | - | | |
| | Frequency | Temporary | Temporary | Temporary | - | | |
| | Purpose of use | Cash Manag., Revenu | es opt., Add. income | Add. Income | - | | |
| | Estimates | 5% | 5% | 10% | - | | |
| EURO CORPORATE ESG | Max | 20% | 20% | 20% | - | | |
| BOND | Frequency | Temporary | Temporary | Temporary | - | | |
| | Purpose of use | Cash Manag., Revenu | es opt., Add. income | Add. Income | - | | |
| | Estimates | 5% | 0% | 10% | - | | |
| EURO CORPORATE SHORT TERM IMPACT GREEN | Max | 20% | 20% | 20% | - | | |
| BOND | Frequency | Temporary | Temporary | Temporary | - | | |
| | Purpose of use | Cash Manag., Revenu | | Add. Income | - | | |
| | Estimates | 20% | 5% | 10% | - | | |
| EURO GOVERNMENT BOND | Max | 60% | 20% | 20% | - | | |
| | Frequency | Continuous | Temporary | Temporary | - | | |
| | Purpose of use | Cash Manag., Revenu | | Add. Income | - | | |
| | Estimates | 60% | 0% | 10% | - | | |
| EURO INFLATION BOND | Max | 100% | 20% | 20% | - | | |
| | Frequency | Continuous | Temporary | Temporary | - | | |
| | Purpose of use | Cash Manag., Revenu | | Add. Income | - | | |
| | Estimates | 5% | 5% | 10% | 5% | | |
| STRATEGIC BOND | Max | 20% | 20% | 20% | 25% | | |
| | Frequency | Temporary | Temporary | Temporary | Temporary | | |
| | Purpose of use | Cash Manag., Revenu | es opt., Add. income | Add. Income | EPM | | |

| SUB-FUNDS | | Repo | Reverse repo | Sec Lending | TRS |
|-----------------------|--------------------------|--------------------------|----------------------|-------------|------------|
| | | Subordinated / Hig | h Yield Bonds | | |
| | Estimates | 0% | 5% | 5% | 12% |
| EURO HIGH YIELD BOND | Max | 20% | 20% | 20% | 20% |
| LONG THEIR BOND | Frequency | Temporary | Temporary | Temporary | Continuous |
| | Purpose of use | Cash Manag., Revenu | es opt., Add. income | Add. Income | EPM |
| | Estimates | 5% | 5% | 5% | 5% |
| EURO HIGH YIELD SHORT | Max | 20% | 20% | 20% | 20% |
| TERM BOND | Frequency | Temporary | Temporary | Temporary | Temporary |
| | Purpose of use | Cash Manag., Revenu | es opt., Add. income | Add. Income | EPM |
| | Estimates | 5% | 5% | 5% | - |
| EUROPEAN SUBORDINATED | Max | 20% | 20% | 20% | - |
| BOND ESG | Frequency | Temporary | Temporary | Temporary | - |
| | Purpose of use | Cash Manag., | Add. Income | Add. Income | - |
| | Estimates | 15% | 5% | - | - |
| GLOBAL SHORT TERM | Max | 60% | 20% | - | - |
| BOND | Frequency | Continuous | Temporary | - | - |
| | Purpose of use | Cash Manag., | Add. Income | | - |
| | Estimates | 5% | 5% | 5% | 5% |
| GLOBAL SUBORDINATED | Max | 20% | 20% | 20% | 20% |
| BOND | Frequency | Temporary | Temporary | Temporary | Temporary |
| | Purpose of use | Cash Manag., Add. Income | | Add. Income | EPM |
| | Estimates | - | - | - | 0% |
| PIONEER GLOBAL HIGH | Max | - | - | - | 20% |
| YIELD BOND | Frequency | - | - | - | Temporary |
| | Purpose of use | - | ' | - | EPM |
| | Estimates | - | - | - | 0% |
| GLOBAL HIGH YIELD ESG | Max | - | - | - | 20% |
| IMPROVERS BOND | Frequency | - | - | - | Temporary |
| | Purpose of use | - | | - | EPM |
| | Estimates | - | - | - | 0% |
| | Max | - | - | - | 20% |
| US HIGH YIELD BOND | Frequency | - | - | - | Temporary |
| | Purpose of use | - | | - | EPM |
| | розова | Global Bo | inds | | |
| | Estimates | 15% | 5% | 5% | <u>-</u> |
| | Max | 60% | 20% | 20% | |
| GLOBAL AGGREGATE BOND | | Continuous | | Continuous | <u> </u> |
| | Frequency Purpose of use | Cash Manag., Revenu | Temporary | Add. Income | |
| | | - | | | - |
| | Estimates | 30% | 5% | 5% | - |
| GLOBAL BOND | Max | 60% | 20% | 20% | - |
| | Frequency | Continuous | Temporary | Temporary | - |
| | Purpose of use | Cash Manag., Revenu | I | Add. Income | - |
| GLOBAL CORPORATE BOND | Estimates | 5% | 5% | 5% | 5% |

| SUB-FUNDS | | Repo | Reverse repo | Sec Lending | TRS |
|------------------------|----------------|---------------------|----------------------|------------------|-----------|
| | Max | 20% | 20% | 20% | 20% |
| | Frequency | Temporary | Temporary | Temporary | Temporary |
| | Purpose of use | Cash Manag., Revenu | es opt., Add. income | Add. Income | EPM |
| | Estimates | 40% | 10% | 5% | 5% |
| GLOBAL CORPORATE ESG | Max | 90% | 50% | 20% | 20% |
| IMPROVERS BOND | Frequency | Continuous | Temporary | Temporary | Temporary |
| | Purpose of use | Cash Manag., Revenu | es opt., Add. income | Add. Income | EPM |
| | Estimates | 10% | 10% | 5% | - |
| NET ZERO AMBITION | Max | 50% | 50% | 20% | - |
| GLOBAL CORPORATE BOND | Frequency | Temporary | Temporary | Temporary | - |
| | Purpose of use | Cash Manag., Ad | d. Income, EPM | Add. Income, EPM | - |
| | Estimates | 0% | 0% | - | - |
| | Max | 20% | 20% | - | - |
| GLOBAL HIGH YIELD BOND | Frequency | Temporary | Temporary | - | - |
| | Purpose of use | Cash Manag., Revenu | es opt., Add. income | - | - |
| | Estimates | 60% | 0% | 15% | - |
| GLOBAL INFLATION SHORT | Max | 100% | 20% | 50% | - |
| DURATION BOND | Frequency | Continuous | Temporary | Temporary | - |
| | Purpose of use | Cash Manag., Revenu | es opt., Add. income | Add. Income | - |
| | Estimates | - | - | 25% | - |
| GLOBAL TOTAL RETURN | Max | - | - | 90% | - |
| BOND | Frequency | - | - | Temporary | - |
| | Purpose of use | - | | Add. Income | - |
| | Estimates | - | - | - | - |
| | Max | - | - | - | - |
| IMPACT GREEN BONDS | Frequency | - | - | - | - |
| | Purpose of use | - | | - | - |
| | Estimates | 5% | 5% | 5% | 10% |
| | Max | 20% | 20% | 20% | 25% |
| OPTIMAL YIELD | Frequency | Temporary | Temporary | Temporary | Temporary |
| | Purpose of use | Cash Manag., Revenu | es opt., Add. income | Add. Income | EPM |
| | Estimates | 5% | 0% | 5% | 10% |
| OPTIMAL YIELD SHORT | Max | 20% | 20% | 20% | 25% |
| TERM | Frequency | Temporary | Temporary | Temporary | Temporary |
| | Purpose of use | Cash Manag., Revenu | es opt., Add. income | Add. Income | EPM |
| | Estimates | - | - | - | 5% |
| | Max | - | - | - | 10% |
| STRATEGIC INCOME | Frequency | - | - | - | Temporary |
| | Purpose of use | | 1 | - | EPM |
| | | US Bon | ds | | |
| | Estimates | 5% | 5% | - | 5% |
| NET ZERO AMBITION US | Max | 10% | 10% | - | 10% |
| CORPORATE BOND | Frequency | Temporary | Temporary | | Temporary |

| SUB-FUNDS | | Repo | Reverse repo | Sec Lending | TRS |
|---|----------------|------------------|--------------|----------------|-------------|
| | Purpose of use | - | | - | - |
| | Estimates | - | - | - | - |
| LIC DOND | Max | - | - | - | - |
| CHINA RMB AGGREGATE BOND EMERGING MARKETS | Frequency | - | - | - | 1 |
| | Purpose of use | - | | | |
| | Estimates | - | - | - | - |
| LIS CORDODATE BOND | Max | - | - | - | - |
| 03 CORPORATE BOIND | Frequency | - | - | - | - |
| | Purpose of use | - | | - | - |
| US SUODT TERM ROMP | Estimates | - | - | - | - |
| OS SHORT TERM BOND | Max | - | - | - | - |
| | Frequency | - | - | - | - |
| | Purpose of use | - | | - | - |
| | | Emerging Mark | ets Bonds | | |
| | Estimates | 10% | - | - | 2% |
| | Max | 20% | - | - | 5% |
| ASIA INCOME ESG BOND | Frequency | Temporary | - | - | Temporary |
| | Purpose of use | Add. Income | - | - | Add. Income |
| | Estimates | 5% | 5% | 5% | 5% |
| CHINA RMB AGGREGATE | Max | 20% | 20% | 20% | 10% |
| BOND | Frequency | Continuous | Continuous | Continuous | Temporary |
| | Purpose of use | Cash Manag., Add | | l. Income, EPM | |
| | Estimates | 5% | 5% | 5% | 5% |
| EMERGING MARKETS | Max | 20% | 20% | 20% | 20% |
| BLENDED BOND | Frequency | Temporary | Temporary | Temporary | Temporary |
| | Purpose of use | Cash Manag., | Add. Income | Add. Income | EPM |
| | Estimates | 5% | 5% | 5% | 5% |
| | Max | 20% | 20% | 20% | 25% |
| EMERGING MARKETS BOND | Frequency | Temporary | Temporary | Temporary | Temporary |
| | Purpose of use | Cash Manag., | Add. Income | Add. Income | EPM |
| | Estimates | 5% | 5% | 5% | 5% |
| EMERGING MARKETS | Max | 20% | 20% | 20% | 25% |
| CORPORATE BOND | Frequency | Temporary | Temporary | Temporary | Temporary |
| | Purpose of use | Cash Manag., | Add. Income | Add. Income | EPM |
| | Estimates | 5% | 5% | - | 10% |
| EMERGING MARKETS | Max | 20% | 20% | - | 25% |
| CORPORATE HIGH YIELD BOND | Frequency | Temporary | Temporary | - | Temporary |
| | Purpose of use | Cash Manag., | Add. Income | - | EPM |
| | Estimates | 5% | 5% | - | 5% |
| EMERGING MARKETS | Max | 20% | 20% | - | 25% |
| GREEN BOND | Frequency | Temporary | Temporary | - | Temporary |
| | Purpose of use | Cash Manag., | Add. Income | - | EPM |
| | Estimates | 5% | 5% | 5% | 5% |

| SUB-FUNDS | | Repo | Reverse repo | Sec Lending | TRS |
|-------------------------------------|----------------|----------------|--------------|-------------|------------|
| ENACEDCINIC NANDVETC HADD | Max | 20% | 20% | 20% | 25% |
| EMERGING MARKETS HARD CURRENCY BOND | Frequency | Temporary | Temporary | Temporary | Temporary |
| | Purpose of use | Cash Manag., | Add. Income | Add. Income | EPM |
| | Estimates | 5% | 5% | 20% 25% | 5% |
| EMERGING MARKETS | Max | 20% | 20% | 20% | 25% |
| OCAL CURRENCY BOND | Frequency | Temporary | Temporary | Temporary | Temporary |
| | Purpose of use | Cash Manag., | Add. Income | Add. Income | EPM |
| | Estimates | 5% | 5% | 5% | 5% |
| EMERGING MARKETS | Max | 20% | 20% | 20% | 25% |
| SHORT TERM BOND | Frequency | Temporary | Temporary | Temporary | Temporary |
| | Purpose of use | Cash Manag., | Add. income | Add. Income | EPM |
| | | MULTI ASSET SI | JB-FUNDS | | |
| | Estimated | 2% | - | - | 5% |
| ASIA MULTI-ASSET TARGET | Max | 5% | - | - | 10% |
| INCOME | Frequency | Temporary | - | - | Continuous |
| | Purpose of use | Add. Income | - | - | EPM |
| | Estimates | - | - | - | 3% |
| EURO MULTI-ASSET TARGET | Max | - | - | - | 10% |
| INCOME | Frequency | - | - | - | Temporary |
| | Purpose of use | - | | - | EPM |
| | Estimates | 0% | 0% | 15% | - |
| | Max | 20% | 20% | 50% | - |
| GLOBAL MULTI-ASSET | Frequency | Temporary | Temporary | Temporary | - |
| GLOBAL MULTI-ASSET | Purpose of use | Cash Manag., | Add. Income | 1 | - |
| | Estimates | 0% | 0% | 15% | - |
| GLOBAL MULTI-ASSET | Max | 20% | 20% | 50% | - |
| CONSERVATIVE | Frequency | Temporary | Temporary | Temporary | - |
| | Purpose of use | Cash Manag., | | | - |
| | Estimates | - | - | - | 3% |
| GLOBAL MULTI-ASSET | Max | - | - | - | 10% |
| TARGET INCOME | Frequency | - | - | - | Temporary |
| | Purpose of use | - | | - | |
| | Estimates | - | - | 15% | - |
| NET ZEDO AMBITIONI | Max | - | - | | - |
| NET ZERO AMBITION MULTI-ASSET | Frequency | - | - | | |
| | Purpose of use | - | I | | |
| | Estimates | 5% | 0% | | |
| | Max | 20% | 20% | | |
| MULTI-ASSET REAL RETURN | Frequency | Temporary | Temporary | | |
| | Purpose of use | Cash Manag., | | | |
| | Estimates | - | - | | |
| MULTI-ASSET SUSTAINABLE | Max | - | - | | |
| FUTURE | | | - | | - |
| | Frequency | - | _ | - | - |

| SUB-FUNDS | | Repo | Reverse repo | Sec Lending | TRS |
|--------------------------------|----------------|---|----------------------|-------------|-----------|
| | | | | | |
| | Purpose of use | - | | - | - |
| | Estimates | - | - | - | 10% |
| PIONEER FLEXIBLE OPPORTUNITIES | Max | - | - | - | 20% |
| OPPORTUNITIES | Frequency | - | - | - | Temporary |
| | Purpose of use | - | | - | EPM |
| | Estimates | - | - | - | 0% |
| NCOME OPPORTUNITIES | Max | - | - | - | 10% |
| INCOME OFFORTONITIES | Frequency | - | - | - | Temporary |
| | Purpose of use | - | | - | EPM |
| | Estimates | - | - | - | 3% |
| REAL ASSETS TARGET | Max | - | - | - | 10% |
| INCOME | Frequency | - | - | - | Temporary |
| | Purpose of use | - | | - | EPM |
| | Estimates | - | - | 25% | - |
| TARCET COURCE | Max | - | - | 90% | - |
| TARGET COUPON | Frequency | - | - | Temporary | - |
| | Purpose of use | - | | Add. Income | - |
| | | ABSOLUTE RETURN | N SUB-FUNDS | | |
| | Estimates | 10% | 10% | - | - |
| | Max | 50% | 50% | - | - |
| ABSOLUTE RETURN CREDIT | Frequency | Continuous | Continuous | - | - |
| | Purpose of use | Cash Manag., Revenues opt., Add. income | | - | - |
| | Estimates | 10% | 10% | 15% | 10% |
| ABSOLUTE RETURN MULTI- | Max | 50% | 50% | 50% | 20% |
| STRATEGY | Frequency | Continuous | Continuous | Temporary | Continous |
| | Purpose of use | Cash Manag., Revenu | es opt., Add. income | Add. Income | EPM |
| | Estimates | 10% | 10% | 5% | 0% |
| QUANTITATIVE GLOBAL | Max | 50% | 50% | 20% | 20% |
| ABSOLUTE RETURN BOND | Frequency | Continuous | Continuous | Temporary | Temporary |
| | Purpose of use | Cash Manag., Revenu | es opt., Add. income | Add. Income | EPM |
| | Estimates | 10% | 10% | 5% | 0% |
| ABSOLUTE RETURN GLOBAL | Max | 50% | 50% | 20% | 20% |
| OPPORTUNITIES BOND | Frequency | Continuous | Continuous | Temporary | Temporary |
| | Purpose of use | Cash Manag., Revenu | es opt., Add. income | Add. Income | EPM |
| | Estimates | 25% | 5% | - | - |
| GLOBAL MACRO BONDS & | Max | 60% | 20% | - | - |
| CURRENCIES | Frequency | Continuous | Temporary | - | - |
| | Purpose of use | Cash Manag., Revenu | es opt., Add. income | - | - |
| | Estimates | 5% | 5% | - | - |
| GLOBAL MACRO BONDS & | Max | 20% | 20% | - | - |
| CURRENCIES LOW VOL | Frequency | Temporary | Temporary | - | - |
| | Purpose of use | Cash Manag., Revenu | es opt., Add. income | - | - |
| ABSOLUTE RETURN FOREX | Estimates | 0% | 20% | - | - |

| SUB-FUNDS | | Repo | Reverse repo | Sec Lending | TRS |
|-----------------------|----------------|----------------------|----------------------|-------------|-----------|
| | | | | | |
| | Max | 20% | 50% | - | - |
| | Frequency | Temporary | Continuous | - | - |
| | Purpose of use | Cash Manag., Revenue | es opt., Add. income | - | - |
| | Estimates | 10% | 10% | 15% | 10% |
| MULTI-STRATEGY GROWTH | Max | 50% | 50% | 50% | 40% |
| MULTI-STRATEGY GROWTH | Frequency | Continuous | Continuous | Temporary | Continous |
| | Purpose of use | Cash Manag., Revenue | es opt., Add. income | Add. Income | EPM |
| | Estimates | 0% | 30% | - | - |
| VOLATUITY SUBO | Max | 10% | 70% | - | - |
| VOLATILITY EURO | Frequency | Temporary | Continuous | - | - |
| | Purpose of use | Cash Manag., Revenue | es opt., Add. income | - | - |
| | Estimates | 0% | 30% | - | - |
| VOLATILITY MORLE | Max | 10% | 70% | - | - |
| VOLATILITY WORLD | Frequency | Temporary Continuous | | - | - |
| | Purpose of use | Cash Manag., Revenue | es opt., Add. income | - | - |
| | | PROTECTED SU | B-FUNDS | | |
| | Estimates | - | - | - | - |
| PROTECT 90 | Max | - | - | - | - |
| PROTECT 90 | Frequency | - | - | - | - |
| | Purpose of use | - | | - | - |
| | | CASH SUB-F | UNDS | | |
| | Estimates | 5% | 5% | - | - |
| CACHELID | Max | 10% | 70% | - | - |
| CASH EUR | Frequency | Temporary | Continuous | - | - |
| | Purpose of use | Cash M | anag. | - | - |
| | Estimates | 5% | 15% | - | - |
| CACILLICD | Max | 10% | 70% | - | - |
| CASH USD | Frequency | Temporary | Continuous | - | - |
| | Purpose of use | Cash M | anag. | - | - |

INVESTING IN THE SUB-FUNDS

SHARE CLASSES

Within each sub-fund, the SICAV can create and issue share classes with various characteristics and investor eligibility requirements. Each share class is identified first by one of the base share class labels (described in the table below) and then by any applicable suffixes (described following the table). For instance, "AE-MD" would designate Class A shares that are denominated in Euro and pay monthly dividends.

BASE SHARE CLASS DESIGNATIONS

Note that even when advance approval from the board is not necessary to own a certain class of shares, such approval is always required to serve as a distributor of any given share class. For entry charges, you might be eligible to pay less than the maximum amounts shown. Consult a financial advisor. All fees shown are direct fees. Any indirect fees that are attributable to target funds for a sub-fund authorized to invest more than 10% in UCITS/UCIs, are noted in that sub-fund's description. Performance fees apply to most of the sub-funds and share classes. For a complete list of sub-funds and share classes currently available, go to www.amundi.lu/Amundi-Funds.

Unless specified in the prospectus for each sub-fund the following terms shall apply to the Share classes referred to below

| | | | | Maximum Fees | | | | | |
|----------------|--|--|----------------------------------|------------------------------------|------------|----------------------------|------------|----------------|--|
| | | | | Share Transactions Annual | | | | | |
| Class Label | Available to | Management Company approval needed? | Minimum initial investment | Purchase One off sale charge | Redemption | Annual distribution fee | Management | Administration | |
| | | | | | | | | | |
| Α, | All investors | No | None | 5% | None | 1.00% | 3.00% | 0.50% | |
| E | All investors in Italy | No | EUR 25,000 | 4% | None | None | 2.00% | 0.50% | |
| G | All investors in Italy | No | None | 3% | None | 1.00% | 2.00% | 0.50% | |
| B, C, T, U | All investors | No | None | Deferred sales charges | None | 1.00%* | 2.50% | 0.50% | |
| F, | All investors in Italy | No | None | none | None | None | 4.00% | 0.50% | |
| R | Reserved for intermediaries or providers of individual portfolio management services that are prohibited, by law or contract from retaining inducements | No | None | None | None | None | 2.00% | 0.50% | |
| Р | Reserved for distributors or sales agents, providing investors with feebased investment advice and the Management Company (or its agents) with feebased services provided on a dedicated platform. | Yes | EUR 30 million | None | None | None | 2.00% | 0.50% | |
| Н | funds established in Italy by Amundi Group companies and Italian pension funds established or managed by Amundi group companies. | No | EUR 1 million | None | None | None | 1.00% | 0.40% | |
| I | Institutional investors | No | EUR 5 million | None | None | None | 1.50% | 0.40% | |
| J | Institutional investors | No | EUR 25 million | None | None | None | 1.00% | 0.40% | |
| М | For distribution in Italy to mandates and institutional investors | No | EUR 100,000 | None | None | None | 1.00% | 0.40% | |
| 0 | Reserved for feeder funds managed or distributed Amundi group companies. | No | None | none | None | None | 1.00% | 0.40% | |

| OR | Reserved for feeder funds established in France and managed or distributed by Amundi group companies | No | None | None | None | None | 1.00% | 0.40% |
|----|--|-----|-------------------|------|------|------|-------|-------|
| SE | Institutional investors | Yes | EUR 10 million | None | None | None | 1.00% | 0.40% |
| Х | Institutional investors | No | EUR 25 million | None | None | None | 1.00% | 0.40% |
| Z | Reserved for funds (other than feeder funds and funds domiciled in Italy) managed by an Amundi Group company | No | None | None | None | None | 1.00% | 0.40% |

^{*} Applies until automatic switching (see "Automatic switching" under section "Purchasing, Switching, Redeeming and Transferring Shares").

For the purpose of minimum initial investment, (except in the case of Classes E/E2) we aggregate the investments of a given investor (or group of entities fully owned by the same parent company) across the entire SICAV (all share classes and all sub-funds). Minimums apply in euro or equivalent amount in any other currency.

Purchases of any Class I or I2 Shares by Italian domiciled investors (including entities having an Italian parent company) are subject to receipt of confirmation to the satisfaction of the Management Company or its agents that the Units purchased will not be the underlying investment for any product ultimately marketed to retail investors in Italy.

Switches are subject to a max 1% fee. Classes H, M and M2 are not subject to switch fees.

Class SE and SE2 Shares are subject to fees agreed between the Management Company and the relevant investors, which will not be greater than the management and/or performance fees specified for Class I and I2 Shares respectively of the relevant Sub-Fund.

I, I2, J, J2, X, P, P2, H, SE Units available for investors making initial minimum investments, either directly or through a nominee, In some cases, additional requirements apply. The Management Company may waive the minimum investment requirement of any of these Unit Classes.

Class J: J3 are reserved for UK providers of independent advisory services or discretionary investment management, or UK distributors who: (i) provide investors with fee-based investment services and activities and (ii) who do not receive any other fee, rebate or payment from the relevant Sub-Fund or the Management Company in respect of those services and activities.

Further information regarding maximum fees, performance fees and other restrictions relating to the above Share classes may be found at https://www.amundi.lu/retail/Local-Content/Footer/Quick-Links/Regulatory-information/Amundi-Funds

The Share classes available as at June 1, 2019 are shown below and were renamed as indicated in the second column

| | | | | | Maximum Fees | | | | | |
|----------------|---|---|------------------------------|---|-----------------------|------------|-----------------|-----------------|---------------------|-------------------|
| | | | | | Share | e Transact | ions | | Annual | |
| Class Label | Class Label (as from June 1, 2019) | Available to | Board approval needed? | Minimum initial investment ² | Purchase ¹ | Switch | Redemp- tion | Manage- ment | Adminis- tration | Distri- bution |
| | | | | | | | | | | |
| Α | Q-A | All investors | No ³ | None | 4.50% | 3.00%4 | None | 2.00% | 0.50% | None |
| | Q-D | Existing Clients Only | No | None | 3.00% | 3.00% | None | 1.50% | 0.20% | 1.00% |
| F | Q-F | Clients of authorised distributors | No | None | None | 1.00% | None | 2.20% | 0.50% | 1.00% |
| Н | Q-H | Clients of authorised distributors | Yes | None | 1.00% | 1.00% | None | 1.80% | 0.40% | None |
| ı | Q-I | Institutional investors | No ³ | USD 500,000 | 2.50% | 1.00% | None | 1.00% | 0.40% | None |
| J | Q-J | Institutional investors | No | EUR 25 million | None | 1.00% | None | 1.00% | 0.40% | None |
| М | - | Italian GPF and UCITS, UCIs, mandates or pension vehicles | Yes | None | 2.50% | 1.00% | None | 1.00% | 0.50% | None |
| O, OF | Q-O, Q-OF | Institutional investors or feeder funds managed or distributed by an Amundi Group company | Yes | USD 500,000 | 5.00% | 1.00% | None | None | 0.50% | None |
| OR | - | Feeder funds managed or distributed by an Amundi Group company | No | None | 5.00% | 1.00% | None | None | 0.50% | None |
| Р | - | Private banks | Yes | USD 100,000 | 4.50% | 1.00% | None | 1.00% | 0.50% | None |
| R | Q-R | Reserved for intermediaries or providers of individual portfolio management services that are prohibited, by law or contract from retaining inducements | No | None | 4.50% | 1.00% | None | 1.00% | 0.50% | None |
| S | G, Q-S | Clients of authorised distributors | No | None | 3.00% | 1.00% | None | 2.20% | 0.50% | None |
| Х | Q-X | Institutional investors | No | USD 5 million | 5.00% | 1.00% | None | 0.80% | 0.40% | None |
| Z | - | Funds managed by an Amundi Group company | Yes | None | 5.00% | 1.00% | None | 1.00% | 0.50% | None |

Class A, I, O S and X denominated Share classes may be created with specific conditions. Further information regarding minimum investment requirements, maximum fees and other restrictions relating to those Share classes may be found at www.amundi.lu/amundi-funds.

- 1 For purposes of minimum initial investment, we aggregate the investments of a given investor (or group of entities fully owned by the same parent company) across the entire SICAV (all share classes and all sub-funds). Minimums apply in USD or equivalent amount in any other currency.
- 2 For Volatility Euro and Volatility World, may be up to 2.00% higher if the board determines that new investments may adversely affect the interests of existing shareholders.
- 3 In I2 and A2 share classes, Board approval is not required.
- 4 For A4 share classes, switch is only possible between A4 share classes of another Sub-Fund of the UCITS

As notified to existing investors on 5th April 2019, with effect from 1st of June 2019, certain holders of Classes A, F, H, I O, OF, R, S and X will hold such share classes renamed as, respectively, Q-A, Q-F, Q-H, Q-I, Q-O, Q-OF, Q-R, Q-S and Q-X. Such share classes will no longer be actively promoted. Shareholders of the sub-fund Global Macro Bonds & Currencies Low Vol are not impacted by those name changes and may still refer to the above table for all other features of their share classes. All other investors should refer to the table on page 275 for information on share classes held after the 1st of June 2019.

With effect from 1st of June 2019 the above Share Classes will cease to be available for subscription by new investors.

SHARE CLASSES

Where appropriate, one or more suffixes may be added to the base share class to indicate certain characteristics.

Currency suffixes These forms part of the actual share class label and indicates the primary currency in which the shares are denominated. The following are the currency suffixes currently in use. Information regarding further currency classes made available may be found at www.amundi.lu/amundi-funds.

| AUD | CAD | GBP | CZK | SGD | USD |
|-----|-----|-----|------|-----|-----|
| CHF | EUR | JPY | PLN | SEK | NOK |
| DKK | HKD | NZD | RMB* | TRY | |

^{*} When calculating the value of the RMB share classes, the offshore RMB (the "CNH") will be used. The CNH rate may be at a premium or discount to the exchange rate for onshore RMB in mainland China (the "CNY") and there may be significant bid and offer spreads. While CNH and CNY represent the same currency, they are traded in different and separate markets which operate independently. As such, SNH does not necessarily have the same exchange rate and may not move in the same direction as CNY.

- **(C)**, **(D)** These indicate whether shares are accumulation (C) or distribution shares (D). These abbreviations appear in parentheses. See "Dividend Policy" below.
- **M**, **Q**, **S**, **A** For distribution shares, these further qualify the nature and frequency of dividend payments. See "Dividend Policy" below.

DH Indicates that the shares are duration hedged (designed to allow the investment manager to manage interest rate risk).

Hgd Indicates that the shares are currency hedged. Currency hedging seeks to fully eliminate the effect of foreign exchange rate fluctuations between the share class currency and the currency exposure(s) of the relevant sub-fund portfolio. However, in practice it is unlikely that the hedging will eliminate 100% of the difference, because sub-fund cash flows, foreign exchange rates, and market prices are all in constant flux. For more on currency hedging, see "More About Derivatives and Efficient Portfolio Management", page 260.

Number Except in the case of A4 shares, indicates that the shares are limited to particular investors, distributors, countries or any other features.

AVAILABLE CLASSES

Within a Sub-Fund, classes of Shares may be defined from time to time by the SICAV so as to correspond to (i) a specific distribution policy, such as entitling to distributions or not entitling to distributions and/or (ii) a specific sales and redemption charge structure and/or (iii) a specific management or advisory fee structure and/or (iv) different distribution, Shareholder servicing or other fees, and/or (v) the currency or currency Share in which the class may be quoted (the "Pricing Currency") and based on the rate of exchange of the same Valuation Day between such currency or currency Share and the Base Currency of the relevant Sub-Fund and/or (vi) the use of different hedging techniques in order to protect in the Base Currency of the relevant Sub-Fund the assets and returns quoted in the Pricing Currency of the relevant class of Shares against long-term movements of their Pricing Currency and/or (vii) specific jurisdictions where the Shares are sold and/or (viii) specific distributions channels and/or (ix) different types of targeted investors and/or (x) specific protection against certain currency fluctuations and/or (xi) such other features as may be determined by the Management Company from time to time in compliance with applicable law.

Not all share classes and categories are available in all sub-funds, and some share classes (and sub-funds) that are available in certain jurisdictions may not be available in others. For the most current information on available share classes, go to **amundi.com** or request a list free of charge from the registered office (see page 285).

Share Class Policies

ISSUANCE AND OWNERSHIP

Registered shares Currently, we issue shares in registered form only, meaning that the owner's name is recorded in the SICAV's register of shareholders. You can register your shares in the names of multiple owners (up to four) but can use only one registered address. Each owner of a joint account may act upon the account individually, except with

respect to voting rights.

Share certificates Although we do not recommend it, you can request a printed share certificate that documents your registered shares. Certificates are mailed within 14 days of when we approve the opening of your account and process your payment for the shares.

One drawback of share certificates is that once one has been issued, you cannot switch or redeem any of your shares until you have endorsed the certificate and it has been physically received by the transfer agent. This can involve costs and can delay your transaction.

The loss of a certificate, regardless of the cause, creates further costs and delays. In addition, unless you request (and pay for) insurance, your certificates will be mailed to you at your own risk. You also bear the risk if you mail the signed certificates back to us for redemption.

Bearer shares Bearer shares have been discontinued, and in keeping with Luxembourg law, all bearer shares still in existence as of 18 February 2016 have been liquidated and the proceeds deposited with the Luxembourg Caisse de Consignation. Anyone still holding bearer share certificates should contact the Caisse. You will need to present your share certificate(s) as well as adequate identification in order to be able to claim any liquidation proceeds.

Investing through a nominee vs. directly with the SICAV If you invest through an entity that holds your shares under its own name (a nominee account), that entity is legally entitled to exercise certain rights associated with your shares, such as voting rights. If you want to retain all shareholder rights, you may invest directly with the SICAV. Be aware that in some jurisdictions, a nominee account may be the only option available.

DIVIDEND POLICY

Distributing shares These shares will distribute substantially all net investment income received by the relevant sub-fund, and may also distribute capital gains (both realised and unrealised) and capital. When a dividend is declared, the NAV of the relevant class is reduced by the amount of the dividend. The SICAV may, in compliance with the principle of equal treatment of Shareholders, decide that, for some Shares, dividends will be paid out of the gross investment income.

Accumulating Shares accumulate their entire earnings whereas Distributing Shares may pay dividends.

For Distributing Shares, dividends (if any) will be declared at least annually. Dividends may also be declared at other times or on other schedules as may be determined by the SICAV, including at monthly (M), quarterly (Q) semi annual (S) or annual (A) frequencies. The SICAV determines the distributions to be made by a Sub-Fund. Shares that have the suffix beginning with MT, QT, ST or AT pre-announce a target dividend amount, and schedule their dividend payments either monthly (M), quarterly (Q) semi annualy (S) or yearly (A).

A target dividend is an amount that the sub-fund aims to pay, but does not guarantee. Target dividends may be stated as a specific currency amount or as a percentage of NAV. Note that in order to meet a targeted dividend amount, a sub-fund may end up paying out more money than it actually earned in dividends, meaning that in effect you are getting some of your capital back as a dividend.

For information on dividend features, calendar and objectives, go to amundi.com (or for investors in Italy, amundi.com/ita).

Dividends on distributing shares are paid according to the bank account details we have on file for your account. For each share class, dividends are paid in the currency of the share class. You can request to have your dividends converted to a different currency. If the currency is one that the sub-fund uses, there is typically no currency conversion charge. In other cases you will be typically charged applicable currency conversion costs. Contact the transfer agent for terms and fees and to set up this service (see page 291).

Unclaimed dividend payments will be returned to the sub-fund after five years. Dividends are paid only on shares owned as at the record date.

No sub-fund will make a dividend payment if the assets of the SICAV are below the minimum capital requirement, or if paying the dividend would cause that situation to occur.

OTHER POLICIES

A sub-fund may issue fractional shares of as little as one onethousandth of a share (three decimal places). Fractional shares receive their pro rata portion of any dividends, reinvestments and liquidation proceeds.

Shares carry no preferential or preemptive rights. No sub-fund is required to give existing shareholders any special rights or terms for buying new share.

Purchasing, Switching, Redeeming and Transferring Shares

The instructions in this section are generally intended for financial intermediaries and for investors conducting business directly with the SICAV. If you are investing through a financial advisor or other intermediary, you may use these instructions, but in general we recommend that you place all transaction orders through your intermediary unless there is reason not to.

INFORMATION THAT APPLIES TO ALL TRANSACTIONS EXCEPT TRANSFERS

Placing requests You can place requests to buy, switch or redeem (sell back to the SICAV) shares at any time by approved electronic means, or by fax or letter to a distributor or the transfer agent (see page 291). Fax requests by nature are subject to transmission errors, and we cannot be responsible for fax orders that do not reach us, are not legible, or become garbled in transmission.

As noted above, if you are redeeming or switching certificated shares, we cannot process your request until we have received your certificates.

When placing any request, you must include all necessary identifying information and instructions as to the sub-fund, share class, account, and size and type of transaction (purchasing, switching or redeeming). You may indicate the value of a request as a currency amount or a share amount

Note that requests that arrive at a time when transactions in sub-fund shares are suspended will cancelled.

For each transaction, a confirmation notice will be sent to the registered account holder. These notices will include information about how much of the share price represents income, capital gains or a return of capital.

Cutoff times and processing schedule Any application to buy, switch or redeem Shares must be received by the Registrar and Transfer Agent (on behalf of the Management Company from the Agents (if any) or directly from the investor), before the cut-off time shown in "The Sub-Funds" for the relevant Sub-Fund. Any orders not considered to have arrived before the cut-off time will be processed on the relevant Sub-Fund's next Valuation Day.

If you are investing through an Agent, then, subject to the principle of equal treatment of Shareholders, different time limits or days when the Agent is open for business may apply, and may supersede the timing information given in this Prospectus. However applications must be received by Agents prior to the cut-off time. The Management Company may permit a purchase, redemption or switch application to be accepted after the cut-off time, but only if

- a Distributor and/or its Agent(s) so authorised receives the application before the cut-off time
- the acceptance of the request does not affect other Shareholders; and
- there is equal treatment of all Shareholders

Payment of the dealing price is to be made in the Pricing Currency or any other currency acceptable to the Management Company. Any currency conversion costs as well as any costs incurred on cash transfers will be charged to the Shareholder.

Orders for Equity MENA are not accepted for processing on Thursdays. Class OR of Net Zero Ambition Top European Players and Euroland Equity will settle on D+1, Class J2, Class Z and Class I2 of Cash USD will settle on D. Class Q-XU and Class A2 on Cash USD and Class Q-XE on Cash EUR will settle on D+1. The rules for request processing described in this prospectus, including those concerning the date and NAV that will apply to the execution of any order, will prevail over any other written or verbal communications. A confirmation notice will normally be sent.

Pricing Shares are priced on the relevant Dealing Day at the NAV for the relevant share class and are quoted in the currency of that share class. It is not possible to know the share price in advance.

Currency conversions We can accept and make payments in most freely convertible currencies. If the currency you request is one that the

sub-fund accepts, there is typically no currency conversion charge. In other cases you will be typically charged applicable currency conversion costs, and also you may experience a delay in your investment or the receipt of redemption proceeds. The transfer agent converts currencies at exchange rates in effect at the time the conversion is processed.

Contact the transfer agent (page 291) before requesting any transaction in a currency that is different from that of the share class. In some cases, you may be asked to transmit payment earlier than would normally be required.

Fees Any purchase, switch or redemption may involve fees. For the maximum fees charged by each basic share class, see page 275. To find out the actual purchase, switch or redemption fee for a transaction, contact your financial adviser or the transfer agent (see page 291). Other parties involved in the transaction, such as a bank, financial intermediary, or paying agent may charge their own fees. Some transactions may generate tax liabilities. You are responsible for all costs and taxes associated with each request you place.

Changes to account information You must promptly inform us of any changes in personal or bank information. We will require adequate proof of authenticity for any request to change the bank account associated with your sub-fund investment.

BUYING SHARES

Also see "Information that Applies to All Transactions Except Transfers" above

To make an initial investment, submit a completed application form and all account opening documentation (such as all required tax and antimoney laundering information) to a distributor or the transfer agent (see page 291). If you place your request by fax, you must follow up by mailing a paper copy to the transfer agent (see page 291). Once an account has been opened, you can place additional orders by fax or letter.

Note that any order that arrives before your account is fully approved and established will normally be held until the account becomes operational.

If we do not receive full payment for your shares within the time indicated above for settlement, we may redeem your shares, cancel their issuance and return the payment to you, minus any investment losses and any incidental expenses incurred in cancelling the shares issued.

For optimal processing of investments, send money via bank transfer in the currency denomination of the shares you want to buy.

Multi-year investment plans Some distributors, with board approval, may offer plans in which an investor commits to investing a stated amount in one or more sub-funds over a stated period. In exchange, the investor may receive a lower purchase fee than would have applied had the same investments been made outside the plan.

The distributor who operates the plan may charge plan-related fees. However, the total amount of these fees that investors pay over the entire time they are enrolled in the plan must not be more than one- third of the amount they invest in their first year in the plan. The terms and conditions of each plan are described in a leaflet (which must be accompanied by, or state how to obtain, this prospectus). To find out which distributors currently offer plans, and in which jurisdictions, contact the SICAV (see page 285).

Contingent Deferred Sales Charges (CDSC) On certain Share Classes, a deferred sales charge is levied on Shares that are redeemed within a certain amount of time after purchase. The following table shows how the rate is calculated for each Share Class that levies this charge.

| Share Class | CDSC |
|-------------|---|
| Class B | Maximum 4% if redeemed within the first year of purchase, 3% if redeemed within the second year, 2% if redeemed within the third year and 1% if redeemed within the fourth year |
| Class C | Maximum 1% during the first year of investment; none thereafter - |
| Class T | Maximum 2% if redeemed within the first year of purchase and 1% if redeemed within the second year |
| Class U | Maximum 3% if redeemed within the first year of purchase, 2% if redeemed within the second year and 1% if redeemed within the third year |

Shareholders should note that for the purpose of determining the number of years Shares have been held:

- (a) the anniversary of the date of subscription shall be used.
- (b) the Shares held the longest period are redeemed first.
- (c) the Shares which a Shareholder receives upon a conversion carry the holding period(s) which corresponds to the holding period(s) of the Shares which were converted.
- (d) when a Shareholder converts Shares which have been subscribed at different times to Shares of another Sub-Fund, the Registrar and Transfer Agent will convert the Shares held for the longest period.

Shares acquired by reinvestment of dividends or distributions will be exempt from the deferred sales charge in the same manner as the deferred sales charge will also be waived on redemption of Classes B, C, T and U Shares arising out of death or disability of a Shareholder or all Shareholders (in the case of joint Shareholding).

The amount of any deferred sales charge is based on the current market value and the purchase price of the Shares being redeemed whichever is lower. For example, when a Share that has appreciated in value is redeemed during the deferred sales charge period, a deferred sales charge is assessed only on its initial purchase price.

In determining whether a deferred sales charge is payable on any redemption, the Sub-Fund will first redeem Shares not subject to any deferred sales charge, and then Shares held longest during the deferred sales charge period. Any deferred sales charge due will be retained by the Management Company, which is entitled to such deferred sales charge.

Subscriptions in kind The board may, at its sole discretion, accept to issue shares in exchange of securities or other permitted assets. Such contribution in kind is subject to conditions which include the delivery of a valuation report by the Auditor. Costs associated with such a subscription will be borne by the investor¹⁶.

SWITCHING SHARES

Also see "Information that Applies to All Transactions Except Transfers" above

You can switch (convert) shares of most sub-funds and classes into shares of certain other sub-funds and classes. To ensure that a switch is permissible, see page 275 or contact a distributor or the transfer agent (see page 291).

All switches are, unless otherwise authorized by the Board, subject to the following conditions:

- you must meet all eligibility requirements for the share class into which you are requesting to switch
- you can only switch into a sub-fund and share class that is available in your country of residence
- the switch must not violate any particular restrictions of either subfund involved (as stated in "Sub-Fund Descriptions")
- A switch from a CDSC share class may only be made to the same CDSC share class of another sub-fund.
- A switch from Class E, E2, F, F2, G or G2 shares may only be made to the same share class label;
- You may switch only in and out a sub-fund within a same group (A, B or C), as further indicated in "Sub-Fund Descriptions".

We process all switches of shares on a value-for-value basis, using the NAVs of the two investments (and, if applicable, any currency exchange rates) that are in effect as at the time we process the switch.

When switching into another share class charging a higher sales charge, the difference between the two sales charges will be deducted from the amount being switched.

Once you have placed a request to switch shares, you can withdraw it only if there is a suspension of trading in shares for the relevant sub-fund.

AUTOMATIC SWITCHING

Holdings in Classes B, C, T and U Shares will automatically convert,

¹⁶ Subject to the decision taken by the shareholders of the SICAV during the Extraordinary General Meeting taking place on 02 May 2023 without any fee, into Class A Shares on a monthly basis following expiry of the deferred sales charge period applicable to the relevant Shares. Automatic conversion will happen on a monthly basis and Shareholders should note that if there is a pending redemption or conversion-out request in respect of any of the Shares to be switched, the switch of the remaining Shares into Class A Shares will take place in the following month. Switching may give rise to a tax liability for investors in certain jurisdictions. Investors should consult their tax advisers about their position.

REDEEMING SHARES

Also see "Information that Applies to All Transactions Except Transfers" above

When you redeem shares, we will send out payment (in the base currency of the share class) on the settlement day indicated under "Cutoff times and processing schedule" in the previous page. To have your redemption proceeds converted to a different currency, contact a distributor or the transfer agent prior to placing your request (see page 291).

We will pay redemption proceeds only to the shareholder(s) identified in the register of shareholders. Proceeds are paid according to the bank account details we have on file for your account. The SICAV does not pay interest on redemption proceeds whose transfer or receipt is delayed for reasons that are beyond its control.

Once you have placed a request to redeem shares, you can withdraw it only if there is a suspension of trading in shares for the relevant sub-fund. Note that we will not pay out any redemption proceeds until we have received all investor documentation from you that we may consider necessary.

With the consent of or upon request of the Shareholder(s) concerned, the board may accept or proceed with redemptions in kind by allocating to the redeeming Shareholders assets from the portfolio for a value equal to the net asset value attributable to the redeemed Shares. Such redemption in kind is subject to the issuance of, a valuation report by the Auditor. Costs associated to such redemption will be borne by the redeeming Shareholder¹⁷.

TRANSFERRING SHARES

As an alternative to switching or redemption, you may transfer ownership of your shares to another investor through the transfer agent (see page 291).

Note that all transfers are subject to any eligibility requirements and holding restrictions that may apply. For example, institutional shares cannot be transferred to non-institutional investors, and no shares of any type can be transferred to a US investor. If a transfer to an ineligible owner occurs, the board will either void the transfer, require a new transfer to an eligible owner, or forcibly liquidate the shares.

LISTING OF SHARES

The Board may at any time decide to list the shares on a stock exchange pursuant to an application made by the SICAV. It is

contemplated that the application will be filed to list certain classes of shares on the Luxembourg Stock Exchange. A full list of these listed classes can be obtained from the registered office of the SICAV.

How We Calculate NAV

Timing and formula

The NAV of each Sub-Fund and Share Class is determined for each business day (the "Valuation Day") and published{*} on that day. The following formula is used to calculate NAV per Share for each Share Class of a Sub-Fund:

(assets-liabilities) per Share Class
number of outstanding Shares of a Class

¹⁷ Subject to the decision taken by the shareholders of the SICAV during the Extraordinary General Meeting taking place on 02 May 2023

^{*}Only in respect of some Sub-Funds.

Organization

The Board has approved the valuation policy that applies to the subfunds of the SICAV. Moreover, the Administrative Agent has been appointed to proceed with the calculation of the NAV of the sub-funds as per the below methods and principles.

Appropriate provisions will be made to account for the charges and fees attributable to each Sub-Fund and Share Class as well as accrued income on investments

The Net Asset Value is normally calculated by reference to the value of the underlying assets of the relevant Class within the relevant Sub-Fund on the relevant Valuation Day.

Each NAV is stated in the designated currency of the share class (and, for some share classes, in other currencies as well) and is calculated to at least two (2) decimal points except in respect of MMF Sub-Funds, for which the NAV is rounded at a maximum to the nearest basis point. All NAVs whose pricing involves currency conversion of an underlying NAV are calculated at an exchange rate in effect at the time the NAV is

Concerning the following Sub-Funds, there will be no NAVs when holidays are observed in the main stock exchanges of the below countries:

| Sub-Fund | Holiday in main stockk exchange in: |
|---|--|
| Equity MENA | Luxembourg or MENA |
| Global Total Return Bond Target Coupon Protect 90 Montpensier Great European Models SRI Impact Green Bonds | Luxembourg or France |
| European Equity Green Technology | Luxembourg, France or UK |
| Montpensier M Climate Solutions Montpensier Global Convertible Bond | Luxembourg, France or USA |
| Climate Transition Global Equity Global Equity Conservative Global Equity Dynamic Multi Factors US Equity Dividend Growth US Equity ESG Improvers US Equity Fundamental Growth US Equity Research US Equity Research US Pioneer Fund | Luxembourg or USA |
| Equity Japan Target Japan Equity Engagement Japan Equity Value | Luxembourg or Japan |
| China A Shares China Equity China RMB Aggregate Bond | Luxembourg, Hong Kong or People's Republic of China |
| Russian Equity | Luxembourg or Russia |
| SBI FM India Equity | Luxembourg or India |

Orders received on a day preceding a day on which the NAV is not calculated will be executed at the next available NAV.

Swing pricing On Valuation Days when it believes that trading in a subfund's shares will require significant purchases or sales of portfolio investments, the Board may adjust the sub-fund's NAV to more closely reflect the actual prices of the underlying transactions, based on estimated dealing spreads, costs, and other market and trading considerations. In general, the NAV will be adjusted upward when there is strong demand to buy sub-fund shares and downward when there is strong demand to redeem sub-fund shares. Any such adjustment is applied to all the sub-fund's transactions of a given day, when net demands exceed a certain threshold set by the board. Those adjustments follow the objective to protect the SICAV's long-term

Shareholders from costs associated with ongoing subscription and redemption activity and are not meant to address specific circumstances of each individual investor. Therefore, orders in the opposite direction of the Sub-Fund' net transaction activity may executed at the expense of the other orders. For any given Valuation Day, the adjustment will normally not be larger than 2% of NAV, but the board can raise this limit when necessary to protect the interests of shareholders. In such a case, a communication to investors will be published in the dedicated website. The adjustment applied to any given order may be obtained upon

request addressed to the SICAV. The list of sub-funds applying swing

Asset valuations

pricing can be found on www.amundi.lu.

The purpose of the valuation policy is to ensure that the sub-funds of the SICAV are valued in a reliable and consistent manner, in compliance with the Articles and in line with the principle of 'fair value', ensuring the fair treatment of investors.

Fair value shall be understood as the amount for which an asset could be exchanged, or a liability be settled, in an orderly transaction between knowledgeable, willing parties in an arm's length transaction at the Valuation Day.

In general, we determine the value of each sub-fund's assets as follows:

- · Cash in hand or on deposit, bills and demand notes and accounts receivable, prepaid expenses, cash dividends and interest declared or accrued but not yet received. Valued at full value, minus any appropriate discount we may apply based on our assessments of any circumstances that make the full payment unlikely.
- Transferable securities, money market instruments and derivatives that are quoted or dealt in on any stock exchange or traded in any other regulated market. Generally valued at the last available quoted prices of the Valuation Day at the time of
- Derivatives that are not listed on any official stock exchange or are traded over the counter. Valued daily in a reliable and verifiable manner, consistent with market practice. Reliable and verifiable shall be understood as i) implementing recognised pricing methodologies in the absence of market quotes and, ii) relying on valuations determined by a party that is independent from the counterparty.
- Shares and units of UCITS or UCIs. Valued at the most recent NAV reported by the UCITS/UCI that is available of the Valuation Day at the time the sub-fund is calculating its NAV.
- Currencies. Valued at the applicable foreign exchange rate (applies to currencies held as assets and when translating values of securities denominated in other currencies into the base currency of the sub-fund
- Non-listed securities, or listed securities for which the price determined according to the above methods is not representative of fair market value. Valued with care and in good faith on the basis of their probable realization value.

Other generally recognized and auditable valuation principles may be used in order to reach a fair valuation. At any time, reliance may be made on the Investment Managers ability to assess fair value, provided such contribution is subject to the appropriate supervision of the Management Company

Only in respect of assets of MMF Sub-Funds, the valuation must be made at the mark-to-market value whenever possible or at the mark-tomarket model value as provided under MMF Regulation.

Trades made in a sub-fund's portfolio will be reflected on the business day they are made to the extent practicable.

Taxes

TAXES PAID FROM SUB-FUND ASSETS

Taxe d'abonnement The SICAV is subject to a taxe d'abonnement at the following rates:

Cash sub-funds

All classes: 0.01%.

All other sub-funds

- Classes H, I, J, M, O, OR, SE, X and Z: 0.01%.
- All other classes: 0.05%.

This tax is calculated and payable quarterly, on the aggregate net asset value of the outstanding shares of the SICAV at the end of each quarter. The SICAV is not currently subject to any other Luxembourg taxes on income or capital gains.

While the above tax information is accurate to the best of the board's knowledge, it is possible that a tax authority may impose new taxes (including retroactive taxes) or that the Luxembourg tax authorities may determine, for example, that any class currently identified as being subject to the 0.01% taxe d'abonnement should be reclassified as being subject to the 0.05% rate. The latter case could happen for an institutional share class of any sub-fund for any period during which an investor not entitled to hold institutional shares was found to have held such shares

TAXES YOU ARE RESPONSIBLE FOR PAYING

Taxpayers in Luxembourg Shareholders whom Luxembourg considers to be residents or otherwise to have permanent establishment there, currently or in the past, may be subject to Luxembourg taxes.

Taxpayers in Other Countries Shareholders who are not Luxembourg taxpayers are not subject to any Luxembourg capital gains, income, withholding, gift, estate, inheritance or other taxes, with the rare exceptions of certain former Luxembourg residents and any investor who owns more than 10% of the SICAV's total value. However, an investment in a sub-fund may have tax implications in any jurisdiction that considers you to be a taxpayer.

FATCA The US Foreign Account Tax Compliance Act (FATCA) imposes a 30% withholding tax on certain payments to foreign entities that originate in the US, unless an exception applies. Starting 1 January 2017, any shareholders who do not provide all FATCA-related information requested, or whom we believe are US investors, may be subject to this withholding tax on all or a portion of any redemption or dividend payments paid by the sub-fund. From this same date, we may prohibit the sale or ownership of shares involving any Non-Participating FFI (NPFFI) or any other investor we believe to be subject to the withholding tax, in order to avoid any potential issues from the "Foreign Passthru payment" mechanism and the necessity of deducting the tax.

Amundi Luxembourg and the SICAV are each considered a "Reporting FFI Model 1" under FATCA, and each intends to comply with the Model I Intergovernmental Agreement between Luxembourg and the United States (IGA). Neither the SICAV nor any sub-fund expects to be subject to any FATCA withholding tax.

FATCA requires the SICAV and the sub-funds to gather certain account information (including ownership details, holdings and distribution information) about certain US investors, US-controlled investors and non-US investors that do not comply with applicable FATCA rules or do not provide all required information under the IGA. In this regard, each shareholder agrees in the Application Form to provide any required information upon request from the SICAV, a sub-fund, or its agent.

Under the IGA, this information must be reported to the Luxembourg tax authorities, who in turn may share it with the US Internal Revenue Service or other tax authorities.

FATCA is comparatively new and its implementation is still developing. While the above information summarises the board's current understanding, that understanding could be incorrect, or the way FATCA is implemented could change in a way that would make some or all investors in the sub-funds subject to the 30% withholding tax.

COMMON REPORTING STANDARD

Under CRS law, the SICAV is likely to be treated as a Luxembourg reporting financial institution. As such, as of 30 June 2017, the SICAV will be required to annually report to the Luxembourg tax authorities personal and financial information related to the identification and holdings of, and payments made to, certain investors and controlling persons of certain non-financial entities that are themselves reportable persons. Certain operations performed by reportable persons will be reported to the Luxembourg tax authorities through the issuance of statements, which will serve as a basis for the annual disclosure to these

authorities.

Any shareholder who fails to comply with the SICAV's information or documentation requests may be held liable for penalties imposed on the SICAV that are attributable to the shareholder's failure to provide the documentation.

Rights We Reserve

We reserve the right to do any of the following at any time:

- Reject or cancel any request to buy shares, whether for an initial
 or additional investment, for any reason. We can reject the entire
 request or part of it.
- Refuse your investment if we do not receive all documentation we consider necessary to open your account. Without prejudice to other specific rules (see "Fight Against Money Laundering and Financing of Terrorism"), we will return your initial investment money without interest.
- Redeem your shares and send you the proceeds or switch your holding to another class if you no longer meet the qualifying criteria for the share class you hold. We will give you 30 calendar days' notice before doing so, to allow you time to switch to another class or redeem the shares.

Request proof of eligibility to hold shares or compel an ineligible shareholder to relinquish ownership. If we believe that shares are being held in whole or in part by an ineligible owner, or that the circumstances of ownership may cause the SICAV to be taxed by jurisdictions other than Luxembourg, we may redeem the shares without the owner's consent. At our option, we may request certain information from the owner to establish eligibility, but we may still at any time proceed with forcible redemption. The SICAV will not be held liable for any gain or loss associated with these redemptions.

- Temporarily suspend the calculation of NAVs or transactions in a sub-fund's shares when any of the following is true:
- the principal stock exchanges or markets associated with a substantial portion of the sub-fund's investments are closed during a time when they normally would be open, or their trading is restricted or suspended
- a master fund of which the sub-fund is a feeder fund has suspended its NAV calculations or share transactions
- the board believes an emergency exists that has made it impractical to reliably value or to trade sub-fund assets; this may include political, military, economic, monetary, fiscal, or infrastructure-related events
- portfolio transactions are being hampered or blocked by restrictions on cash transfers or currency conversions, cannot be completed at normal exchange rates, or are otherwise affected by any settlement issue
- notice has been given of decision to merge the SICAV or the subfund, or of a shareholder meeting at which it will be decided whether or not to liquidate the sub-fund or the SICAV
- any other circumstance exists that would justify the suspension for the protection of shareholders

A suspension could apply to any share class and sub-fund, or to all, and to any type of request (buy, switch, redeem). We can also refuse to accept requests to buy, switch or redeem shares.

During times of suspension, any unprocessed subscription orders are cancelled, and any unprocessed conversion/redemption orders are suspended, unless you withdraw them.

If your order is delayed in processing because of a suspension, you will be notified of the suspension within 7 days of your request, and of its termination. If a suspension lasts for an unusually long time, all investors will be notified.

• Limit how many shares are redeemed in a short amount of time. On any Valuation Day, no sub-fund will be obligated to process redemption requests that, in total, exceed either 10% of its outstanding shares or 10% of its net assets. To meet these limits, the sub-fund can reduce the requests on a pro rata basis. If this occurs, unfulfilled portions will be deferred to the next Valuation Day and given priority over new requests.

On any day when the volume of redemptions to be processed is larger than the redemption capacity for the day, as determined by the rules stated in this bullet, all orders scheduled to be processed will be processed as partial redemptions, with the same pro rata percentage for each order. A sub-fund will only limit redemptions when necessary to prevent liquidity constraints that would be detrimental to remaining shareholders

- Process unusually large purchases or redemptions at a price different from NAV. With any order we believe is large enough that the purchases or liquidations of portfolio securities necessary to process the order may affect the prices at which the transactions occur, we may use actual ask or bid prices (for purchases or liquidations respectively) in determining the amount of redemption proceeds due or the quantity of sub-fund shares purchased.
- Use fair market valuation. In any case when a sub-fund has calculated its NAV and there is subsequently a material change in the quoted market prices of that sub-fund's investments, the board may direct the sub-fund to cancel its current NAV and issue a new NAV that reflects fair market values for its holdings. If any transactions were processed at the canceled NAV, the sub-fund may re-process them at the new NAV. The board will only take these measures when it believes they are warranted in light of unusual market volatility or other circumstances. Any fair value adjustments will be applied consistently to all share classes within a sub-fund.

Fight Against Money Laundering and Financing of Terrorism

To comply with international and Luxembourg laws, regulations, circulars, etc. aimed at preventing money laundering and the financing of terrorism, we or any distributor or delegate (especially the Registrar and the Transfer Agent) may require certain types of account documentation to allow us ensuring proper identification of Investors and ultimate beneficial owners, of the origin of subscription proceeds and to monitor the business relationship on an ongoing basis.

We or any distributor or delegate may ask you to provide in addition to the application form, any information and supporting documents we deem necessary as determined from time to time (either before opening an account or at any time afterwards) to ensure proper identification in the meaning of applicable laws and regulations, including information about the beneficial ownership, proof of residence, source of funds and origin of wealth in order to be compliant at all times with applicable laws and regulations.

You will also be required regularly to supply updated documentation and in general, you must ensure at all times that each piece of information and documentation provided, especially on the beneficial ownership, remains up to date.

In case you subscribe through an intermediary and/or nominee investing on your behalf, enhanced due diligence measures are applied in accordance with applicable laws and regulations, to analyse the robustness of the AML/CFT control framework of the intermediary/nominee.

Delay or failure to provide the required documentation may result in having any order delayed or not executed, or any proceeds withheld.

Neither us or our delegates have any liability for delays or failure to process deals as a result of an investor providing no or only incomplete information and/or documentation.

We shall ensure that due diligence measures on investments are applied on a risk-based approach in accordance with applicable laws and regulations.

Any such request will be addressed by using the contact details reflected in the register of shareholders. Please ensure that you inform your adviser, distributor or the transfer agent of any change in your Personal Data entered in the register of shareholders. Incorrect or out-of-date contact details (name and address) may cause costs to the SICAV or its service providers (excluding distributor) in order to correct and reestablish contact with you. In this event, excluding any situation caused by the fund or its service providers, we reserve the right to charge such costs to you (effective costs only).

We reserve the right to redeem your holding if (i) you do not provide us with satisfaction with the information and documents within 30 days of our final written request to do so or (ii) where we are unable to reach you due to outdated Personal Data. We may also charge you of any costs resulting thereof. The redemption proceeds will be transferred to Amundi Luxembourg on your behalf. Consequently, you will no longer have any link with the SICAV and the safekeeping of your assets will be ensured via segregated accounts opened by Amundi Luxembourg which will define the conditions of maintenance and may deduct from your assets all effective costs resulting thereof 18.

Excessive Trading and Market Timing

The sub-funds are in general designed to be long-term investments and not vehicles for frequent trading or for market timing (defined as short-term intended to take advantage of arbitrage opportunities that may arise from the interaction of market opening times and the timing of NAV calculations).

These types of trading are not acceptable as they may disrupt portfolio management and drive up sub-fund expenses, to the detriment of other shareholders. We may therefore take various measures to protect shareholder interests, including rejecting, suspending or cancelling any request we believe represents excessive trading or market timing. We may also forcibly redeem your investment, at your sole cost and risk, if we believe you have engaged in excessive trading or market timing.

To determine the extent to which certain transactions are motivated by short-term trading or market timing considerations and therefore may be subject to the policy of restricting certain transactions, the SICAV considers various criteria, including the Intermediary's assumption to involve certain volumes and frequencies, market norms, historical patterns and the intermediary's asset levels.

Late Trading

We take measures to ensure that any request to buy, switch or redeem shares that arrives after the cut-off time for a given NAV will not be processed at that NAV.

Privacy of Personal Information

In accordance with the Data Protection Law, the SICAV, acting as data controller, hereby informs you (in case of a legal person, informs the shareholder's contact person and/or beneficial owner) that certain personal data ("Personal Data") provided to the SICAV or its delegates may be collected, recorded, stored, adapted, transferred or otherwise processed for the purposes set out below.

Personal Data includes (i) the name, address (postal and/or e-mail), bank details, invested amount and holdings of a shareholder; (ii) for corporate shareholders: the name and address (postal and/or e-mail) of the shareholders' contact persons, signatories, and the beneficial owners; and (iii) any other personal data the processing of which is required in order to comply with regulatory requirements, including tax law and foreign laws.

Personal Data supplied by you is processed in order to enter into and execute transactions in Shares of the SICAV and for the legitimate interests of the SICAV. In particular, legitimate interests include (a) complying with the SICAV's accountability, regulatory and legal obligations; as well as in respect of the provision of evidence of a transaction or any commercial communication; (b) exercising the business of the SICAV in accordance with reasonable market standards and (c) the processing of Personal Data for the purpose of: (i) maintaining the register of shareholders; (ii) processing transactions in Shares and the payment of dividends; (iii) maintaining controls in respect of late trading and market timing practices; (iv) complying with applicable anti-money laundering rules; (v) marketing and client-related services; (vi) fee administration; and (vii) tax identification under the EU

¹⁸ Subject to the decision of the shareholders during the Extraordinary General Meeting taking place on 17 May 2023.

Savings Directive, OECD Common Reporting Standard (the "CRS") and FATCA.

The SICAV may, subject to applicable law and regulation, delegate the processing of Personal Data, to other data recipients such as, inter alia, the Management Company, the Investment Managers, the Sub-Investment Managers, the Administrator, the Registrar and Transfer Agent, the Depositary and Paying Agent, the auditor and the legal advisors of the SICAV and their service providers and delegates (the "Recipients").

The Recipients may, under their own responsibility, disclose Personal Data to their agents and/or delegates (including the providers mentioned under the "Section Information for Investors in Certain Countries"), for the sole purposes of assisting the Recipients to provide services to the SICAV and/or to fulfil their own legal obligations. Recipients or their agents or delegates may, process Personal Data as data processors (when processing upon instruction of the SICAV), or as data controllers (when processing for their own purposes or to fulfil their own legal obligations). Personal Data may also be transferred to third parties such as governmental or regulatory agencies, including tax authorities, in accordance with applicable law and regulation. In particular, Personal Data may be disclosed to the Luxembourg tax authorities, which in turn may, acting as data controller, disclose the same to foreign tax authorities.

Data processors may include any entity belonging to the Crédit Agricole or Société Générale group of companies (including outside the EU) for the purposes of performing operational support tasks in relation to transactions in the Shares, fulfilling anti-money laundering and counterterrorist financing obligations, avoiding investment fraud and for compliance with the obligations of CRS.

In accordance with the conditions laid down by the Data Protection Law, you have the right to:

- request access to their Personal Data
- request the correction of their Personal Data where it is inaccurate or incomplete
- object to the processing of their Personal Data
- request erasure of their Personal Data
- request for restriction of the use of their Personal Data and
- request for Personal Data portability)

You may exercise the above rights by writing to the SICAV at the following address: 5, Allée Scheffer L-2520 Luxembourg, Grand Duchy of Luxembourg.

You also have the right to lodge a complaint with the National Commission for Data Protection (the "CNPD") at the following address: 15 boulevard du Jazz, L-4370 Belvaux, Grand Duchy of Luxembourg, or with any competent data protection supervisory authority.

You may, at your discretion, refuse to communicate your Personal Data to the SICAV. In this event however, the SICAV may reject the request for subscription for Shares and block an account for further transactions. Personal Data shall not be retained for periods longer than those required for the purpose of its processing subject to any limitation periods imposed by applicable law.

Information for Investors in Certain Countries

Contact in Asia

In order to facilitate communication in the Asian time zones, the Registrar and Transfer Agent offers you the option to contact CACEIS Hong Kong Trust Company Limited for the transmission of any application to buy, switch or redeem Shares and any related customer identification documentation or Personal Data.

Italy

Under the multi-year investment plan distributed in Italy, if an investment

plan is terminated before the agreed final date, you may end up paying more in purchase fees than if you had bought the same shares outside of the plan.

THE SICAV

Operations and Business Structure

SICAV name

Amundi Funds

Registered office

5, allée Scheffer

2520 Luxembourg, Luxembourg

Other contact information

amundi.com

Tel +352 26 86 80 80

Legal structure Open-ended investment company organised as a société anonyme and qualifying as a société d'investissement à capital variable (SICAV)

Legal jurisdiction Luxembourg

Founding/history Formed in 1985 (as Groupe Indosuez Funds FCP, a mutual unincorporated investment fund); incorporated on 15 March 1999 (as GIF SICAV II); after several name changes, renamed Amundi Funds on 2 March 2010

Duration Indefinite

Articles of incorporation Last modified on 17 May 2023 and published in the Recueil Electronique des Sociétés et Associations, on1 June 2023.

Regulatory authority

Commission de Surveillance du Secteur Financier (CSSF) 283. route d'Arlon

1150 Luxembourg, Luxembourg

Registration number B 68.806

Financial year 1 July to 30 June

Capital Sum of the net assets of all of the sub-funds.

Minimum capital (under Luxembourg law) EUR1,250,000 or equivalent in any other currency.

Par value of shares None

Share capital and reporting currency EUR

Structure and Governing Law

The SICAV functions as an "umbrella fund" under which the sub-funds are created and operate. The assets and liabilities of each sub-fund are segregated from those of other sub-funds (meaning that third-party creditors have recourse only to the assets of the sub-fund concerned. The SICAV qualifies as an Undertaking for Collective Investment in Transferable Securities (UCITS) under Part 1 of the 2010 law and some of its sub-funds qualify as MMFs under the MMF Regulation. The SICAV is registered on the official list of collective investment undertakings maintained by the CSSF.

Any legal disputes involving the SICAV, the depositary or any shareholder will be subject to the jurisdiction of the competent Luxembourg court, although the SICAV or the depositary may submit to a competent court of another jurisdiction when that jurisdiction's regulations require it. The ability for a shareholder to bring a claim against the SICAV expires five years after the event on which the claim would be based (30 years in the case of claims concerning entitlement to the proceeds of a liquidation).

Board of Directors of the SICAV

Mr. Yannic Raulin

Head of Global Product Amundi Asset Managementt91-93, boulevard Pasteur 75015 Paris, France

Mr. Thierry Ancona

Global Head of Sales Distribution and Wealth Division Amundi Asset Management 90, boulevard Pasteur 75015 Paris, France

Mr. Bruno Prigent

Independent Director

Mr. Eric Pinon
Independent Director

Mr. Eric Van Eyken

Director

The board is responsible for the overall management and administration of the SICAV and has broad powers to act on its behalf, including:

- appointing and supervising the Management Company
- setting investment policy and approving the appointment of any investment manager or sub-manager
- making all determinations regarding the launch, modification, merger or discontinuation of sub-funds and share classes including such matters as timing, pricing, fees, dividend policy and payment and amount of dividends, liquidation of the SICAV, and other conditions
- determining whether to list a sub-fund's shares on any stock exchange
- determining whether and where to publish sub-fund NAVs and dividend notices
- determining when and in what manner the SICAV will exercise any of the rights reserved in this prospectus or by statute and making any associated shareholder communications
- ensuring that the Management Company and the depositary are adequately capitalised and that their appointment is consistent with the 2010 Law and any applicable contracts of the SICAV
- determining the availability of any share class to any investor or distributor or in any jurisdiction
- approving any multi-year investment plans, making any changes to the terms, fees, general structure, and extent of shareholder choices it may desire

The board is responsible for the information in this prospectus and has taken all reasonable care to ensure that it is materially accurate and complete.

Directors serve until their term ends, they resign, or they are revoked, in accordance with the articles of incorporation. Any additional directors will be appointed in accordance with the articles of incorporation and Luxembourg law. Directors may receive compensation for serving on the board. Any such compensation will be disclosed as required by applicable law or regulation.

Conducting Officers

Mr. Pierre Jond

Chief Executive Officer and Managing Director Amundi Luxembourg S.A.

Mr. Charles Giraldez

Deputy Chief Executive Officer Amundi Luxembourg S.A.

Service Providers Engaged by the SICAV

Depositary

CACEIS Bank, Luxembourg Branch

5, allée Scheffer 2520 Luxembourg Grand-Duchy of Luxembourg caceis.com

The depositary holds all of the SICAV's assets, including its cash and securities, either directly or through other financial institutions such as correspondent banks, subsidiaries or affiliates of the depositary, as described in the depositary agreement.

The depositary is entrusted with the safe-keeping and/or, as the case may be, recordkeeping of the SICAV's assets on behalf of and for the exclusive interest of the shareholders. All assets that can be held in custody are registered in the depositary's books in segregated accounts, opened in the name of the SICAV, in respect of each sub-fund. The depositary must verify the ownership of such assets by the SICAV in respect of each sub-fund, and shall ensure that the SICAV's cash flows are properly monitored.

In addition, the depositary is responsible for ensuring that:

- the sale, issue, repurchase, cancellation and valuation of shares are done according to law and the articles of incorporation
- all income produced by the SICAV is properly allocated (as specified in the articles)
- all monies due to the SICAV arrive within the customary market period
- the SICAV carries out the board's instructions (unless they conflict with the law or the articles of incorporation)
- the NAV of the shares is calculated in accordance with the law and the articles of incorporation

The depositary must use reasonable care in exercising its functions and is liable for the loss or theft of any financial instrument held in custody. In such case, the depositary must return a financial instrument of identical type or the corresponding amount to the SICAV without undue delay unless it proves that the loss is the result of an external event beyond its reasonable control. In compliance with Luxembourg law, the depositary is liable to the SICAV and its shareholders for any loss incurred by the depositary or resulting from its failure to execute, or from its wrongful execution of, its duties. It may entrust assets to third party banks, financial institutions or clearinghouses but this will not affect its liability. The list of such delegates or the potential conflict of interest that may arise from such delegation is available on the website of the depositary caceis.com section "veille reglementaire". Such list may be updated from time to time. A complete list of all correspondents/third party custodians may be obtained, free of charge and upon request, from the Depositary. Up-todate information regarding the identity of the Depositary, the description of its duties and of conflicts of interest that may arise, the safekeeping functions delegated by the Depositary and any conflicts of interest that may arise from such a delegation are also made available to investors on the website of the Depositary, as mentioned above, and upon request. There are many situations in which a conflict of interest may arise, notably when the Depositary delegates its safekeeping functions or when the Depositary also performs other tasks on behalf of the UCITS, such as administrative agency and registrar agency services. These situations and the conflicts of interest thereto related have been identified by the Depositary. In order to protect the UCITS' and its

shareholders' interests and comply with applicable regulations, a policy and procedures designed to prevent situations of conflicts of interest and monitor them when they arise have been set in place within the Depositary, aiming namely at:

- identifying and analysing potential situations of conflicts of interest
- recording, managing and monitoring the conflict of interest situations either in:
- relying on the permanent measures in place to address conflicts of interest such as maintaining separate legal entities, segregation of duties, separation of reporting lines, insider lists for staff members: or
- b) implementing a case-by-case management to (i) take the appropriate preventive measures such as drawing up a new watch list, implementing a new Chinese wall, making sure that operations are carried out at arm's length and/or informing the concerned shareholders of the UCITS, or (ii) refuse to carry out the activity giving rise to the conflict of interest.

The Depositary has established a functional, hierarchical and/or contractual separation between the performance of its UCITS depositary functions and the performance of other tasks on behalf of the UCITS, notably, administrative agency and registrar agency services.

Where the law of a third country requires that certain financial instruments be held in custody by a local entity and there are no local entities that satisfy the delegation requirement, the depositary may delegate to a local entity, provided that the investors have been duly informed and that instructions to delegate to the relevant local entity have been given by or for the SICAV.

CACEIS and Amundi are members of the Crédit Agricole Group.

Auditor

PricewaterhouseCoopers, Société Cooperative

2, rue Gerhard Mercator

B.P. 1443

1014 Luxembourg

Grand-Duchy of Luxembourg

The auditor, a "reviseur d'entreprise" appointed at the annual general meeting of shareholders, provides independent review of the financial statements of the SICAV and all sub-funds once a year.

Local Agents

The SICAV may engage local agents in certain countries or markets, whose duties include making available applicable documents (such as the prospectus, KIDs and shareholder reports), in the local language if required. In some countries, use of an agent is mandatory, and the agent may not merely facilitate transactions but may hold shares in its own name on behalf of investors. For information on the local agents in various countries, go to **amundi.com** or **amundi-funds.com**.

Shareholder Meetings and Voting

The annual general meeting shall be held, in accordance with the Law of 10 August 1915 in the Grand-Duchy of Luxembourg within six months of the Company's financial year as determined in the articles of incorporation. The annual general meeting may be held abroad if, in the absolute and final judgement of the Board, exceptional circumstances so require. Other shareholder meetings can be held at other places and times; if any are scheduled, notices will be distributed to you and will be made publicly available as required by law or regulation.

Resolutions concerning the interests of all shareholders generally will be taken in a general meeting. Those concerning the rights of the shareholders of a specific sub-fund, share class or share class category may be discussed in a meeting of those shareholders only.

The meeting notice will indicate any applicable quorum requirements as well. When no quorum is required, decisions will be taken if approved by a majority (either a two-thirds majority or a simple majority, as required by law) of those shares that actually vote on the matter, whether in person or by proxy.

Each share gets one vote in all matters brought before a general meeting of shareholders. Fractional shares do not have voting rights. Nominees determine the voting policy for all shares of which they are the owner of record. The same rules apply at any meetings of sub- funds, share classes or share class categories.

For information on admission and voting at any meeting, refer to the applicable meeting notice.

Expenses

The SICAV pays the following expenses out of shareholder assets: Expenses included in the fees disclosed in "Sub-Fund Descriptions"

In the management fee

 fees of the Management Company and all other service providers, including distributors. Within any maximum disclosed for any share class, any management fee may vary at any time, according to various conditions such as for example the assets under management.

In the administration fee

- fees of professional firms, such as the auditors and legal advisers
- government, regulatory, registration, local representatives and cross-border marketing expenses
- costs of providing information to shareholders, such as the costs of creating, translating, printing and distributing shareholder reports, prospectuses and KIDs
- extraordinary expenses, such as any legal or other expertise needed to defend the interests of shareholders
- all other costs associated with operation and distribution, including expenses incurred by the Management Company, depositary and all service providers in the course of discharging their responsibilities to the SICAV

Expenses not included in the fees disclosed in "Sub-Fund Descriptions"

- taxes on assets and income
- standard brokerage and bank charges incurred on business
- transactions and securities trades
- any fees that the board agrees the SICAV should pay to independent board members for their service on the board
- any fees and costs incurred by the agents of investment managers and investment sub-managers centralising orders and supporting best execution; some of these agents may be affiliates of Amundi

All expenses that are paid from shareholder assets are reflected in NAV calculations, and the actual amounts paid are documented in the SICAV's annual reports.

Recurring expenses will be charged first against current income, then against realised capital gains, and lastly against capital.

Each sub-fund and/or class pays all costs it incurs directly and also pays its pro rata share (based on net asset value) of costs not attributable to a specific sub-fund or class. For each share class whose currency is different from the base currency of the sub-fund, all costs associated with maintaining the separate share class currency (such as currency hedging and foreign exchange costs) will be charged to that share class.

Best Execution

Each investment manager and sub-investment manager has adopted a best execution policy to implement all reasonable measures to ensure the best possible result for the SICAV, when executing orders. In determining what constitutes best execution, the investment manager and/or sub-investment manager will consider a range of different factors, such as price, liquidity, speed and cost, among others, depending on their relative importance based on the various types of orders or financial instrument. Transactions are principally executed via brokers that are selected and monitored on the basis of the criteria of the best execution policy. Counterparties that are affiliates of Amundi are also considered. To meet its best execution objective, the investment manager and/or sub-investment manager may choose to use agents (affiliates of Amundi or not) for its order transmission and execution activities.

The investment manager and sub-investment manager may use soft commission arrangements to enable them to obtain goods, services or other benefits (such as research) that are beneficial to the management of the SICAV, in the best interest of the shareholders. All transactions

undertaken on a soft commission basis in respect of the SICAV will be subject to the fundamental rule of best execution and will also be disclosed in the shareholder reports.

Notices and Publications

PUBLICATION OF NOTICES

Unless otherwise required by any applicable laws and regulations of any relevant jurisdictions, notices to shareholders informing about any change concerning the SICAV or its sub-funds (i) decided in exceptional and urgent circumstances or (ii) considered as not materially affecting shareholders' interests, will only be notified by way of website.

Shareholders are invited to consult on a regular basis https://www.amundi.lu/retail/Local-Content/Footer/Quick-Links/Regulatory-information/Amundi-Funds

Unless otherwise specified in the Prospectus or in the event of exceptional and urgent circumstances as referred to above, any notice informing about a material change to shareholders' interests in the SICAV or any sub-fund will continue to be mailed at your address of record

NAVs and notices of dividends for all existing share classes of all subfunds are available from the registered office, and through other financial and media outlets as determined by the board. NAVs are also available at fundsquare.com.

Information on past performance appears in the KID for each sub-fund, by share class, and in the shareholder reports. Audited annual reports are issued within four months of the end of the financial year. Unaudited semi-annual reports are issued within two months of the end of the period they cover. Accounts for the SICAV are expressed in EUR and sub-fund accounts are expressed in the base currency of each sub-fund.

COPIES OF DOCUMENTS

You can access various documents about the SICAV online at amundi.com at a local agent (if one exists in your country) or at the registered office, including:

- KIDs
- shareholder reports (latest annual report and semi-annual report)
- notices to shareholders
- the prospectus
- the SICAV's policies on best execution, complaint handling, managing conflicts of interest, and the voting rights associated with portfolio securities
- the Management Company's remuneration policy
- each master fund's prospectus, articles of incorporation or management regulations, annual and semi-annual financial reports, Key Information Documents and the agreement entered into between the SICAV and the master fund.

In respect of the MMF Sub-Funds, you can access the following documents (updated on a weekly basis):

- the maturity breakdown of the portfolio of each MMF Sub-Fund;
- the credit profile of each MMF Sub-Fund;
- details of the ten (10 largest holding in each MMF Sub-Fund, including the name, country, maturity and asset type, and the counterparty in case of repurchase and reverse repurchase agreements;
- the total value of the assets of each MMF Sub-Fund; and
- the net yield of each MMF Sub-Fund.

Also at the registered office, you can read or get copies of all of the above documents as well as other relevant documents, such as the articles of incorporation, and certain key agreements between the SICAV and the Management Company, investment managers and service providers.

Liquidation or Merger

LIQUIDATION

The board may decide to liquidate any sub-fund or share class if any of the following is true:

- the value of all assets of the sub-fund or share class falls below what the board views as the minimum for efficient operation
- the liquidation is justified by a significant change in economic or political situation affecting the investments of the sub-fund or share class
- the liquidation is part of a project of rationalisation (such as an overall adjustment of sub-fund offerings)

If none of these is true, then any liquidation of a sub-fund or share class requires the approval of the shareholders of the sub-fund or share class. Approval may be given by a simple majority of the shares present or represented at a validly held meeting (no quorum required).

Generally, shareholders of the relevant sub-fund or share class may continue to redeem or switch their shares, free of any redemption and switching fee up to the liquidation date. The prices at which these redemptions and switches are executed will reflect any costs relating to the liquidation. The board can suspend or refuse redemptions and switches if it believes it is in the best interests of shareholders.

Only the liquidation of the last remaining sub-fund will result in the liquidation of the SICAV. In such a case, once liquidation is decided upon, the SICAV and all sub-funds must cease issuing new shares except for the purpose of liquidation.

The SICAV may itself be dissolved at any time by a resolution of shareholders (for quorum and voting requirements, see the articles of incorporation). In addition, if it is determined that the SICAV's capital has fallen below two-thirds of minimum required capital, shareholders must be given the opportunity to vote on dissolution at a general meeting held within 40 days of the determination.

Dissolution will occur if approved by a majority of the shares present and represented at the meeting, or by 25% of the shares present and represented if the SICAV's capital is below 25% of the minimum (no quorum required).

Should the SICAV need to liquidate, one or more liquidators appointed by the shareholders meeting will liquidate the SICAV's assets in the best interest of shareholders and will distribute the net proceeds (after deduction of any costs relating to the liquidation) to shareholders in proportion to their holdings.

Amounts from any liquidations that are not claimed promptly by shareholders will be deposited in escrow with the Caisse de Consignation. Amounts still unclaimed after 30 years will be forfeited according to Luxembourg law.

MERGERS

Within the limits of the 2010 Law, any sub-fund may merge with any other sub-fund, wherever domiciled (whether the other sub-fund is within the SICAV or in a different UCITS). The board is authorised to approve any such mergers. If the merger involves a different UCITS, the board may also choose the effective date of the merger.

The SICAV may also merge with another UCITS as permitted by the 2010 law. The board is authorised to approve mergers of other UCITS into the SICAV and to set effective dates for such mergers. However, a merger of the SICAV into another UCITS must be approved by a majority of the shares present or represented at a shareholder meeting.

Shareholders whose investments are involved in any merger will receive at least one month's advance notice of the merger, during which they will be able to redeem or switch their shares free of any redemption and switching charges.

THE MANAGEMENT COMPANY

Operations and Business Structure

Management Company name

Amundi Luxembourg S.A.

Registered office and operations center

5, allée Scheffer 2520 Luxembourg Grand-Duchy of Luxembourg Tel +352 26 86 80 80

Legal form of company Société Anonyme

Incorporated 20 December 1996

Articles of incorporation First effective on 20 December 1996 and published in the Mémorial on 28 January 1997. Last modified on 1 January 2018 and published in the RESA on 8 January 2018.

Regulatory authority

Commission de Surveillance du Secteur Financier 283, route d'Arlon 1150 Luxembourg, Luxembourg

Registration number B 57.255

Capital EUR 17,785,525

Other FCPs managed Amundi SIF, Amundi S.F., Amundi Unicredit Premium Portfolio (formerly named MyNEXT), Amundi Total Return, Camca Lux Finance and Innovative Investment Funds Solutions, Amundi Asia Funds, Europe Sectortrend.

RESPONSIBILITIES

The Management Company is responsible for investment management, administrative services, marketing services and distribution services. The Management Company also serves as domiciliary agent, in which capacity it is responsible for the administrative work required by law and the articles of incorporation, and for keeping the books and records of the sub-funds and the SICAV. The Management Company is subject to Chapter 15 of the 2010 Law.

The Management Company has the option of delegating to third parties some or all of its responsibilities. For example, so long as it retains control and supervision, the Management Company can appoint one or more investment managers to handle the day-to-day management of subfund assets, or one or more advisors to provide investment information, recommendations and research concerning prospective and existing investments. The Management Company can also appoint various service providers, including those listed below, and can appoint distributors to market and distribute sub-fund shares in any jurisdiction where the shares are approved for sale.

FEES

The Management Company is entitled to receive a Management Company fee as indicated for each sub-fund in "Sub-Fund Descriptions". This fee is calculated based on each sub-fund's daily net assets and is paid in arrears within a frequency defined by the Management Company. The Management Company pays any investment managers, service providers and distributors out of the Management Company fee. The Management Company may decide to waive some or all of its fee in order to reduce the impact on performance. These waivers may be applied to any sub-fund or share class, for any amount of time and to any extent, as determined by the Management Company.

AGREEMENTS WITH MANAGERS AND OTHER SERVICE PROVIDERS

The investment managers, sub Investment-managers, and all other service providers have agreements with the Management Company to serve for an indefinite period. An investment manager in material breach of its contract can be terminated immediately. Otherwise, investment managers and other service providers can resign or be replaced upon 90 days' notice.

REMUNERATION POLICY

The Management Company has designed and implemented a remuneration policy that is consistent with, and promotes, sound and effective risk management by having a business model that by its nature does not encourage excessive risk taking, such risk taking being inconsistent with the risk profile of the sub-funds. The Management Company has identified those of its staff members whose professional activity has a material impact on the risk profiles of the sub-funds, and will ensure that these staff members comply with the remuneration policy. The remuneration policy integrates governance, a pay structure that is balanced between fixed and variable components, and risk and long-term performance alignment rules. These alignment rules are designed to be consistent with the interests of the Management Company, the SICAV and the shareholders, with respect to such considerations as business strategy, objectives, values and interests, and include measures to avoid conflicts of interest. The Management Company ensures that the calculation of any performance-based remuneration is based on the applicable multi-year performance figures of the SICAV and that the actual payment of such remuneration is spread over the same period. The details of the current remuneration policy of the Management Company, such as a description of how remuneration and benefits are calculated and the identity of the persons responsible for awarding the remuneration and benefits, are available on the "Regulatory information" page of amundi.com, or you can request a free paper copy from the registered office of the Management Company.

Board of Directors

Directors of the Management Company employed by Amundi

Mr. Pierre Jond

Chief Executive Officer and Managing Director Amundi Luxembourg S.A.

Mr. David Joseph Harte

Chief Executive Officer Amundi Ireland Limited

Mr. Enrico Turchi

Deputy Chief Executive Officer and Managing Director Amundi Luxembourg S.A.

Mrs. Celine Boyer-Chammard

Head of Sustainable Transformation and Organisation

Amundi Asset Management

Directors of the Management Company not employed by Amundi

Mr. Claude Kremer

Partner of Arendt & Medernach

Mr. Pascal Biville

Independent Director

Mr. François Marion

Independent Director

Conducting Officers

Mr. Pierre Jond

Chief Executive Officer and Managing Director Amundi Luxembourg S.A.

Mr. Enrico Turchi

Deputy Chief Executive Officer and Managing Director Amundi Luxembourg S.A.

Mr. Pierre Bosio

Chief Operating Officer Amundi Luxembourg S.A.

Mr. Charles Giraldez

Deputy Chief Executive Officer Amundi Luxembourg S.A.

Mr. Benjamin Launay

Real Estate Portfolio Manager Amundi Luxembourg S.A.

Ms. Loredana Carletti

Head of Amundi Real Assets (ARA) Luxembourg Amundi Luxembourg S.A.

Investment Managers and Sub-Managers

INVESTMENT MANAGERS

Amundi Asset Management

91-93, boulevard Pasteur 75015 Paris, France

Amundi Austria GmbH

Schwarzenbergplatz 3 1010 Vienna, Austria

Amundi Deutschland GmbH

Amulfstraße 124 - 126 D-80636 Munich, Germany

Amundi Hong Kong Ltd

Suites 04-06, 32nd Floor, Two Taikoo Place, Taikoo Place 979 King's Road, Quarry Bay, Hong Kong

Amundi Ireland Limited

1,George's Quay Plaza George's Quay Dublin 2, Ireland

Amundi Japan

Shiodome Sumitomo Building 14F 1-9-2, Higashi Shimbashi, Minato-Ku Tokyo 105-0021, Japan

Amundi SGR S.p.A.

Via Cemaia, 8-10 – 20121 Milan, Italy

Amundi Asset Management US, Inc

60, State Street

Boston, MA 02109-1820, United States of America USA.

Amundi (UK) Ltd

77 Coleman Street

London, EC2R 5BJ, United Kingdom

Amundi Singapore Limited

80 Raffles Place #23-01, UOB Plaza 1, Singapore 048624, Singapore

Montpensier Finance

58, avenune Marceau 75008. Paris. France

Polen Capital Management LLC

1825 NW Corporate Blvd.

Suite 300

Boca Raton, Florida - 33431, United States of America

Resona Asset Management Co. Ltd

Fukagawa Gatharia W2 Bldg 5-65, Kiba 1-Chome, Koto-Ku Tokyo 135-8581, Japan

The investment manager is responsible for day-to-day management of the sub-funds

Upon request of the board, the investment manager may provide advice and assistance to the board in setting investment policy and in determining related matters for the SICAV or for any sub-fund.

The investment manager has the option of delegating to investment subinvestment managers, at its own expense and responsibility and with the approval of the board, the Management Company and the CSSF, any or all of its investment management and advisory duties.

For example, so long as it retains control and supervision, the Management Company can appoint one or more sub-investment managers to handle the day-to-day management of sub-fund assets, or one or more advisors to provide investment information, recommendations and research concerning prospective and existing investments

SUB-INVESTMENT MANAGERS

Amundi Asset Management (address above)

Amundi Asset Management US, Inc (address above)

Amundi Deutschland GmbH (address above)

Amundi SGR S.p.A. (address above)

Amundi (UK) Ltd (address above)

Amundi Japan (address above)

INVESTMENT ADVISORS

ABC-CA Fund Management Co., Ltd.

50th Floor, ABC Building, No 9 YinCheng Road Pudong New Area, Shanghai 200120, China

SBI Funds Management Ltd.

9th Floor, Crescenzo, C-38 & 39, G Block Bandra-Kurla Complex Bandra (East), Mumbai 400051, India

Investment advisors provide investment recommendations to the investment managers or sub-managers of sub-funds.

Service Providers Engaged by the Management Company

ADMINISTRATIVE AGENT

Société Générale Luxembourg

11, Avenue Emile Reuter

1616 Luxembourg, Grand-Duchy of Luxembourg

The administrative agent is responsible for certain administrative and clerical services delegated to it, including calculating NAVs and assisting with the preparation and filing of financial reports.

REGISTRAR, TRANSFER AGENT AND PAYING AGENT

CACEIS Bank, Luxembourg Branch.

5, allée Scheffer

2520 Luxembourg

Grand-Duchy of Luxembourg

The registrar and transfer agent is responsible for maintaining the SICAV's register of shareholders and for processing requests to issue, buy, sell, redeem, switch or transfer sub-fund shares.

GUARANTOR

Amundi S.A.

91-93, boulevard Pasteur 75015 Paris, France

The guarantor provides the protection feature for those sub-funds that have such a feature.

TERMS WITH SPECIFIC MEANINGS

The terms in this box have the following meanings within this prospectus: Words and expressions that are defined in the 2010 Law or, if applicable, the MMF Regulation, but not herein shall have the meaning ascribed to them in the 2010 Law or, if applicable, the MMF Regulation.

2010 Law The Luxembourg law of December 17, 2010 on Undertakings for Collective Investment, as amended.

articles of incorporation
The Articles of Incorporation of the SICAV, as amended.

ABCPs Asset-backed commercial papers.

base currency The currency in which a sub-fund does the accounting for its portfolio and maintains its primary NAV.

board The Board of Directors of the SICAV.

business day Any day that is a full bank business day in Luxembourg or in such other country as may be speficied in relation to a particular Sub-Fund.

disclosure regulation or SFDR means Regulation (EU) 2019/2088 of the European Parliament and of the Council of 27 November 2019 on sustainability related disclosures in the financial services sector, as may be amended, supplemented, consolidated, substituted in any form or otherwise modified from time to time.

distressed securities securities issued by a company, sovereign state or entity that are either in default or in high risk of default.

Data Protection law. The Luxembourg law of 1 August 2018 on the organisation of the National Data Protection Commission and the general data protection framework and the Regulation (EU) 2016/679 of 27 April 2016 on the protection of natural persons with regard to the processing of personal data and on the free movement of such data, as amended from time to time.

emerging market All countries other than developed countires.

developed countries Australia, Austria, Belgium, Canada, Denmark, Finland, France, Germany, Greece, Hong Kong, Iceland, Ireland, Italy, Japan, Luxembourg, Monaco, Netherlands, New Zealand, Norway, Portugal, San Marino, Singapore, Spain, Sweden, Switzerland, United Kingdom, United States of America, Vatican City.

environmentally sustainable economic activities means an investment in one or several economic activities that qualify as environmentally sustainable under the Taxonomy Regulation. For the purpose of establishing the degree to which an investment is environmentally sustainable, an economic activity shall qualify as environmentally sustainable where that economic activity contributes substantially to one or more of the environmental objectives set out in the TR, does not significantly harm and of the environmental objectives set out in the TR, is carried out in compliance with the minimum safeguards laid down in the TR and complies with the technical screening criteria that have been established by the European Commission in accordance with the TR.

equity-linked instrument A security or instrument that replicates or is based on an equity, including a share warrant, a subscription right, an acquisition or purchase right, an embedded derivative based on equities or equity indexes and whose economic effect leads to be exclusively exposed to equities, a depository receipt such as an ADR and GDR, or a P-Note. Sub-funds that intend to use P-Notes will specifically indicate so in their investment policy.

ESG means environmental, social and governance matters.

ESG rated means a security which is ESG rated or covered for ESG evaluation purposes by Amundi Asset Management or by a regulated third party recognised for the provision professional ESG rating and evaluation.

Europe Denmark, France, Netherlands, United Kingdom and their respective dependencies; Albania, Andorra, Austria, Belarus, Belgium, Bosnia and Herzegovina, Bulgaria, Croatia, Cyprus, Czech Republic, Estonia, Finland, Germany, Greece, Hungary, Iceland, Ireland, Italy, Latvia, Liechtenstein, Lithuania, Luxembourg, Macedonia, Malta, Moldavia, Monaco, Montenegro, Norway, Poland, Portugal, Romania, Russia, San Marino, Serbia, Slovakia, Slovenia, Spain, Sweden, Switzerland, Turkey, Ukraine, Vatican City; European Union, Russian Federation (CIS).

institutional investors Investors who qualify as institutional investors under article 175 of the 2010 Law or under the guidelines or recommendations of the CSSF.

Insurance-linked security ("ILS") a type of debt security whose return of principal and payment of interest is dependent on the non-occurrence of a prespecified insurance loss event, such a natural, man-made or other catastrophes (including, but not limited to, hurricane, earthquake, floods, fires or pandemic).

Internal Credit Quality Assessment Procedure. The prudent internal credit quality assessment procedure established, implemented and consistently applied by the Management Company, for the purpose of determining the credit quality of money market instruments, securitisatrions and BCPs, taking into account the issuer of the instrument and the characteristic of the instrument itself.

Investment grade Rated at least BBB- by S&P, Baa3 by Moody's and/or BBB- (by Fitch).

KID Key Information Document.

Latin America Argentina, Bolivia, Brazil, Chile, Colombia, Costa Rica, Cuba, Dominican Republic, El Salvador, Ecuador, Guatemala, Haiti, Honduras, Mexico, Nicaragua, Panama, Paraguay, Peru, Uruguay, Venezuela.

Mark-to-market valuation: valuation based on the last available price on the principal market on which such securities are traded, as furnished by a pricing service approved by the Board.

Mark-to-model valuation: valuation benchmarked, extrapolated or otherwise calculated from one or more market inputs.

member state A member state of the EU or of the European Economic Area

MENA (Middle East and North Africa) Bahrain, Egypt, Jordan, Kuwait, Lebanon, Morocco, Oman, Qatar, Saudi Arabia, Tunisia and the United Arab Emirates

MMF A UCITS/UCI qualifying and authorized as a money market fund in accordance the MMF Regulation (as defined below).

MMF Regulation. The Regulation (EU) 2017/1131 of the European Parliament and of the Council of 14 June 2017 on money market funds and Commission Delegated Regulation (EU) 2018/990 of 10 April 2018 amending and supplementing Regulation (EU) 2017/1131 of the European Parliament and of the Council with regard to simple, transparent and standardised (STS) securitisations and asset-backed commercial papers (ABCPs), requirements for assets received as part of reverse repurchase agreements and credit quality assessment methodologies

MMF Sub-Fund. A sub-fund within the SICAV qualifying and authorized as a money market fund in accordance with MMF Regulation.

NAV Net asset value; the value of one share.

prospectus This document, as amended from time to time.

RTS are a consolidated set of technical standards defined by European Parliament and the Council, which provide additional detail on the content, methodology and presentation of certain existing disclosure requirements under the Disclosure Regulation and the Taxonomy Regulation.

SICAV Amundi Funds, a Luxembourg-domiciled SICAV.

shareholder reports The annual and semi-annual reports of the SICAV.

Special purpose acquisition company ("SPAC") is an equity financial vehicle that is formed strictly to raise capital through an initial public offering (IPO) for the purpose of acquiring or merging with an existing company. At the time of their IPOs, SPACs have no existing business operations or even stated targets for acquisition. SPACs have two years to complete an acquisition or they must return their funds to investors. A SPAC's value is particularly dependent on the ability of its management to identify a merger target and complete an acquisition. SPACs may also involve the risk that its management overpays for the business it acquires. Some SPACs may pursue acquisitions only within certain industries or regions, which may increase the volatility of their prices. In addition, these securities, which may be traded in the over-the-counter market, may be considered less liquid or subject to resale restrictions.

sustainability factors for the purposes of art. 2.(24) of the SFDR mean environmental, social and employee matters, respect for human rights, anti-corruption and anti-bribery.

sustainable investment for the purposes of art. 2.(17) of the SFDR mean (1) An investment in an economic activity that contributes to an environmental objective, as measured by key resource efficiency indicators on (i) the use of energy, (ii) renewable energy, (iii) raw materials, (iv) water and land, (v) on the production of waste, (vi) greenhouse gas emissions, or (vii) its impact on biodiversity and the circular economy, or (2) an investment in an economic activity that contributes to a social objective (in particular an investment that contributes to tackling inequality or that fosters social cohesion, social integration and labour relations), or (3) an investment in human capital or economically or socially disadvantaged communities, provided that such investments do not significantly harm any of those objectives and that the investee companies follow good governance practices, in particular with respect to sound management structures, employee relations, remuneration of staff and tax compliance. Information on Amundi's methodology to assess if an investment qualify as a Sustainable Investment can be found in the Amundi ESG Regulatory Statement available at www.amundi.lu

sustainability risks for the purposes of art. 2.(22) of the SFDR means an environmental, social or governance event or condition that, if it occurs, could cause an actual or a potential material negative impact on the value of an investment

Taxonomy Regulation or TR means regulation 2020/852 of the European Parliament and of the Council of 27th November 2019 on the establishment of a framework to facilitate sustainable investment and amending Regulation (EU) 2019/2088 'disclosure regulation' or 'SFDR".

US person Any of the following:

- a US resident, a trust of which a US resident is a trustee, or an estate of which a US resident is an executor or administrator
- a partnership or corporation organized under US federal or state law
- an agency or branch of a foreign entity located in the US
- a non-discretionary or similar account (other than an estate or trust account) that is held by a dealer or other fiduciary who is one of the above, or for the benefit or account of one of the above
- a partnership or corporation organised or incorporated by one of the above under non-US laws primarily for investing in securities that are not registered under the 1933 Act, unless organised and owned by accredited investors who are not natural persons, estates or trusts

US tax resident Any of the following:

- a US citizen or resident, or the estate of such a person
- a partnership or corporation organized in the US or under US federal or state law
- a trust that is substantially controlled by any of the above and is substantially within the jurisdiction of a US court

WAL Weighted average life, which reflects the term left to run until the initial principal repayments on the security (without taking into account interest payments and reductions in the principle value). It is based on the total net assets of a Sub-Fund.

WAM Weighted average maturity which is defined as the asset-weighted average number of days to the next floating-rate reset date (rather than the final maturity), or the maturity date for fixed-rate instruments and floating-rate instruments that have passed their last reset date. It is based on the total net assets of a Sub-Fund.

we, us The SICAV, acting through the board or through any service providers described in this prospectus except for the auditor and any distributors.

you Any past, current or prospective shareholder, or an agent for the same.

ANNEX 1 - ESG RELATED DISCLOSURES

| Equity Sub-Funds | | Russian Equity | 654 | US Short Term Bond | 980 |
|--|-----|---------------------------------------|------------|------------------------------------|---------|
| Global / Regional / Country | | SBI FM India Equity | 663 | Emering Markets Bonds | |
| Climate Transition Global Equity | 295 | Smart Beta | | Asia Income ESG Bond | 989 |
| Euroland Equity | 305 | Euroland Equity Dynamic Multi Factors | 672 | Emerging Markets Blended Bond | 999 |
| European Equity ESG Improvers | 314 | Euroland Equity Risk Parity | 681 | Emerging Markets Bond | 1009 |
| Euroland Equity Small Cap | 323 | European Equity Conservative | 690 | Emerging Markets Corporate Bond | 1018 |
| European Equity | 333 | European Equity Dynamic Multi Factors | 700 | Emerging Markets Green Bond | 1027 |
| European Equity Green Technology | 342 | European Equity Risk Parity | 710 | Emerging Markets | |
| European Equity Value | 351 | Global Equity Conservative | 720 | Corporate High Yield Bond | 1036 |
| European Equity Income ESG | 361 | Global Equity Dynamic Multi Factors | 729 | Emerging Markets Hard Currency Bor | nd 1045 |
| European Equity Small Cap | 371 | 5 10 1 5 1 | | Emerging Markets | |
| Equity Japan Target | 381 | Bond Sub-Funds | | Local Currency Bond | 1054 |
| . , | 391 | Convertible Bonds | | Emerging Markets Short Term Bond | 1063 |
| Global Ecology ESG | 400 | European Convertible Bond | 739 | | |
| Global Equity ESG Improvers | | • | 739 749 | Multi-Asset Sub-Funds | |
| Net Zero Ambition Global Equity | 410 | Montpensier Global Convertible Bond | 749 | Asia Multi Assat Tarret Income | 1070 |
| Global Equity Income ESG | 419 | Euro Bonds | | Asia Multi-Asset Target Income | 1072 |
| Japan Equity Engagement | 429 | Euro Aggregate Bond | 759 | Euro Multi-Asset Target Income | 1081 |
| Montpensier | 400 | Euro Corporate ESG Bond | 769 | Global Multi-Asset | 1090 |
| Great European Models SRI | 439 | Euro Corporate Short Term | | Global Multi-Asset Conservative | 1100 |
| Montpensier M Climate Solutions | 447 | Impact Green Bond | 779 | Global Multi-Asset Target Income | 1110 |
| Global Equity | 456 | Strategic Bond | 787 | Net Zero Ambition Multi-Asset | 1119 |
| US Equity Dividend Growth | 466 | · · | | Multi-Asset Real Return | 1129 |
| US Equity ESG Improvers | 476 | Subordinated / High Yield Bonds | | Multi-Asset Sustainable Future | 1138 |
| US Equity Fundamental Growth | 486 | Euro High Yield Bond | 796 | Pioneer Flexible Opportunities | 1148 |
| US Equity Research | 496 | Euro High Yield Short Term Bond | 806 | Income Opportunities | 1158 |
| US Equity Research Value | 506 | Global Subordinated Bond | 815 | Real Assets Target Income | 1167 |
| Polen Capital Global Growth | 516 | Pioneer Global High Yield Bond | 824 | Target Coupon | 1176 |
| Net Zero Ambition- | | Global High Yield ESG Improvers Bond | | Absolute Return Sub-Funds | |
| Top European Players | 525 | US High Yield Bond | 843 | Absolute Neturn Sub-Funds | |
| US Pioneer Fund | 534 | European Subordinated Bond ESG | 852 | Absolute Return Credit | 1185 |
| Asia / Emerging Markets | | Global Bonds | | Absolute Return Multi-Strategy | 1195 |
| ABC-CA China New Energy | 543 | Global Aggregate Bond | 861 | Absolute·Return· | |
| Asia Equity Focus | 552 | Global Corporate Bond | 870 | Global Opportunities Bond | 1204 |
| China A·Shares | 561 | Global Corporate ESG Improvers Bond | | Quantitative Global | |
| China Equity | 571 | Net Zero Ambition | 0/0 | Absolute · Return · Bond | 1214 |
| Emerging Europe Middle East and At | | Global Corporate Bond | 888 | Multi-Strategy Growth | 1223 |
| Emerging Markets Equity Focus | 589 | Global High Yield Bond | 898 | 0, | 0 |
| Emerging Markets Emerging Markets | 303 | Global Short Term Bond | 908 | Protected Sub-Funds | |
| Equity Focus Ex China | 598 | Impact Green Bonds | 918 | D 1 100 | 4000 |
| Emerging Markets | 390 | Optimal Yield | 925 | Protect 90 | 1232 |
| Equity ESG Improvers | 607 | Optimal Yield Short Term | 934 | Cash Sub-Funds | |
| . , . | 616 | Strategic Income | 943 | Guoir Gub i ariuo | |
| Emerging World Equity | | Strategic income | 943 | Cash EUR | 1241 |
| Latin America Equity Net Zero Ambition | 625 | U.S. Bonds | | Cash USD | 1250 |
| | 634 | Net Zero Ambition US Corporate Bond | 952 | | |
| Emerging Markets Equity New Silk Road | 644 | US Bond | 962 | | |
| INEM SIIK KOAU | 044 | US Corporate Bond | 971 | | |